

Cucumber Report

01-Oct-2024, 12:41:25 pm

Start : Oct 01, 12:40:58.561 pm

End : Oct 01, 12:41:24.535 pm

Duration : 25.974 s

Features

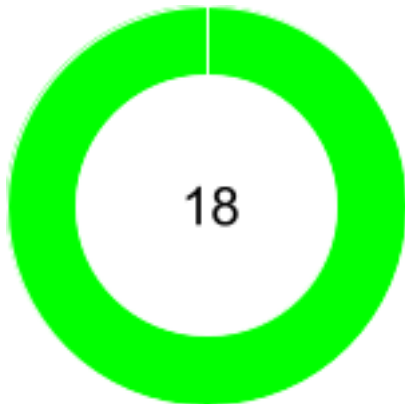
Scenarios

Steps

PASSED - 1
FAILED - 0
SKIPPED - 0

PASSED - 2
FAILED - 0
SKIPPED - 0

PASSED - 18
FAILED - 0
SKIPPED - 0



Feature		Scenario				Step			
Name	Duration	T	P	F	S	T	P	F	S
<u>DASHBOARD</u>	25.974 s	2	2	0	0	18	18	0	0

TAG	Scenario				Feature			
Name	T	P	F	S	T	P	F	S
@Test	2	2	0	0	1	1	0	0
@TC_23	1	1	0	0	1	1	0	0
@TC_24	1	1	0	0	1	1	0	0


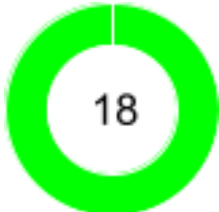


#	Feature Name	T	P	F	S	Duration
1	<u>DASHBOARD</u>	2	2	0	0	25.974 s

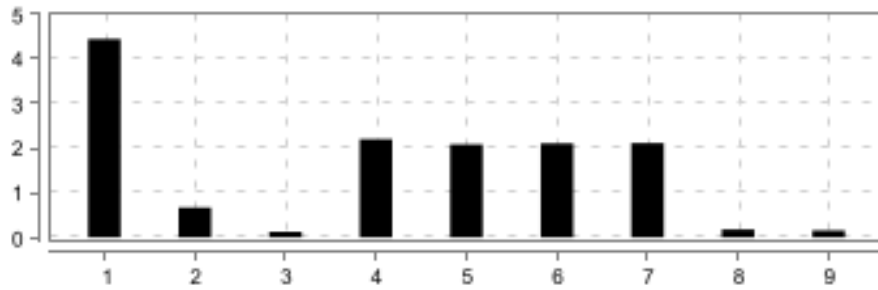



#	Feature Name	Scenario Name	T	P	F	S	Duration
1	<u>DASHBOARD</u>	<u>Dashboard:Investor</u>	9	9	0	0	14.126 s
2		<u>Dashboard:Investor</u>	9	9	0	0	11.801 s

DASHBOARD

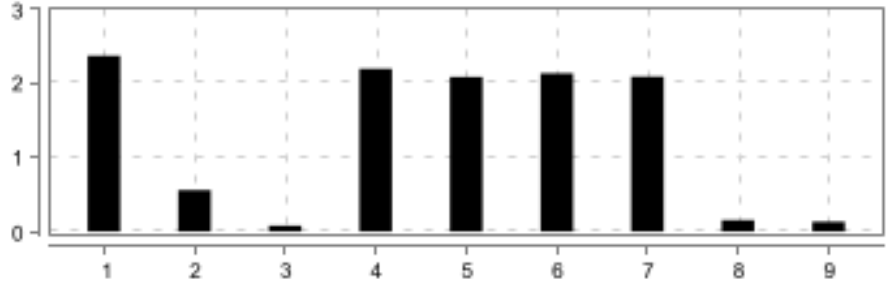

PASSED	DURATION - 25.974 s	Scenarios Total - 2 Pass - 2 Fail - 0 Skip - 0		Steps Total - 18 Pass - 18 Fail - 0 Skip - 0	
/ 12:40:58.561 pm // 12:41:24.535 pm /					

Dashboard:Investor

<div>PASSED</div> <div>DURATION - 14.126 s</div>		<div></div> <table><thead><tr><th>Step</th><th>Duration (s)</th></tr></thead><tbody><tr><td>1</td><td>4.5</td></tr><tr><td>2</td><td>0.7</td></tr><tr><td>3</td><td>0.1</td></tr><tr><td>4</td><td>2.2</td></tr><tr><td>5</td><td>2.1</td></tr><tr><td>6</td><td>2.1</td></tr><tr><td>7</td><td>2.1</td></tr><tr><td>8</td><td>0.2</td></tr><tr><td>9</td><td>0.2</td></tr></tbody></table>	Step	Duration (s)	1	4.5	2	0.7	3	0.1	4	2.2	5	2.1	6	2.1	7	2.1	8	0.2	9	0.2	<div>Steps</div> <div>Total - 9</div> <div>Pass - 9</div> <div>Fail - 0</div> <div>Skip - 0</div>	<div></div>
Step	Duration (s)																							
1	4.5																							
2	0.7																							
3	0.1																							
4	2.2																							
5	2.1																							
6	2.1																							
7	2.1																							
8	0.2																							
9	0.2																							
<div>/ 12:40:58.570 pm // 12:41:12.696 pm /</div>																								
<div>DASHBOARD</div>																								
<div>@Test @TC_23</div>																								

#	Step / Hook Details	Status	Duration
1	Given To Check Dashboard User is navigating to CGI URL is "http://192.168.1.36/CGI/auth"	PASSED	4.443 s
2	When To Check Dashboard User Enter username and password are "thirumaran0828@outlook.com" and "Thirumaran@55"	PASSED	0.671 s
3	And click the Signin button To Check Dashboard	PASSED	0.123 s
4	Then Click the Dashboard button	PASSED	2.202 s
5	And Click Investor button in dashboard	PASSED	2.080 s
6	Then Select valid investor name "Test Investor" in Investor	PASSED	2.103 s
7	And Click search button in Investor	PASSED	2.113 s
8	Then Click show all button in the documents field	PASSED	0.179 s
9	Then Close the Dashboard Page	PASSED	0.154 s

Dashboard:Investor

PASSED	DURATION - 11.801 s		Steps Total - 9 Pass - 9 Fail - 0 Skip - 0	
/ 12:41:12.734 pm // 12:41:24.535 pm /				
DASHBOARD				
@Test @TC_24				

#	Step / Hook Details	Status	Duration
1	Given To Check Dashboard User is navigating to CGI URL is "http://192.168.1.36/CGI/auth"	PASSED	2.372 s
2	When To Check Dashboard User Enter username and password are "thirumaran0828@outlook.com" and "Thirumaran@55"	PASSED	0.559 s
3	And click the Signin button To Check Dashboard	PASSED	0.079 s
4	Then Click the Dashboard button	PASSED	2.193 s
5	And Click Investor button in dashboard	PASSED	2.084 s
6	Then Select valid investor name "Test Investor" in Investor	PASSED	2.132 s
7	And Click search button in Investor	PASSED	2.091 s
8	Then Click download button in the documents field	PASSED	0.152 s
9	Then Close the Dashboard Page	PASSED	0.132 s