

Cucumber Report

21-Jan-2025, 5:28:21 pm

Start : Jan 21, 5:27:04.864 pm

End : Jan 21, 5:28:20.460 pm

Duration : 1 m 15.596 s

Features

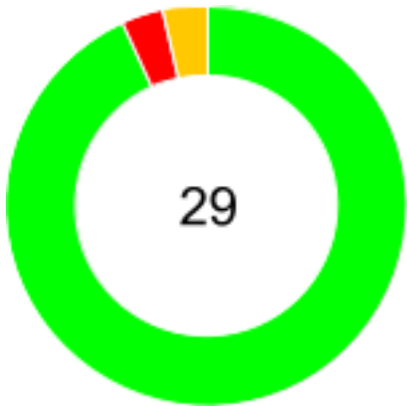
Scenarios

Steps

PASSED - 0
FAILED - 1
SKIPPED - 0

PASSED - 0
FAILED - 1
SKIPPED - 0

PASSED - 27
FAILED - 1
SKIPPED - 1



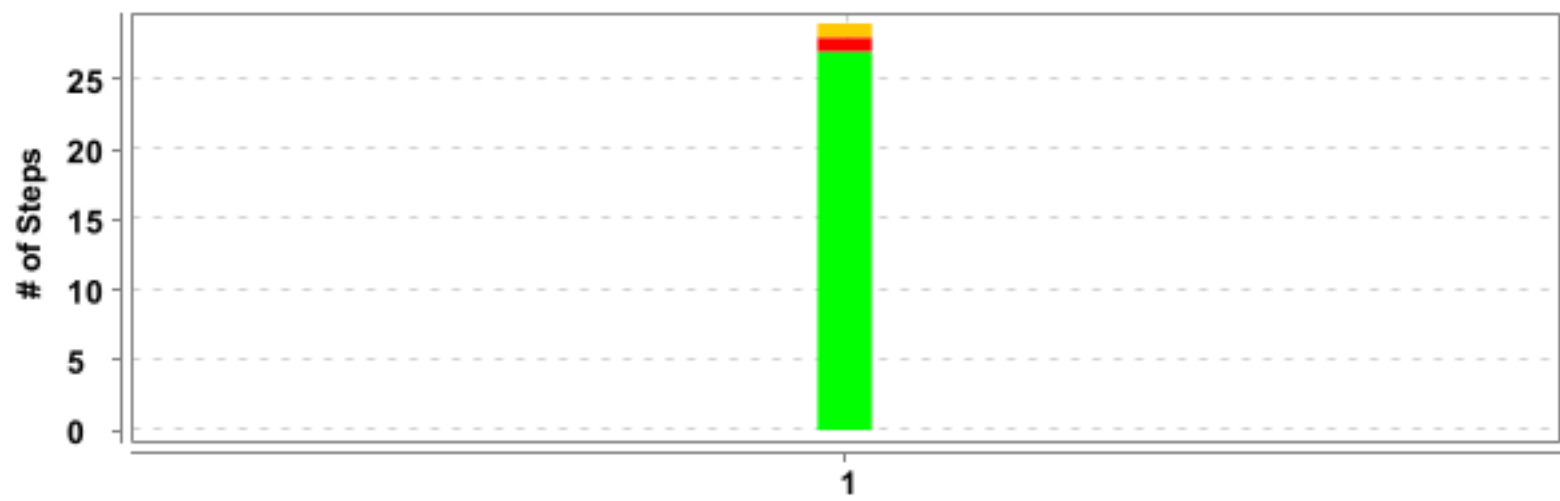
Feature		Scenario				Step			
Name	Duration	T	P	F	S	T	P	F	S
<u>TEST SETUP</u>	1 m 15.596 s	1	0	1	0	29	27	1	1

#	Feature Name	Scenario Name
1	<u>TEST SETUP</u>	<u>Basic Settings:Save Check</u>

<i>TAG</i>	<i>Scenario</i>				<i>Feature</i>			
<i>Name</i>	<i>T</i>	<i>P</i>	<i>F</i>	<i>S</i>	<i>T</i>	<i>P</i>	<i>F</i>	<i>S</i>
@Test	1	0	1	0	1	0	1	0
@TC_25	1	0	1	0	1	0	1	0





#	Feature Name	T	P	F	S	Duration
1	<u>TEST SETUP</u>	1	0	1	0	1 m 15.596 s

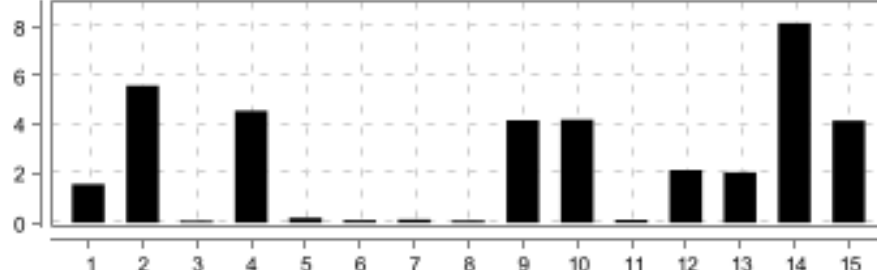



#	Feature Name	Scenario Name	T	P	F	S	Duration
1	<u>TEST SETUP</u>	<u>Basic Settings:Save Check</u>	29	27	1	1	1 m 15.590 s

TEST SETUP

FAILED	DURATION - 1 m 15.596 s	Scenarios		Steps	
/ 5:27:04.864 pm // 5:28:20.460 pm /		Total - 1		Total - 29	
		Pass - 0		Pass - 27	
		Fail - 1		Fail - 1	
		Skip - 0		Skip - 1	

Basic Settings:Save Check

FAILED	DURATION - 1 m 15.590 s		Steps Total - 29 Pass - 27 Fail - 1 Skip - 1	
/ 5:27:04.870 pm // 5:28:20.460 pm /				
TEST SETUP				
@Test @TC_25				

#	Step / Hook Details	Status	Duration
1	Given To Check Test Setup is navigating to OEP URL is "http://192.168.1.30/OEPADMIN/"	PASSED	1.575 s
2	When To Check Test Setup Enter username and password are "thirumaran@sankarasoftware.com" and "Thirumaran@8870"	PASSED	5.598 s
3	And click the Signin button To Check Test Setup	PASSED	0.078 s
4	Then Click Test Setup button	PASSED	4.566 s
5	Given Click new test button	PASSED	0.198 s
6	Then Click Main Test radio button	PASSED	0.107 s
7	And Enter valid test name	PASSED	0.135 s
8	Then Enter valid Proctoring Capacity count	PASSED	0.101 s
9	And Select valid subject name	PASSED	4.180 s
10	And Select valid level	PASSED	4.204 s
11	Then Enter valid description details	PASSED	0.126 s
12	And Click save button	PASSED	2.148 s
13	Then Check success message is displayed or not in Basic Settings tab	PASSED	2.055 s
14	And Click question manager tab	PASSED	8.140 s
15	And Enter valid overall question values	PASSED	4.169 s

#	Step / Hook Details	Status	Duration
16	Then Enter valid overall points values	PASSED	4.161 s
17	And Select valid topic	PASSED	4.202 s
18	Then Click add button	PASSED	0.071 s
19	And Enter valid value in questions tab in Question Manager	PASSED	6.180 s
20	Then Enter valid value in points tab in Question Manager	PASSED	4.206 s
21	And Enter valid in Time tab based on proper format in Question Manager	PASSED	4.171 s
22	Then Click save button in question manager	PASSED	0.096 s
23	And Check success message is displayed or not in Question Manager	PASSED	1.544 s
24	And Click time setup tab	PASSED	2.087 s
25	Then Enter invalid "January 17, 2025 3:30 PM" Test activation Date and Time in time setup tab	PASSED	2.853 s
26	And Enter invalid "January 17, 2025 3:30 PM" Last Registration Date and Time in time setup tab	PASSED	4.911 s
27	Then Click save button in time setup	PASSED	2.127 s
28	And Check error message is displayed or not in time setup tab org.junit.ComparisonFailure: Error message is not displayed expected:<[Please provide future last registr]ation date and time!> but was:<[Last registration date and time must be at least 24 hours prior to the test activ]ation date and time!> at org.junit.Assert.assertEquals(Assert.java:117) at stepDefinition.OEP_3_TestSetup.check_error_message_is_displayed_or_not_in_time_setup_tab(OEP_3_TestSetup.java:635) at ?.Check error message is displayed or not in time setup tab(file:///C:/Users/thirumaran/eclipse-workspace/NexTestify_Cucumber/src/test/resources/FeatureFiles/3_OEP_TestSetup.feature:329) * Not displayable characters are replaced by '?'. 	FAILED	1.562 s
29	Then Close Test Setup button	SKIPPED	0.001 s