



HealthStat

Elective Hip
Replacement Surgical
Inpatient Stays:
New York State

[Home](#)[LOS Comparison](#)[Cost Comparison](#)[Hospital Profile](#)

HealthStat

[Home](#)[LOS Comparison](#)[Cost Comparison](#)[Hospital Profile](#)

health_service_area

Hudson Valley

99

Total Surgeons

2.54

Average LOS Days

23

Total Hospitals

2563

Total Discharges

[Key influencers](#) [Top segments](#)

What influences Average LOS
Days to

Increase

?

When...

...the average of Average
LOS Days increases by

apr_severity_of_illness_desc...
is Extreme

8.96

apr_risk_of_mortality is
Extreme

6.09

apr_risk_of_mortality is Major

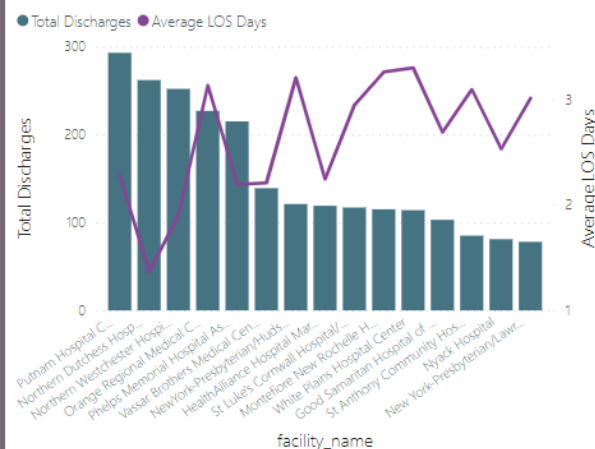
2.48

health_service_area is New
York City

1.68

Sort by: [Impact](#) [Count](#)


Average LOS Days and Total Discharges by top 15 Hospitals

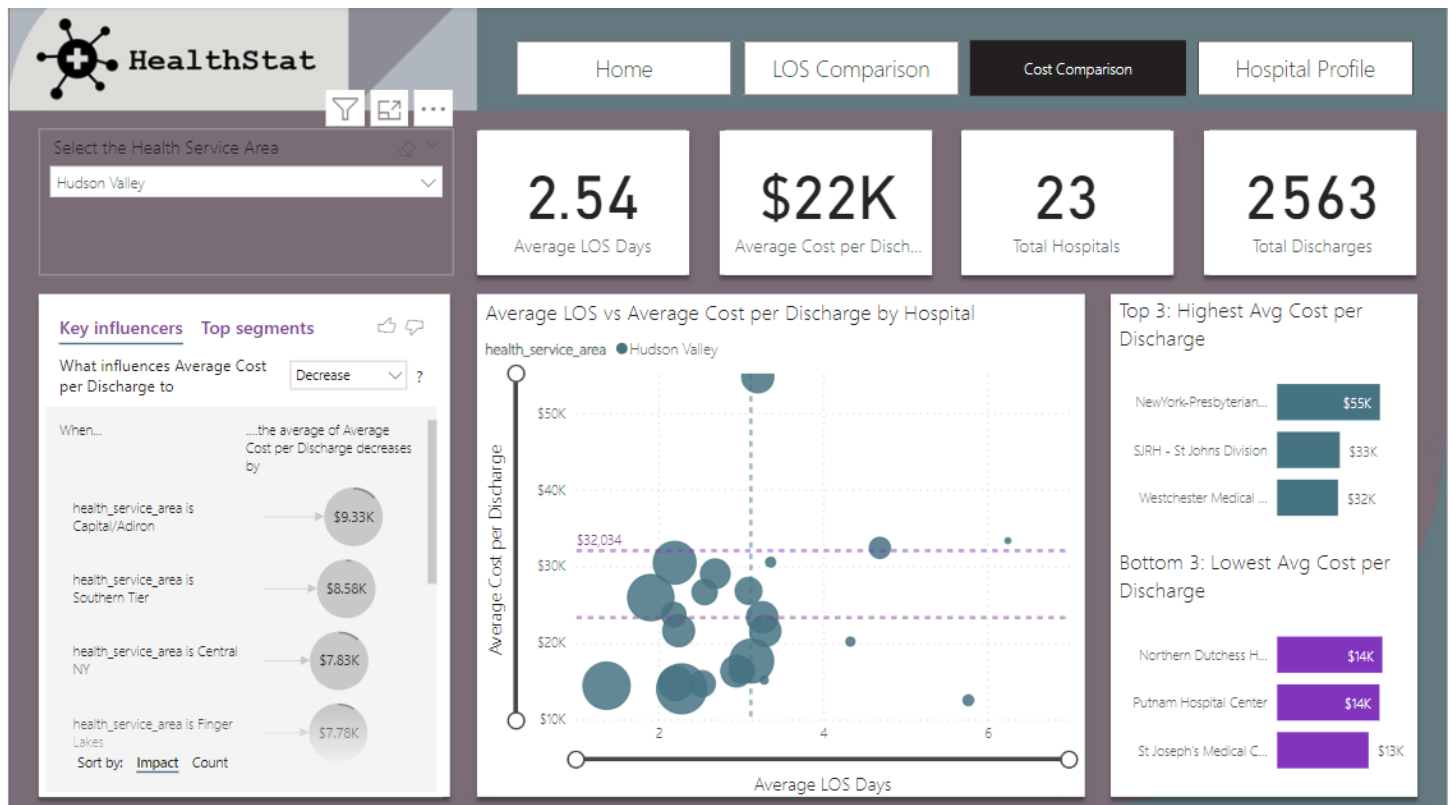


Top 3: Highest Avg LOS Days



Bottom 3: Lowest Avg LOS Days





Key influencers

Top segments

What influences Average Cost per Discharge to

Decrease

?

When...

...the average of Average Cost per Discharge decreases by

health_service_area is Capital/Adiron

\$9.33K

health_service_area is Southern Tier

\$8.58K

health_service_area is Central NY

\$7.83K

health_service_area is Finger Lakes

\$7.76K

Sort by:

Impact

Count

Average LOS vs Average Cost per Discharge by Hospital

health_service_area ● Hudson Valley

Top 3: Highest Avg Cost per Discharge

NewYork-Presbyterian...

\$55K

SJRH - St Johns Division

\$33K

Westchester Medical ...

\$32K

Bottom 3: Lowest Avg Cost per Discharge

Northern Dutchess H...

\$14K

Putnam Hospital Center

\$14K

St Joseph's Medical C...

\$13K

