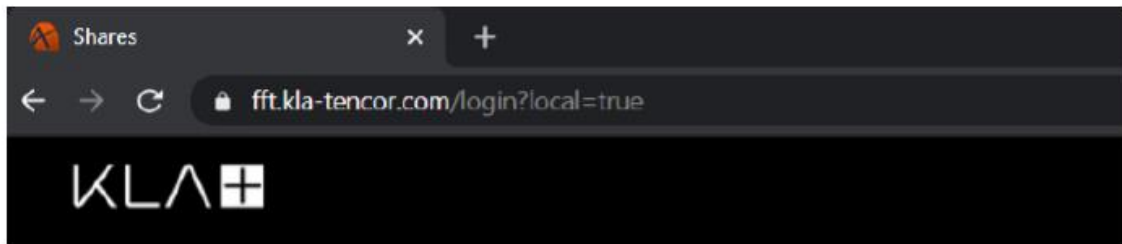


1. Login to <https://fft.kla-tencor.com/>



Welcome to KLA Fast File Transfer.

Please log in with your provided username and password

KLA employees: log on with your windows logon name (no domain name in front of it) and password.
(Note: the password reset link below is for external accounts only)

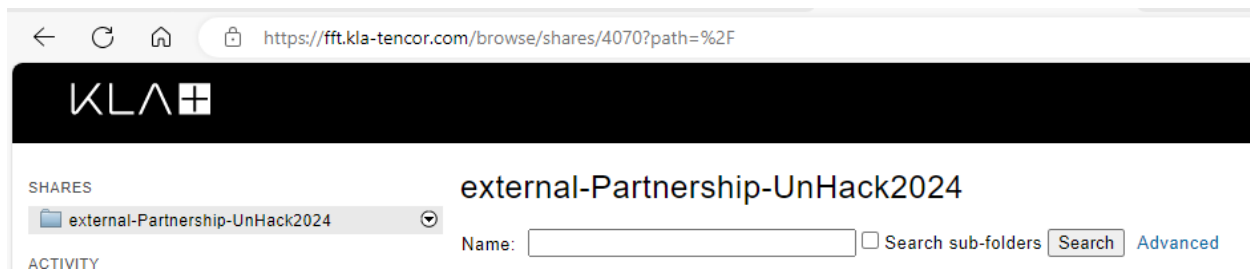
Log In

Username	<input type="text"/>
Password	<input type="password"/>
	<input type="button" value="Log In"/>
	Forgot your username or password?

2. Enter the username and password as noted below:

Username: unhack2024

Password: UnHack-2024



3. Select any one of the files listed Under external-Partnership-UnHack2024. It will pop up the below plugin installations

- a. Install Extensions (Browser based Plugin)
- b. Install Connect (Windows or Mac or Linux based)

Once installed, you will be able to download the files.




Required Steps

To enable Aspera uploads and downloads, you need to install or upgrade to IBM Aspera Connect 3.10.1.


New

Step 1



[Install Extension](#)

Step 2




[Install Connect](#)

Already installed? [Refresh](#) / [Troubleshoot](#)

For downloading the workshop problem statement and data sets, please go to the folder Workshop_Problem under external-Partnership-UnHack2024

← ↻ 🏠 🔒 https://fft.kla-tencor.com/browse/shares/4070?path=%2FWorkshop_Problem



SHARES

external-Partnership-UnHack2024

⌵




ACTIVITY

☰ My Activity

☰ All Activity

external-Partnership-UnHack2024 › [Workshop_Problem](#)

Name: ☐ Search sub-folders [Advanced](#)

<input type="checkbox"/>	Name
	Parent Directory
<input type="checkbox"/>	 Dataset-0.zip
<input type="checkbox"/>	 ProblemStatement.pdf
<input type="checkbox"/>	 Visualizer.zip

© Copyright IBM Corp. 2012, 2024 [Credits and notices](#)
(v1.10.0.184434)

Please select all the files and download.

Details of the files:

- Dataset-0.zip – Contains the sample data set with both input \ output. And Milestone1 input dataset.
- ProblemStatement.pdf – Has the details of the problem statement.
- Visualizer.zip – Contains the visualizer application for both input \ output

Note: The rest of the milestone data set and validator will be available in the Workshop_Problem folder on the day of workshop.