

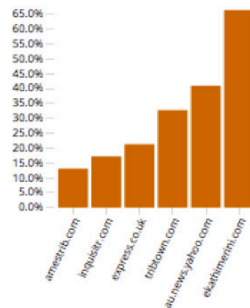
Set of Sources A

Solution Summary

Metric	Value
Coverage	100.0%
Avg. Delay Lower 95% limit	1921.65 mins
Avg. Delay Upper 95% limit	1985.72 mins
Polarity	-0.01
Subjectivity	0.03
Cov. Gain	1000.0
Delay Gain	0.74
Bias Gain	44.82
Sources Selected	6.0 Sources

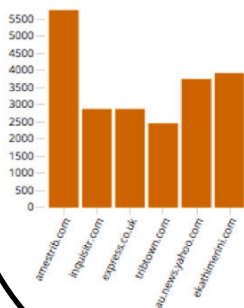
Coverage

percentage



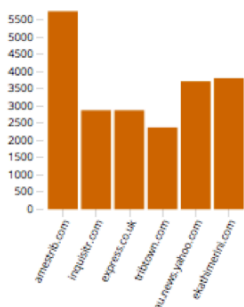
Avg. Delay Lower 95% limit

minutes

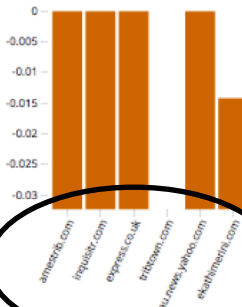


Avg. Delay Upper 95% limit

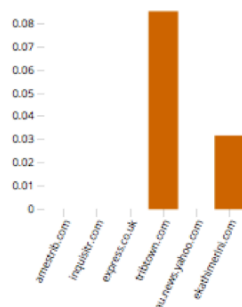
minutes



Polarity



Subjectivity



Selected sources

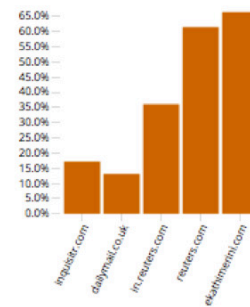
Set of Sources B

Solution Summary

Metric	Value
Coverage	100.0%
Avg. Delay Lower 95% limit	2270.88 mins
Avg. Delay Upper 95% limit	2348.53 mins
Polarity	0.01
Subjectivity	0.08
Cov. Gain	1000.0
Delay Gain	0.62
Bias Gain	18.9
Sources Selected	5.0 Sources

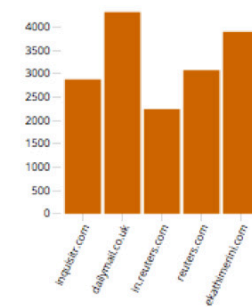
Coverage

percentage



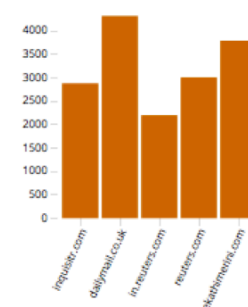
Avg. Delay Lower 95% limit

minutes

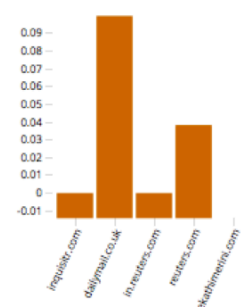


Avg. Delay Upper 95% limit

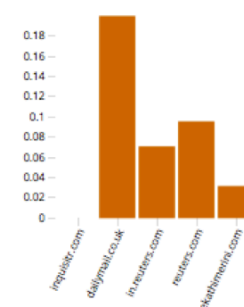
minutes



Polarity



Subjectivity



Per metric contribution of each selected source