

HR Analytics Dashboard

Department

Position

Status

Gender

All

All

All

All

311

Headcount

104

Attrition

33.44%

Attrition %

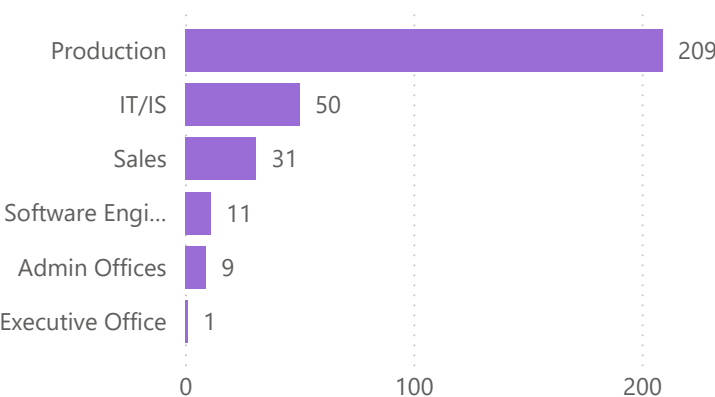
69.02K

Average Salary

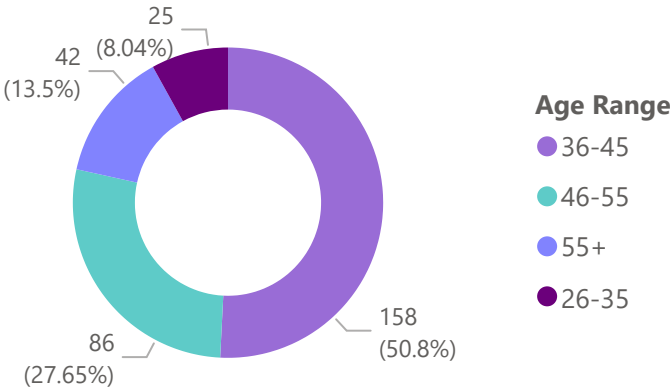
45

Average Age

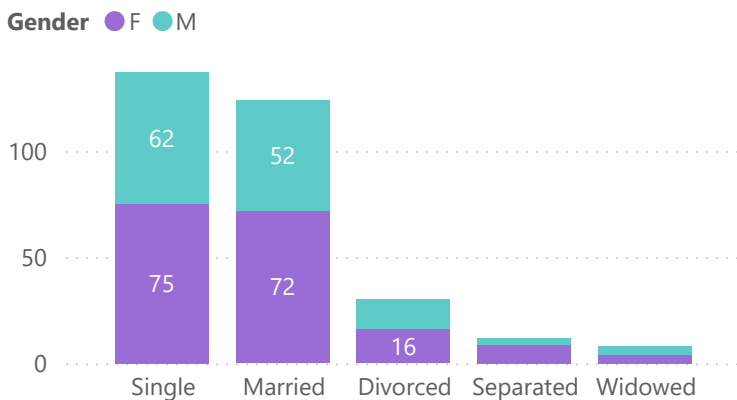
Headcount by Department



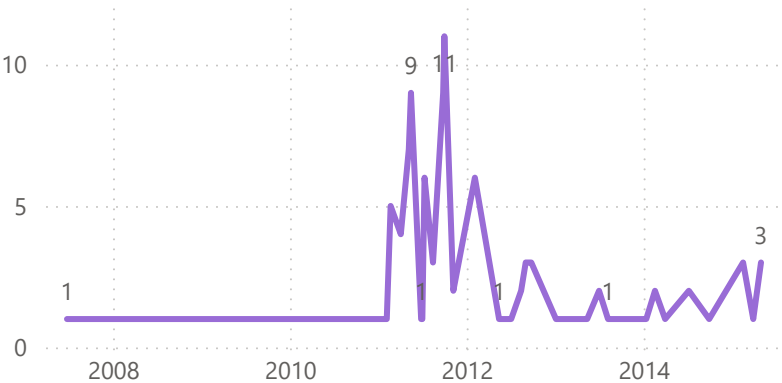
Headcount by Age Range



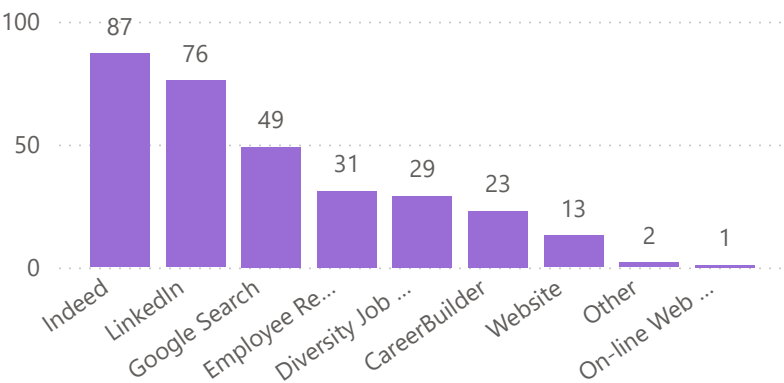
Headcount by Marital Status and Gender



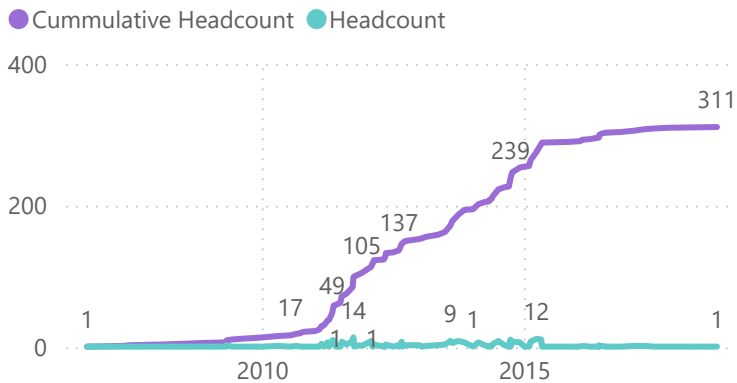
Yearly Attrition



Headcount by Recruitment Source



Yearly Headcount



⬅️ HR Analytics Dashboard- Drill through Page

Department	Gender	MaritalDesc	Sum of Salary	EmplD	Year	Quarter	Month	Day	Sum of Age	Age Bucket	CitizenDesc	ManagerName	PerformanceScore	Position
Admin Offices	F	Married	99351	10080	1979	Qtr 2	April	16	45	36-45	US Citizen	Board of Directors	Fully Meets	Sr. Accountant
Admin Offices	F	Married	106367	10081	1987	Qtr 2	April	4	37	36-45	US Citizen	Brandon R. LeBlanc	Fully Meets	Sr. Accountant
Admin Offices	F	Married	55000	10153	1987	Qtr 2	June	14	37	36-45	US Citizen	Brandon R. LeBlanc	Fully Meets	Administrative Assistant
Admin Offices	F	Married	49920	10182	1985	Qtr 3	September	16	39	36-45	US Citizen	Brandon R. LeBlanc	Fully Meets	Administrative Assistant
Admin Offices	F	Married	63000	10238	1987	Qtr 4	November	24	37	36-45	US Citizen	Brandon R. LeBlanc	Fully Meets	Accountant I
Admin Offices	F	Single	51920	10039	1988	Qtr 2	May	19	36	36-45	US Citizen	Brandon R. LeBlanc	Fully Meets	Administrative Assistant
Admin Offices	M	Divorced	64520	10038	1984	Qtr 2	April	26	40	36-45	US Citizen	Brandon R. LeBlanc	Fully Meets	Accountant I
Admin Offices	M	Married	93046	10134	1984	Qtr 4	October	6	40	36-45	US Citizen	Janet King	Fully Meets	Shared Services Manager
Admin Offices	M	Single	63003	10147	1986	Qtr 1	January	9	38	36-45	US Citizen	Brandon R. LeBlanc	Fully Meets	Accountant I
Total			646127						349					

Build visuals with your data

Select or drag fields from the **Data** pane onto the report canvas.

