



Tom's Python Roulette V3.2

INDEX

[About](#)

[Instructions](#)

[Download](#)

[How it works](#)

[Settings](#)

[Stats](#)

Images

[Playing on BetVoyager No Zero Roulette Table](#)

[Videos](#)

[Problems](#)

[Hints and Tips](#)

About Me

About

Tom's Python Roulette V3.2

Python Roulette V3.2 is a powerful Python script designed for playing on the [BetVoyager.com](https://betvoyager.com) No Zero Roulette table (Flash Version). Whether in demo or real mode, this versatile script utilizes mouse interactions to place bets on the table, offering users an interactive and automated experience.

Python Roulette V3.2 was written using python programming language.

As Python is fairly easy to learn, plus it has many cool features.

This New Version of my script was aided with the help of ChatGPT.

Asked ChatGPT lots and lots of questions.

And it provided me with much of the python code.

The script or bot took hours of writing and testing before it got to its current version.

I put in a lot of effort into getting the python code to do what I wanted it to do.

And that is, to make a bot that will bet on the roulette table. With multiple bets.

I may not be an expert on python and not that great at math.

However, with ChatGPT it helped me write the code.

I have tried to make the bot as simple and user friendly as possible.

With lots of features.

I hope you enjoy using it.

Yours...

[Thomas Grant](#)

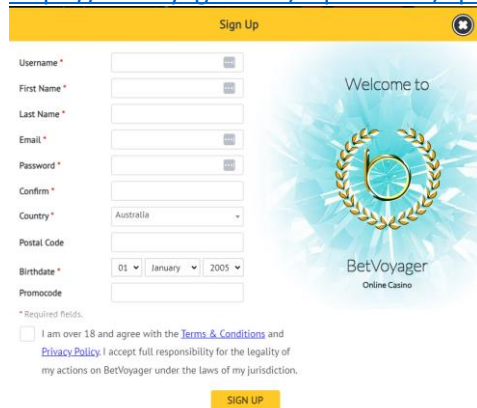
Instructions

Step 1:

Sign up for a FREE BetVoyager Casino Account.

Be nice if you could use my referral link.

<https://betvoyager.com/equal-odds/?p=E4AO05&lid=17>



The image shows the 'Sign Up' form for BetVoyager Online Casino. The form includes fields for Username, First Name, Last Name, Email, Password, Confirm, Country (set to Australia), Postal Code, Birthdate (set to 01 January 2005), and Promocode. A 'SIGN UP' button is at the bottom. To the right of the form is a 'Welcome to BetVoyager Online Casino' graphic with a large 'b' logo. Below the form, there is a checkbox for 'I am over 18 and agree with the Terms & Conditions and Privacy Policy' and a note about accepting full responsibility for the legality of actions on the platform.


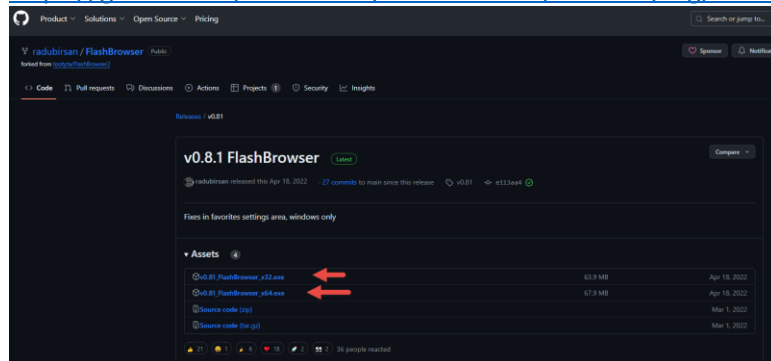
Step 2: You will need to download and install the Flash Browser.

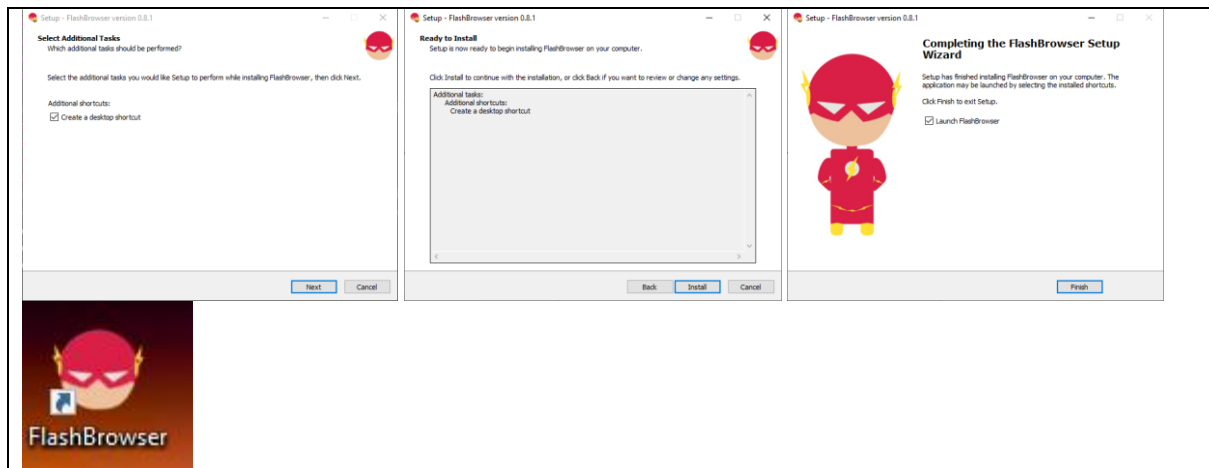
<https://betvoyager.com/casino/how-to-run-flash-games/>



<https://flash.pm/browser/>

<https://github.com/radubirsan/FlashBrowser/releases/tag/v0.81>





Download


You can download the Zip file from google drive.

You don **NOT** need to know or install python for the exe to load and work.

<https://drive.google.com/file/d/1HvZIWvCiVbhb0ZJEvxE7sAfXIdbZPa3f/view?usp=sharing>

Simply unzip the file onto your desktop.

And then run the .exe file.



For those wishing to see the python code.

There are many videos on how to install python on youtube.

How to Install Python 3.12.1 on Windows 10 [2024 Update] Complete Guide

<https://youtu.be/DDFykWBb4Lo?si=nNA6BpyqUphdqkX9>

You can download it from GitHub.

<https://github.com/thomasrgrant/python-roulette>

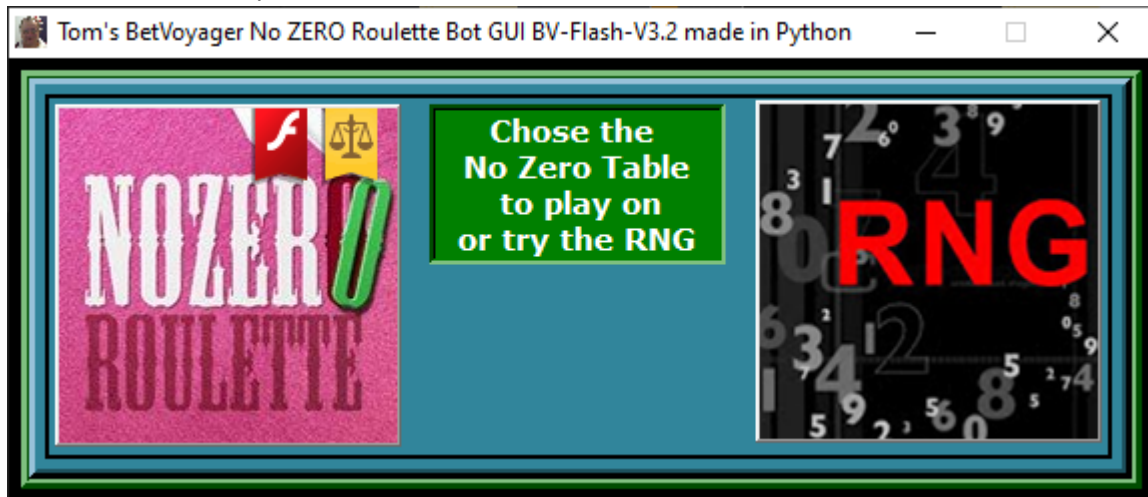
I wrote this code in Notepad ++ and Sublime Editor.

How it works

When you first run the script, it creates a few folders to store data in.

The script also uses .png pictures to find and compare the images on the screen.

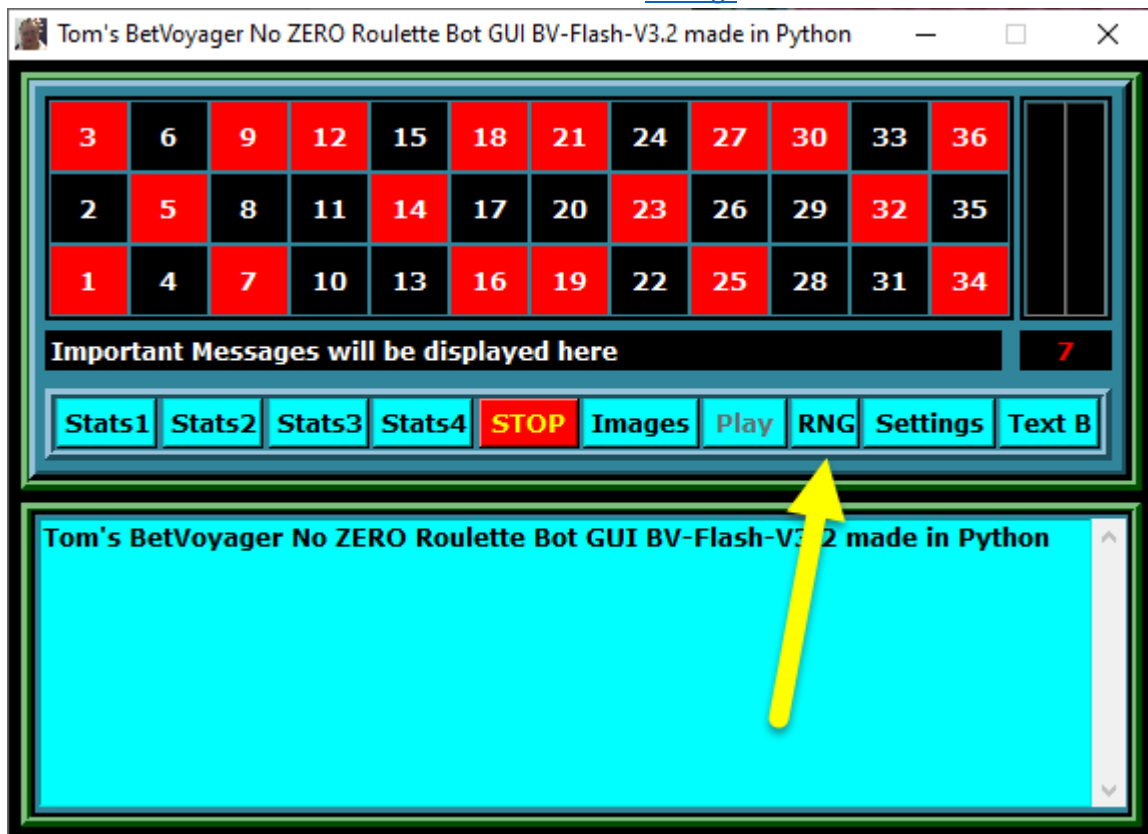
On the first window, you can choose between RNG or No Zero Roulette.



RNG mode.

Click on the RNG button.

This will run the RNG numbers on the current default [settings](#).



Tom's BetVoyager No ZERO Roulette Bot GUI BV-Flash-V3.2 made in Python

3	6	9	12	15	18	21	24	27	30	33	36	16
2	5	8	11	14	17	20	23	26	29	32	35	24
1	4	7	10	13	16	19	22	25	28	31	34	23
												14
												21
												9
												3

Important Messages will be displayed here

Stats1 Stats2 Stats3 Stats4 **STOP** Images Play RNG Settings Text B

RNG Random numbers
Random will spin for 30
Random has spun for 0 so far.
Random has spun for 10 so far.

Tom's BetVoyager No ZERO Roulette Bot GUI BV-Flash-V3.2 made in Python

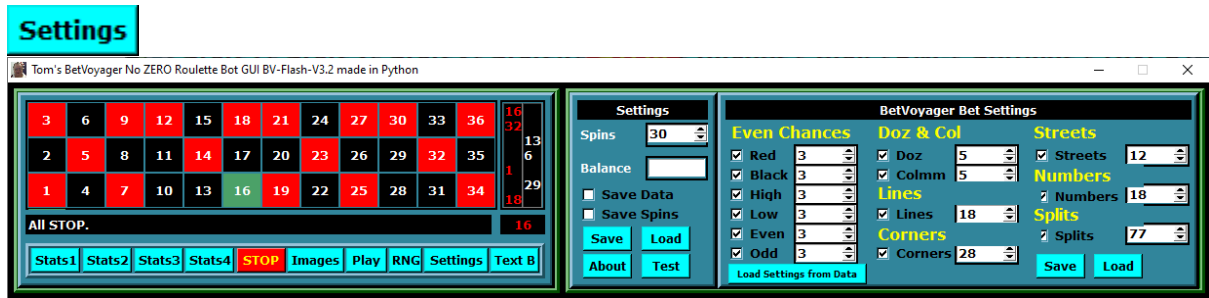
3	6	9	12	15	18	21	24	27	30	33	36	16
2	5	8	11	14	17	20	23	26	29	32	35	13
1	4	7	10	13	16	19	22	25	28	31	34	6
												1
												29
												18

All STOP.

Stats1 Stats2 Stats3 Stats4 **STOP** Images Play RNG Settings Text B

RNG Random numbers
Random will spin for 30
Random has spun for 0 so far.
Random has spun for 10 so far.
Random has spun for 20 so far.
Stats have been updated, view the stats windows
The Random numbers have spun for = 30 spins.

Settings



This is the Settings section.

Where you can put in the amount of [spins](#).

[Balance](#)

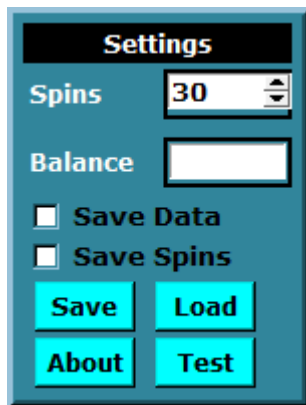
[Save Data](#)

Save Spins

[Save](#)

[Load](#)

[About \(About Me\)](#)



Spins

How many spins you want the RNG or [BetVoyager](#) to spin for.

Balance

This is where you can put in your current balance.

(Please NOTE: The balance during the game DOES NOT WORK)

Save Data

You can tick this box to save the data to the data folder.

Save Spins

You can tick this box to save the spins to the data folder.

(The Save Spins is for future testing and implantation.)

Save

This will save the settings to the data folder.

Load

This can load any settings that you have saved.

About (About Me)

This is where you can contact me.

And ask me questions about the bot.



BetVoyager Bet Settings

These are the default settings to play on the [BetVoyager](#) No Zero roulette table.

(Use these settings in Demo mode ONLY) As that way you can see how the script/bot works.

BetVoyager Bet Settings		
Even Chances	Doz & Col	Streets
<input checked="" type="checkbox"/> Red 3	<input checked="" type="checkbox"/> Doz 5	<input checked="" type="checkbox"/> Streets 12
<input checked="" type="checkbox"/> Black 3	<input checked="" type="checkbox"/> Colmm 5	Numbers
<input checked="" type="checkbox"/> High 3	Lines	<input checked="" type="checkbox"/> Numbers 18
<input checked="" type="checkbox"/> Low 3	<input checked="" type="checkbox"/> Lines 18	Splits
<input checked="" type="checkbox"/> Even 3	Corners	<input checked="" type="checkbox"/> Splits 77
<input checked="" type="checkbox"/> Odd 3	<input checked="" type="checkbox"/> Corners 28	
Load Settings from Data	Save	Load

You can turn on or of any bets that you wish.

Change the settings.

Save and **Load** settings for [BetVoyager](#)

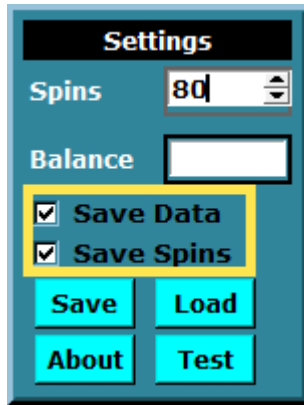
Or **Load Settings from Data**.

These are the settings that I am using and testing.

BetVoyager Bet Settings		
Even Chances	Doz & Col	Streets
<input checked="" type="checkbox"/> Red 6	<input checked="" type="checkbox"/> Doz 16	<input checked="" type="checkbox"/> Streets 58
<input checked="" type="checkbox"/> Black 6	<input checked="" type="checkbox"/> Colmm 16	Numbers
<input checked="" type="checkbox"/> High 6	Lines	<input checked="" type="checkbox"/> Numbers 58
<input checked="" type="checkbox"/> Low 6	<input checked="" type="checkbox"/> Lines 52	Splits
<input checked="" type="checkbox"/> Even 6	Corners	<input checked="" type="checkbox"/> Splits 137
<input checked="" type="checkbox"/> Odd 6	<input checked="" type="checkbox"/> Corners 88	
Load Settings from Data	Save	Load

Stats

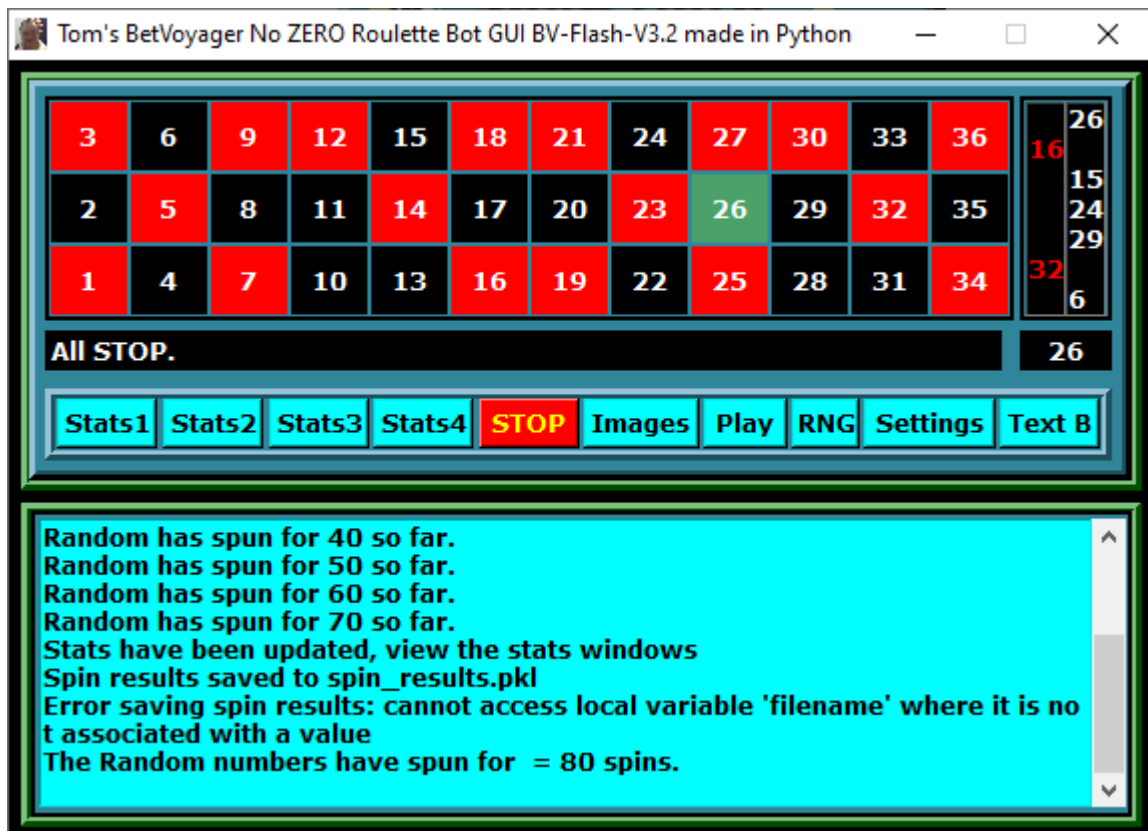
Make sure that the Save Data is ticked.



The Settings window has a title bar 'Settings'. It contains a 'Spins' input field with the value '80', a 'Balance' input field, and two checked checkboxes: 'Save Data' and 'Save Spins'. Below these are four buttons: 'Save', 'Load', 'About', and 'Test'.

RNG or **Play**

As this will save the data to the folder.
The data is used in stats.



The main application window is titled 'Tom's BetVoyager No ZERO Roulette Bot GUI BV-Flash-V3.2 made in Python'. It features a roulette table with 36 numbered pockets (0-36) in red and black, with the 0 pocket being green. To the right of the table is a vertical column of numbers: 26, 15, 24, 29, 32, 6. Below the table is a black bar with the text 'All STOP.' and the number '26'. A row of buttons is located below the black bar: Stats1, Stats2, Stats3, Stats4, STOP (highlighted in red), Images, Play, RNG, Settings, and Text B. At the bottom is a large cyan log window with a scroll bar. The log contains the following text:

```
Random has spun for 40 so far.  
Random has spun for 50 so far.  
Random has spun for 60 so far.  
Random has spun for 70 so far.  
Stats have been updated, view the stats windows  
Spin results saved to spin_results.pkl  
Error saving spin results: cannot access local variable 'filename' where it is not associated with a value  
The Random numbers have spun for = 80 spins.
```

Stats1

Tom's BetVoyager No ZERO Roulette Bot GUI BV-Flash-V3.2Stats Window | Even Chances, Columns & Dozens, Lines, Corn...

Stats for Even Chances, Column & Dozen, Lines, Corners and Streets

Load Data

Even Chances: 1 to 1

Red	7	Black	7	Odd	8	Even	8	Low	5	High	5	EC Av	
-----	---	-------	---	-----	---	------	---	-----	---	------	---	-------	--

Column & Dozen: 2 to 1

Dozen 1	11	Dozen 2	11	Dozen 3	13	Column 1	8	Column 2	10	Column 3	5	DC Av	
---------	----	---------	----	---------	----	----------	---	----------	----	----------	---	-------	--

Lines: 5 to 1

Line 1	13	Line 2	16	Line 3	29	Line 4	15	Line 5	16	Line 6	16		
Line 7	14	Line 8	15	Line 9	23	Line 10	16	Line 11	13	Line Av			

Corners: 8 to 1

Corner 1	24	Corner 2	15	Corner 3	29	Corner 4	27	Corner 5	29	Corner 6	47		
Corner 7	40	Corner 8	20	Corner 9	26	Corner 10	16	Corner 11	41	Corner 12	16		
Corner 13	24	Corner 14	25	Corner 15	16	Corner 16	25	Corner 17	23	Corner 18	34		
Corner 19	35	Corner 20	16	Corner 21	20	Corner 22	16	Corner Av					

Streets: 11 to 1

Street_1	22	Street_2	24	Street_3	34	Street_4	42	Street_5	25	Street_6	16		
Street_7	36	Street_8	16	Street_9	29	Street_10	28	Street_11	31	Street_12	15	Street Av	

The Stats show the Max amount of times something has not turned up during the spins.
In the example above, I used 80 spins.

Stats2

This has the similar data from the spins.

Tom's BetVoyager No ZERO Roulette Bot GUI BV-Flash-V3.2Stats Window 2, Splits & Single numbers

Stats for Splits and Single Numbers

Load Data

Splits: 17 to 1

Split 1 2	7	Split 1 4	5	Split 2 3	5	Split 2 5	8	Split 3 6	8	Split 4 5	11
Split 3 6	11	Split 5 6	13	Split 5 8	8	Split 6 9	10	Split 7 8	5	Split 7 10	13
Split 8 9	16	Split 8 11	29	Split 9 12	15	Split 10 11	16	Split 10 13	16	Split 11 12	14
Split 11 14	15	Split 12 15	23	Split 13 14	16	Split 13 16	13	Split 14 15	24	Split 14 17	15
Split 15 18	29	Split 16 17	27	Split 16 19	29	Split 17 18	47	Split 17 20	40	Split 18 21	20
Split 19 20	26	Split 19 22	16	Split 20 21	41	Split 20 23	16	Split 21 24	24	Split 22 23	25
Split 22 25	16	Split 23 24	25	Split 23 26	23	Split 24 27	34	Split 25 26	35	Split 25 28	16
Split 26 27	20	Split 26 29	16	Split 27 30	22	Split 28 29	24	Split 28 31	34	Split 29 30	42
Split 29 32	25	Split 30 33	16	Split 31 32	36	Split 31 34	16	Split 32 33	29	Split 32 35	28
Split 33 36	31	Split 34 35	15	Split 35 36	24						

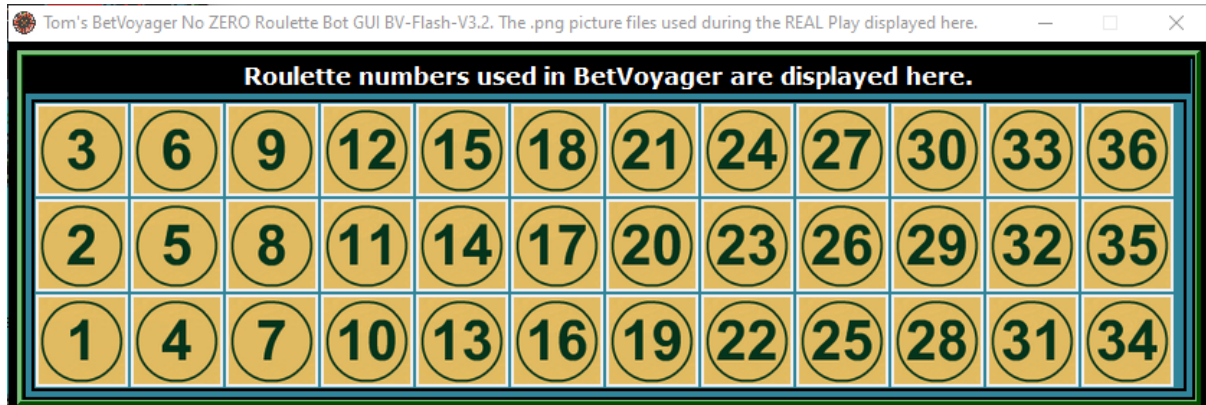
Single Numbers: 35 to 1

Single 1	7	Single 2	5	Single 3	5	Single 4	8	Single 5	8	Single 6	11
Single 7	11	Single 8	13	Single 9	8	Single 10	10	Single 11	5	Single 12	13
Single 13	16	Single 14	29	Single 15	15	Single 16	16	Single 17	16	Single 18	14
Single 19	15	Single 20	23	Single 21	16	Single 22	13	Single 23	24	Single 24	15
Single 25	29	Single 26	27	Single 27	29	Single 28	47	Single 29	40	Single 30	20
Single 31	26	Single 32	16	Single 33	41	Single 34	16	Single 35	24	Single 36	25

These two are place holders for more coding.
And more options on what bets to place.
Not done yet.

Images

These are the images of the numbers that turn up in [BetVoyager](#) Flash No Zero Roulette Table.



There are other images that the script/bot uses.
You can find them in the images folder.

Playing on [BetVoyager](https://betvoyager.com/) No Zero Roulette Table

Play


When you press play, it does a few things...

NOTE: You can do all this manually if you wish.

1. If the Flashbrowser is NOT open, it Opens and runs it.
(Please read the [Problems](#) section if this does not work)

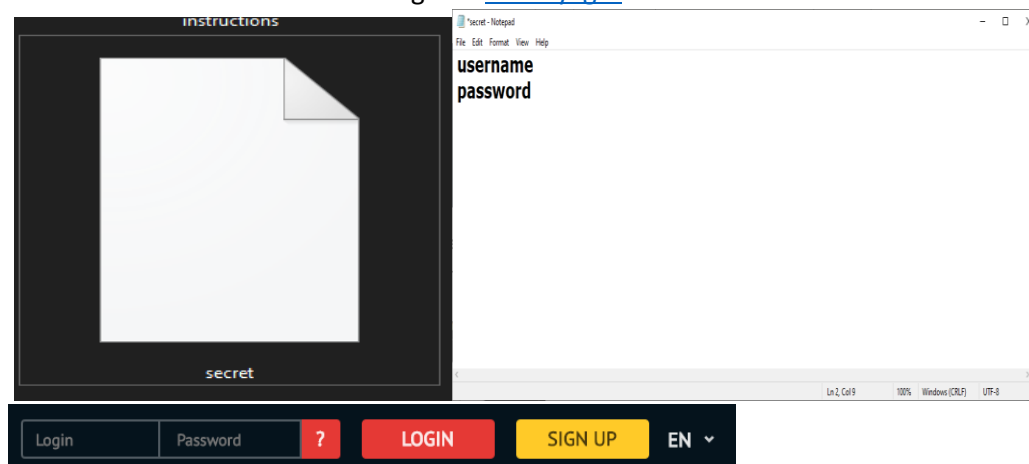


2. It goes to the [BetVoyager](https://betvoyager.com/) website.

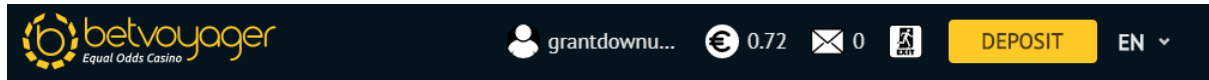


3. You will need to change the details in the secret file. Open the secret file with NotePad
Just type in your username and password and save the file.

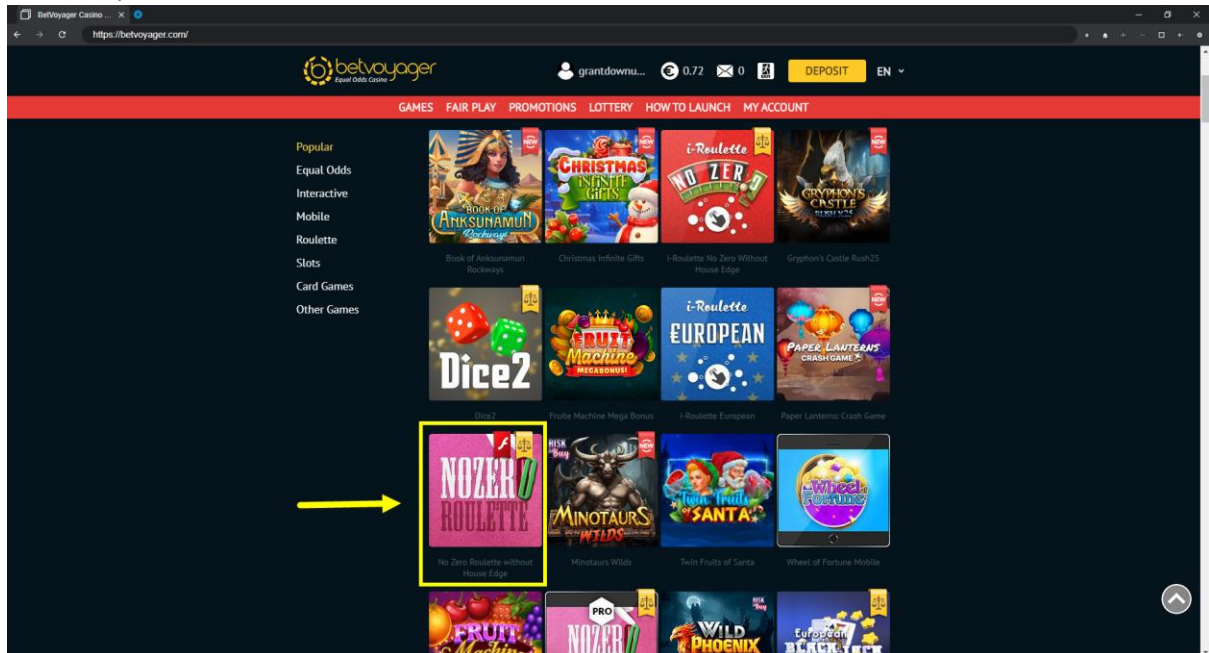
As this secret file info is used to login to [BetVoyager](https://betvoyager.com/)



In this picture you can see that I have logged into the casino.

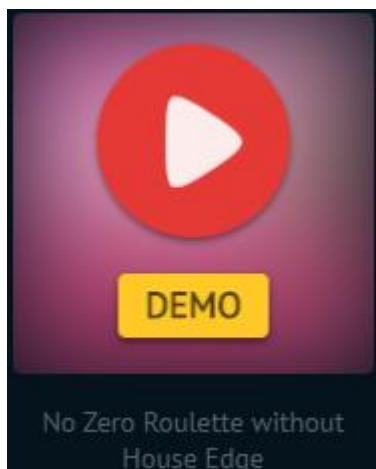


Now to open the No Zero Roulette Table.



Make sure to play in DEMO mode first.

To see if the script/bot works.



This is what the Flash No Zero Roulette Table looks like in full screen mode.



This is the Free Spin bet it places on the table.



The Free Spin Bet is Required for it to continue to spin.

As [BetVoyager](#) has a limit of times that you can do a free spin without any bets on the table.

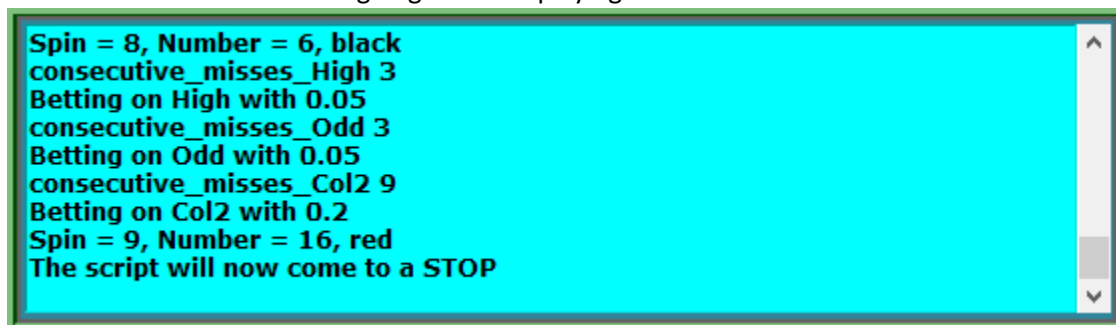
The Free Spin Bet is used any time there are NO bets on the table.

The script/bot grabs the numbers and uses them as it plays.



(Check out the [Images](#) it uses to match the image on the screen)

This is the readout of what is going on while playing.



Videos



Python Roulette V3

<https://youtu.be/O5GmBhS8jj0?si=NFfaD38uT6srpDKF>




Tom's BetVoyager No ZERO (no flash) Roulette Bot GUI V2.3 made in Python

<https://youtu.be/a5GHIRte8mk?si=0YBGYX0cDhp57yit>

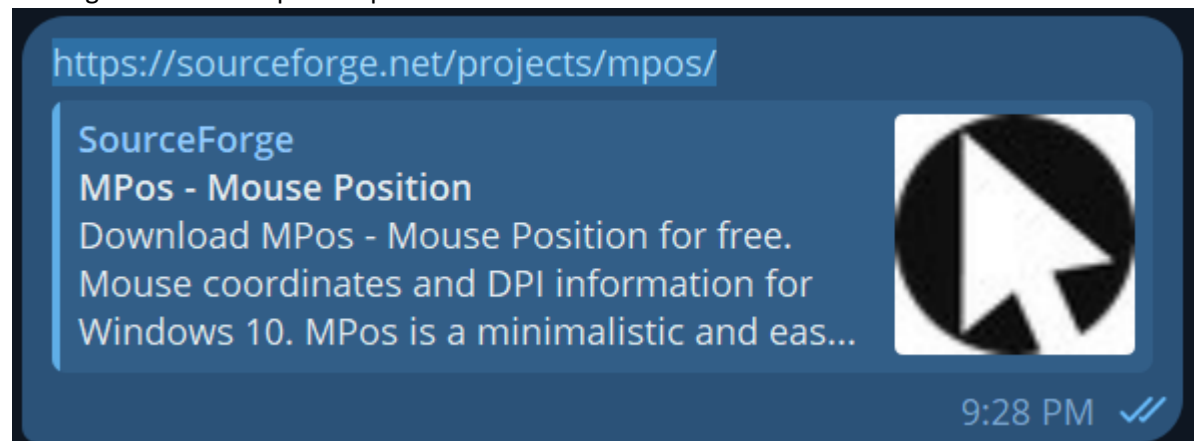
Problems

1. Not sure if the script/bot will work on a Mac.
2. You may have issues with the screen resolution.
3. There may be an issue with the Image recognition.
4. There may be an issue with the coords.

(You can modify the coords in these files.)



Recommend using MPos to get the coords of where things are.
MPos gets the Mouse pointer position.



Hints and Tips

Recommend contacting [me](#) if you are having any issues.
Play in DEMO mode until you have a better understanding of how the script/bot works.
Adjust the settings.
Save your settings often.
ONLY PLAY IN REAL MODE WITH MONEY YOU CAN AFFORD TO LOSE.
Aim for short games. Press the STOP button anytime you are in profit.

About Me



<https://www.facebook.com/thomasrgrant/>