

See discussions, stats, and author profiles for this publication at: <https://www.researchgate.net/publication/326496818>

# Meat consumption, health, and the environment

Article in *Science* · July 2018

DOI: 10.1126/science.aam5324

CITATIONS

477

READS

9,101

10 authors, including:



**Charles Godfray**

University of Oxford

501 PUBLICATIONS 46,792 CITATIONS

[SEE PROFILE](#)



**Paul Aveyard**

University of Oxford

446 PUBLICATIONS 13,691 CITATIONS

[SEE PROFILE](#)



**Tara Garnett**

University of Oxford

36 PUBLICATIONS 8,167 CITATIONS

[SEE PROFILE](#)



**Jim Hall**

University of Oxford

413 PUBLICATIONS 17,013 CITATIONS

[SEE PROFILE](#)

Some of the authors of this publication are also working on these related projects:



Mistral: Multi-scale infrastructure systems analytics [View project](#)



Smoking cessation treatment for people with depression [View project](#)

## REVIEW SUMMARY

## FOOD SECURITY

## Meat consumption, health, and the environment

H. Charles J. Godfray\*, Paul Aveyard, Tara Garnett, Jim W. Hall, Timothy J. Key, Jamie Lorimer, Ray T. Pierrehumbert, Peter Scarborough, Marco Springmann, Susan A. Jebb

**BACKGROUND:** The global average per capita consumption of meat and the total amount of meat consumed are rising (see the figure), driven by increasing average individual incomes and by population growth. Growth rates vary across different regions, with consumption in high-income countries static or declining and in middle-income countries moderately to strongly increasing, whereas in low-income countries, meat consumption is on average low and stable. There has been a particularly marked increase in the global consumption of chicken and pork. The consumption of different types of meat and meat products has substantial effects on people's health, and livestock production can have major negative effects on the environment.

**ADVANCES:** Meat is a good source of energy and some essential nutrients—including protein and micronutrients such as iron, zinc, and vitamin B<sub>12</sub>—although it is possible to obtain a sufficient intake of these nutrients without eating meat if a wide variety of other foods is available and consumed. In high-income

Western countries, large prospective studies and meta-analyses generally show that total mortality rates are modestly higher in participants who have high intakes of red and processed meat. The strongest evidence of a specific adverse effect is the increased risk of colorectal cancer with high intakes of processed meat.

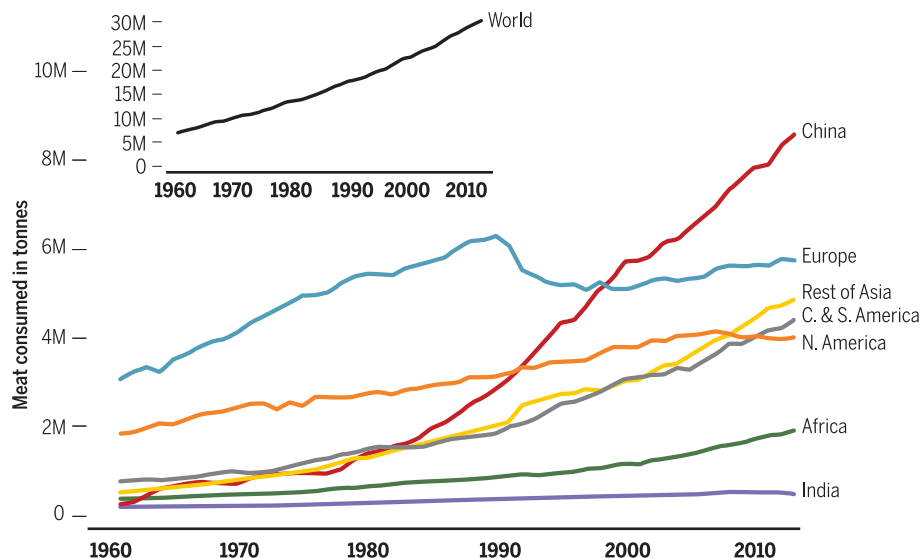
Meat produces more emissions per unit of energy compared with that of plant-based foods because energy is lost at each trophic level. Within types of meat, ruminant production usually leads to more emissions than that of nonruminant mammals, and poultry production usually leads to less emissions than that of mammals. Meat production is the single most important source of methane, which has a relatively high warming potential but a low half-life in the environment compared with that of CO<sub>2</sub>. Careful management of grassland systems can contribute to carbon storage, but the net benefits are likely to be relatively modest. Agriculture uses more freshwater than any other human activity, with nearly a third required for livestock, so

meat production in water-stressed areas is a major competitor with other uses of water, including that required to maintain natural ecosystems. Meat production can be an important source of nitrogen, phosphorus, and other pollutants and affects biodiversity—in particular, through land conversion to pasture and arable feed crops.

**OUTLOOK:** Governments act to shape food systems for economic purposes and to protect health from contaminated food. But there is less agreement over the degree to which the state should use health, environmental, or animal welfare considerations to control the supply of meat through interventions that affect the production, sale, processing, and distribution of meat and meat products or the price to the consumer.

If we are to shape consumer demand, more evidence is needed about the effectiveness of different interventions to influence food selection. This may include interventions that affect either the conscious, reflective decision-making systems or nonconscious, automatic processes. Potential interventions within the rational choice paradigm include labeling schemes (based on health or environmental criteria) and certification programs (based on welfare or environmental considerations) or fiscal interventions (such as so-called fat taxes). Alternatively, the largely automatic responses to environmental cues that affect purchase and consumption behaviors can be manipulated by changes to the food environment, in retail and food consumption settings.

History suggests that change in dietary behaviors in response to interventions is slow. But social norms can and do change, and this process can be aided by the coordinated efforts of civil society, health organizations, and government. However, successful interventions to improve health and environmental objectives are likely to require a good understanding of the impact of meat consumption on these outcomes, as well as a license from society for governments and other bodies to implement a suite of interventions to stimulate change. ■



**Total consumption of meat (in million metric tons) in different regions and (inset) globally.** [Data are from [www.fao.org/faostat/en/?#data](http://www.fao.org/faostat/en/?#data).]

## ON OUR WEBSITE

Read the full article at <http://dx.doi.org/10.1126/science.aam5324>

The list of author affiliations is available in the full article online.  
\*Corresponding author. Email: [charles.godfray@oxfordmartin.ox.ac.uk](mailto:charles.godfray@oxfordmartin.ox.ac.uk)

Cite this article as H. C. J. Godfray et al., *Science* **361**, eaam5324 (2018). DOI: [10.1126/science.aam5324](https://doi.org/10.1126/science.aam5324)



**TOMORROW'S EARTH**

Read more articles online at [scim.ag/TomorrowsEarth](http://scim.ag/TomorrowsEarth)

## REVIEW

## FOOD SECURITY

# Meat consumption, health, and the environment

H. Charles J. Godfray<sup>1,2\*</sup>, Paul Aveyard<sup>1,3</sup>, Tara Garnett<sup>1,4,5</sup>, Jim W. Hall<sup>1,4</sup>, Timothy J. Key<sup>1,6</sup>, Jamie Lorimer<sup>1,7</sup>, Ray T. Pierrehumbert<sup>1,8</sup>, Peter Scarborough<sup>1,9</sup>, Marco Springmann<sup>1,9</sup>, Susan A. Jebb<sup>1,3</sup>

Both the global average per capita consumption of meat and the total amount of meat consumed are rising, driven by increasing average individual incomes and by population growth. The consumption of different types of meat and meat products has substantial effects on people's health, and livestock production can have major negative effects on the environment. Here, we explore the evidence base for these assertions and the options policy-makers have should they wish to intervene to affect population meat consumption. We highlight where more research is required and the great importance of integrating insights from the natural and social sciences.

The amount of meat in human diets varies greatly among individuals within societies and across different societies. At a global level, both the average per capita consumption of meat and the total amount of meat consumed are rising, driven by increasing average individual incomes and by population growth (1). More detailed analysis shows that there have been major changes in the type of meat we eat—in particular, large increases in chicken and pork consumption (1). In addition, a greater fraction of the meat we eat today is processed before purchase (1).

Trends in the demand for meat matter for many reasons. Meat can be an important source of nutrients for people on low incomes with restricted diets, but there is also evidence that high meat consumption may increase the risk for some types of chronic disease (2). Meat production is one of the most important ways in which humanity affects the environment: We cut down forests to create pasture as well as arable land to meet the demand for animal feed (3). Livestock production is a major source of green-

house gases (GHGs) and other pollutants, in some areas makes major demands on scarce water resources (4), and can exacerbate soil erosion. But livestock also provide employment for large numbers of people, and the trade in livestock and related food products is a core component of the economies of many countries (5).

Policy-makers are increasingly grappling with the economic, health, and environmental consequences of rising meat consumption. It is not clear the degree to which policy-makers have the societal license to intervene to influence meat consumption, and if they do, what interventions might be effective. These issues are particularly complex given the multiple narratives about eating meat that influence everyone's behavior.

This Review explores these intersecting drivers and attempts to place the natural science issues, such as the effects of meat consumption on health and the environment, in the context of the political economy and social factors that simultaneously determine individual behavior and policy formulation.

## Present and future meat consumption

Meat consumption at the population level can be estimated by using self-reported dietary surveys, which provide rich detail but are expensive to conduct (6). In practice, not all countries have access to this type of data, and therefore, food balance sheets, derived from national agricultural and trade accounts, are often used to provide an estimate of food availability, from which consumption can be estimated (7). A key strength of this approach is that the same methodology can be applied to most countries, providing coverage and standardization. Its weakness is that it does not directly measure consumption of individuals, and adjustments have to be made for waste (8). Also, it focuses on primary commodities and not the processed and composite foods that are eventually consumed. This is a particular issue

for meat products because of the differential health effects of processed and unprocessed meat (9).

Using food balance sheet data, the average global consumption of all meat has been estimated to be 122 g day<sup>-1</sup>, of which a third each is pork and poultry, a fifth is beef, and the remainder from sheep, goats, and other animals (Fig. 1) (1). Consumption has plateaued and possibly even decreased in high-income countries, whereas it has risen dramatically in many middle-income countries, especially in China and East Asia, although not India, perhaps because of the long tradition of vegetarianism among some communities. The amount of meat consumed in Africa has remained relatively low on average and in a few countries has declined, although in some pastoral communities meat and dairy constitute a very large proportion of the diet (10). There have also been major changes in the types of meat consumed in many regions: typically, more chicken at the expense of beef, and more processed meats (1).

Micha *et al.* (11) recently collated 266 individual dietary surveys from 113 countries in order to estimate the global consumption of red meat and processed meat for the Global Burden of Disease (GBD) project. The 2010 global average per capita consumption of 42 g day<sup>-1</sup> unprocessed red meat and 14 g day<sup>-1</sup> processed meat (which includes both red and white meat) hides great regional differences, with high-income (60 to 91 g day<sup>-1</sup>) and Latin American (27 to 44 g day<sup>-1</sup>) countries eating the most, and Africa (7 to 34 g day<sup>-1</sup>) and Asia (4 to 7 g day<sup>-1</sup>) eating the least. Food balance sheets from the same year indicate higher red meat consumption (~68 g day<sup>-1</sup>, after adjusting for waste), although this includes some processed meat (8). Considering the different methodological assumptions, the two approaches agree reasonably well.

A well-established empirical relationship known as Bennett's law (12) shows that as people become wealthier, their diets change from being largely based on starchy staples to diets that incorporate increasing amounts of refined grains, fruit, vegetables, meat, and dairy (13). The degree to which these food types become incorporated in diets depends on their relative costs. To project diets into the future, some researchers have adopted a statistical approach that is based on relationships such as Bennett's law and expected future economic growth. Such studies have suggested that the rise in wealth will lead to an increase in meat consumption of ~100% between 2005 and mid-century (14). A different approach is to attempt to model the economic dynamics of the food system (typically by using partial equilibrium models). A review of such models suggested that growth in the demand for livestock products would increase by 62 to 144% (15) by mid-century. A major review by the Food and Agriculture Organization (FAO) of the United Nations (16), which makes extensive use of expert judgement, projects an increase of 76% in the total quantity of meat consumed by mid-century. This includes a doubling in the consumption of poultry, a 69% increase in beef, and a 42% increase in pork (16). Although differing in details, the various studies

<sup>1</sup>Oxford Martin Programme on the Future of Food, Oxford Martin School, University of Oxford, 34 Broad Street, Oxford OX1 3BD, UK. <sup>2</sup>Department of Zoology, University of Oxford, South Parks Road, Oxford OX1 3PS, UK. <sup>3</sup>Nuffield Department of Primary Care Health Sciences, University of Oxford, Radcliffe Observatory Quarter, Woodstock Road, Oxford OX2 6GG, UK. <sup>4</sup>Environmental Change Institute, University of Oxford, South Parks Road, Oxford OX1 3QY, UK. <sup>5</sup>Food Climate Research Network, Environmental Change Institute, University of Oxford, South Parks Road, Oxford OX1 3QY, UK. <sup>6</sup>Cancer Epidemiology Unit, Nuffield Department of Population Health, University of Oxford, Richard Doll Building, Roosevelt Drive, Oxford OX3 7LF, UK. <sup>7</sup>School of Geography and the Environment, University of Oxford, South Parks Road, Oxford OX1 3QY, UK. <sup>8</sup>Department of Physics, University of Oxford, Clarendon Laboratory, Parks Road, Oxford OX1 3PU, UK. <sup>9</sup>Nuffield Department of Population Health, University of Oxford, Old Road Campus, Headington, Oxford OX3 7LF, UK.

\*Corresponding author. Email: charles.godfray@oxfordmartin.ox.ac.uk

all agree that there will be a substantial increase in the demand for meat.

Several uncertainties may affect these projections, including socioeconomic change, productivity growth and climatic drivers, and the precise relationship between demand for meat and rising income in different geographical regions. Demand for meat has both an economic and cultural basis; understanding how societal norms and narratives concerning meat consumption will evolve is both important and challenging to quantify. But there is widespread agreement that most of the increase in meat consumption will occur in low- and middle-income countries.

### Drivers of meat consumption

Understanding the reasons why we purchase and consume specific types of food is critical if we seek to improve health and environmental outcomes. For a minority of people, there may be no alternative to diets very high in meat and other animal-sourced food. Nomadic pastoralists in desert and semidesert environments and traditional Inuit communities in the Arctic can only farm or hunt animals because they have limited opportunities to grow or purchase other types of food. In other populations, many people are too poor to buy more than small amounts of meat. But for a large proportion of the global population, the price of meat today, relative to their average income, is less than it has ever been in history.

Many factors, in addition to price, influence decisions to consume meat. Innate food preferences probably evolved in an environment where food scarcity was a constant risk. An intrinsic desire for energy-dense and nutrient-rich food, such as meat, once promoted survival but today may predispose us to the diseases of overconsumption (17, 18).

Biological factors interact with a variety of psychological determinants to shape diets. We make decisions about purchasing meat based

not only on affordability but also on other factors, such as availability or convenience (to buy or cook) and its social and cultural value. The food we buy and share, influenced by our beliefs and values, is part of the way we construct our own identities. In addition to deliberative thinking, the subconscious mind, influenced by the force of habit and societal norms, influences patterns of meat consumption (19).

Economics and political economy also influence diets. Livestock constitute 40% of agricultural output by price and meat production, and processing and retailing is a substantial economic sector in most countries. The sector has considerable political influence and allocates large amounts of money to advertising and marketing. Lobbying from the meat industry was intensive during the formulation of U.S. Dietary Guidelines, and civil society organizations claimed that this influenced eventual recommendations (20). Nonstate bodies seek to influence policy on meat and other food types, often by developing alternative narratives that resonate with sections of the public. Issues raised include animal welfare, the idea of what is “natural,” and how production systems accord with worldviews on economic equity and globalization versus localization. This complex of competing narratives contains and is influenced by public health and environmental policy concerning diets.

### Effects on health

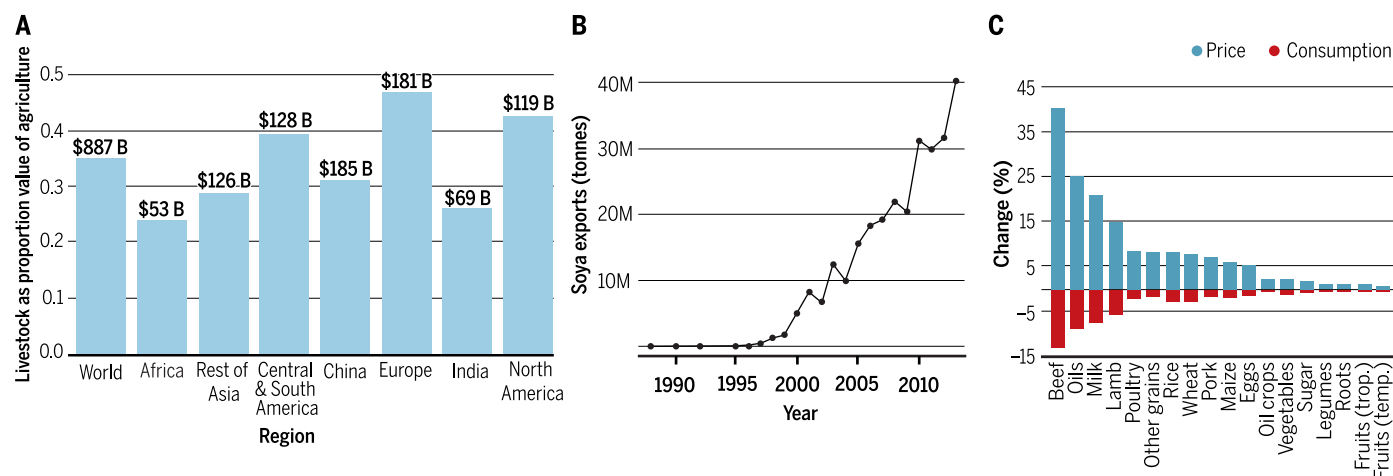
The main approach to estimating the impacts of meat consumption on long-term health is through prospective epidemiological cohort studies in which tens of thousands of participants report their dietary intakes, and their health is followed over many years in order to identify the associations between meat consumption and risk of disease. The results of these studies have to be interpreted with great care so as to allow for potential confounding factors. Meta-analyses that combine the results of individual cohort studies

can provide summary estimates but will not be reliable if they combine results from dissimilar studies and are subject to the same potential biases as the original studies (21). Randomized controlled trials in humans are extremely difficult to conduct, especially over more than a few weeks or months, so it is difficult to measure the long-term effects on health, while the interpretation of the human health relevance of trials in non-human animals is challenging.

Meat is a good source of energy and a range of essential nutrients, including protein and micronutrients such as iron, zinc, and vitamin B<sub>12</sub>. It is possible to obtain a sufficient intake of these nutrients without eating meat if a wide variety of other foods is available and consumed (22, 23). However, in some low-income countries access to alternative nutrient-dense foods may be limited; therefore, diets low in meat may have negative health impacts (24, 25). Approximately 35% of people in India are vegetarians, but the impact of vegetarianism is not well documented, although there is some evidence that Indian vegetarians have a slightly more favorable cardiovascular risk profile than that of nonvegetarians (26).

In high-income Western countries, large prospective studies and meta-analyses generally show that total mortality rates are modestly higher in participants who have high intakes of both red and processed meat than in those with low meat intakes, whereas no or moderate inverse associations have been observed for poultry (27–30). However, part of this may be due to the association of high meat intakes with other major risk factors such as smoking, alcohol consumption, and obesity because the information needed to remove statistically the influence of these confounding factors may not be available.

The strongest evidence for an adverse effect of high meat intakes on health is for colorectal cancer (Fig. 2A). The World Health Organization's International Agency for Research on Cancer (IARC) has classified processed meat as carcinogenic



**Fig. 1. The economics of meat production.** (A) The value of livestock (globally and by region) as a proportion of total agricultural value in 2014. Numbers above bars are absolute values in billion dollars adjusted for purchasing parity power using constant 2006 dollars (1). (B) Growth of

exports of soya feed for livestock from South America to China (1).

(C) Predicted change in price and consumption of different food types after the introduction of a globally uniform tax related to GHG emissions. Meat products are some of the most strongly affected food types (94).

to humans because of an association with colorectal cancer, and red meat is classified as probably carcinogenic to humans, again based mainly on evidence of links to colorectal cancer (9). IARC estimates that 34,000 cancer deaths per year worldwide are attributable to diets high in processed meat, and if the reported associations with red meat were proven to be causal, then diets high in red meat could be responsible for 50,000 cancer deaths per year worldwide (31). The average intake of processed meat in Western Europe [26.4 g day<sup>-1</sup>; (11)] would, based on the IARC analysis, lead to a 9% [95% confidence interval (CI) 5 to 14%] increase in colorectal cancer risk. High intakes of processed meat may also increase the risk for stomach cancer, but there is no strong evidence that it increases the risk for other types of cancer (32).

Processed meat consumption also seems to be associated with risk for several other diseases, although the evidence is not conclusive. For example, a recent meta-analysis reported that high intakes of processed meat (but not unprocessed red meat) are associated with a moderate increase in the risk for mortality from cardiovascular disease (Fig. 2B) (27, 30). Some studies have also suggested that high intakes of processed meat

are associated with an increased risk for other chronic diseases, such as diabetes (33), and with weight gain in adults (34). Few cohort studies have examined the associations of meat intake with health in non-Western countries. In high-income Western countries, a lower meat intake may be a marker of a health-conscious lifestyle, but in low-income countries, lower meat intakes are more likely to be markers of poverty and associated with other risk factors for poor health. In a pooled analysis of Asian studies, and a recent cohort study in Iran, meat intake was substantially lower than in the United States and was not associated with risk of overall mortality or mortality from cardiovascular disease or cancer (35, 36).

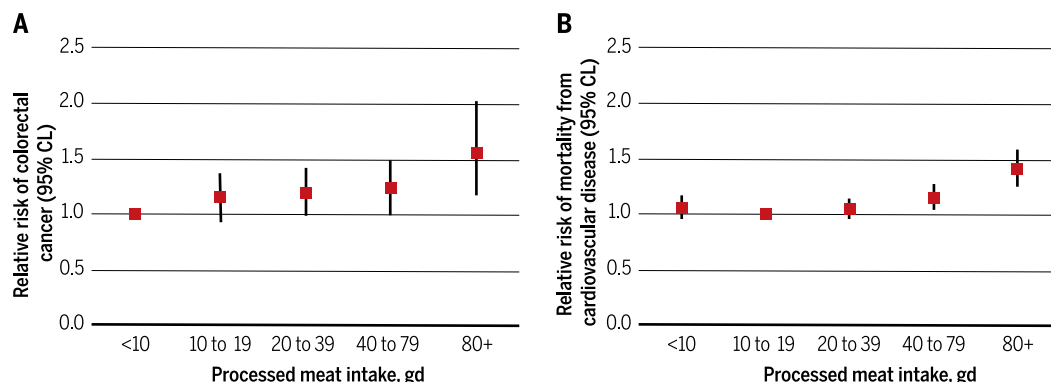
It is not yet understood how colorectal cancer risk is increased by high consumption of processed meat or red meat. Components in meat that might be carcinogenic include heme iron, N-nitroso compounds in many processed meats, and heterocyclic aromatic amines and polycyclic aromatic hydrocarbons, which are formed when meat is cooked at high temperatures (9). Several mechanisms could also underlie the observed association between high meat intakes and risk for cardiovascular disease. For example, red and pro-

cessed meats might increase risk because they are usually rich in saturated fatty acids, which raise low-density lipoprotein cholesterol, and processed meat might also raise blood pressure because it is usually high in salt; other mechanisms could be involved, such as the generation of trimethylamine N-oxide from L-carnitine in meat (33, 37).

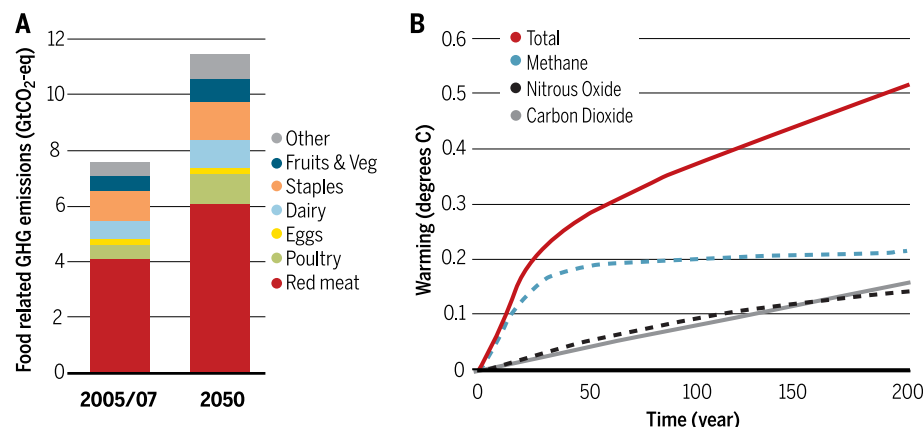
Further research is needed on the effects of meat on health in low- and middle-income countries, and on the role of substitute plant foods, such as pulses. For U.S. cohorts, several studies have found significantly lower risk of coronary heart disease (38), stroke (39), type 2 diabetes (40), and all-cause mortality (41, 42) in statistical analyses that model replacement of animal sources of protein—in particular, red and processed meat—with plant sources of protein, such as nuts, pulses, and whole grains. Model estimates that included individual risk coefficients for meat- and plant-based products found that transitioning from high meat to more plant-based diets might reduce global mortality rates by 6 to 10% if the associations modeled are causal (43).

Currently, various national and international bodies recommend an upper limit of meat consumption for maintaining good health. For example,

**Fig. 2. Meat and health.** (A) The relative risk of colorectal cancer as a function of average processed meat intake [from (95)]. (B) The relative risk of cardiovascular death as a function of average processed meat intake [from (27)].



**Fig. 3. Meat and climate change.** (A) GHG emissions from the production of different food types in 2005–2007 and projections for 2050 (assuming an emissions pathway that would keep global temperatures below 2°C). The y axis is the percentage of total GHG emissions. Animal-sourced foods are the major source of food-system GHGs, and their relative importance is likely to increase in the future (43). (B) The three major GHGs have quite different effects on climate. The figure shows the effect on climate warming of each gas if emissions at the current rate produced by livestock operations were introduced in Year 0 and thereafter held fixed indefinitely [methodology from (54)]. The warming due to methane is substantial and rises quickly but, because of the gas's short residence time in the atmosphere, ceases growing after about two decades, whereas the warming due to carbon dioxide continues to grow throughout the two centuries shown and indeed would continue to grow indefinitely so long as emissions continue. The warming due to nitrous oxide has begun to level off at the end of the two



centuries and grows little in subsequent years. Although the warming in response to a fixed methane emission rate levels off rather quickly, an increase in the rate of methane emissions, caused by an increase in livestock production, would still cause proportionate increases in the methane-induced warming.



the World Cancer Research Fund recommends that people who eat red meat should consume less than 500 g a week, and population average consumption should not exceed 300 g a week, in each case minimizing the fraction that is processed meat (44). Other initiatives, such as the GBD project, suggest a desirable intake of no more than one 100-g portion a week to reduce the disease burden related to meat consumption (2).

We have concentrated here on the nutritional effects of meat on human health, but meat is also a potential source of various foodborne infections (45). Livestock may in addition act as reservoirs for pathogens that can also infect humans, a particular problem where humans and farmed animals come into close contact (46, 47). Furthermore, antibiotics are used widely in meat production, both as veterinary medicines and as growth promoters. There is serious concern that genes for antibiotic resistance may be selected in agricultural settings and then transferred to human pathogens (48).

### Effects on the environment

The question of whether producing meat is more or less harmful to the environment than other food types is complex because of the variety of meat production systems, because meat production may or may not compete for resources that could be used to produce other food types, and because it depends critically on how harm to the environment is measured (43, 49, 50).

Over the past two decades, multiple life-cycle analysis studies have sought to assess the GHG emissions of different types of meat production systems (51, 52). Meat produces more emissions per unit of energy compared with plant-based foods because energy is lost at each trophic level (Fig. 3A). Within types of meat, ruminant production usually leads to more emissions than that of nonruminant mammals, and poultry production leads to less emissions than that of mammals. The type of production system is important. Intensive rearing tends to produce fewer GHG emissions than more extensive systems per unit of output (although they can bring with them other important disadvantages).

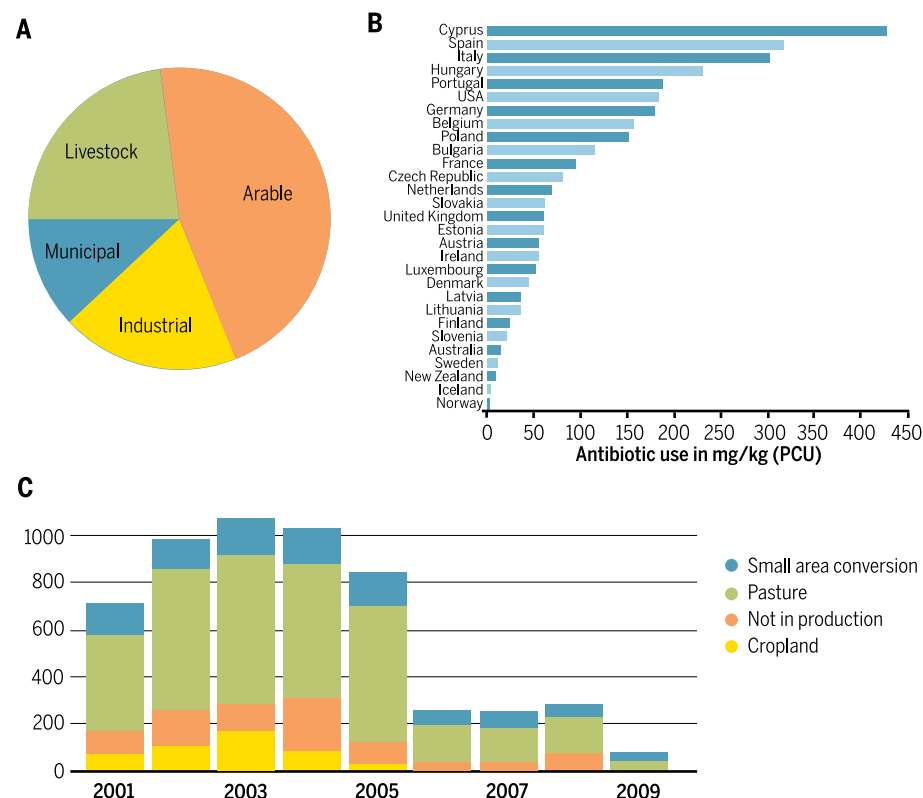
The most important anthropogenic GHGs are carbon dioxide (CO<sub>2</sub>), methane, and nitrous oxide (N<sub>2</sub>O). Meat production results in the emissions of all three and is the single most important source of methane (51, 53). Using the composite measure of CO<sub>2</sub> equivalents (CO<sub>2</sub>e), livestock production is responsible for ~15% of all anthropogenic emissions (51). But calculation of CO<sub>2</sub>e coerces emissions of the three onto a common scale, which can be misleading because of their different residence times in the atmosphere: For CO<sub>2</sub>, cumulative emissions are key, whereas for methane, it is the rate of emission (Fig. 3B) (54). Currently, livestock contributes ~5% of the nearly 37 giga-metric ton of CO<sub>2</sub> human activities add to the atmosphere each year. Thirty-seven hundred giga-metric ton cumulative emissions are estimated to cause 2°C warming; therefore, 100 years of livestock CO<sub>2</sub> production at current rates would lead to a measurable but comparatively small

increment to global warming (~0.1°C). Meat production currently adds 0.15 giga-metric ton of methane and 0.0065 giga-metric ton of N<sub>2</sub>O to the atmosphere annually. If the climate system is allowed to reach equilibrium with this level of GHG emission and decay (which would take about a decade for methane and about a century for N<sub>2</sub>O), then the earth would be 0.44°C warmer. When this equilibrium is reached, continued emissions of methane and N<sub>2</sub>O at the same level do not result in further warming. CO<sub>2</sub> is different because its effect on warming will grow as long as CO<sub>2</sub> releases continue, even if the emissions rate does not increase. These estimates suggest that meat production really matters in calculations of future global warming but that distinguishing the effects of the different types of GHGs is very important for policy-makers (54).

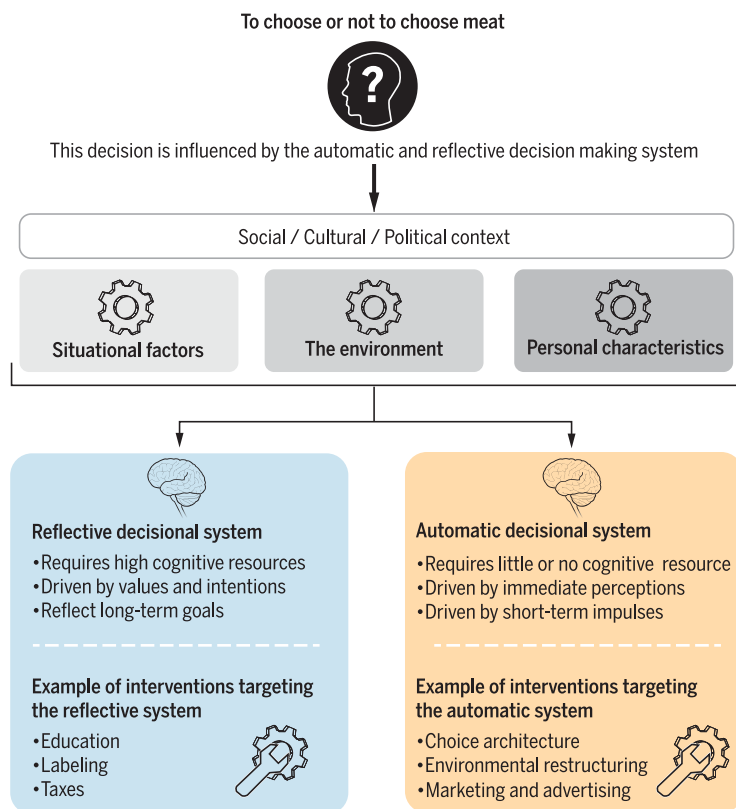
About 4% of all meat and 8% of beef are produced in grass-fed-only, extensive systems (grass is also used as a feed source in mixed systems) (55). Grazing has a complex effect on carbon budgets; it can stimulate plants to allocate more resources below ground, which helps sequestration, and livestock excreta can promote plant growth and carbon fixation by making nitrogen more available to the next generation of plants (although some of this nitrogen is lost

through N<sub>2</sub>O emissions) (51, 56). But this has to be balanced against direct GHG emissions from animals, the indirect emissions caused by overgrazing and erosion, and alternative potential uses for the land, including for carbon sequestration via natural plant growth or afforestation. Major claims have been made for the potential of livestock production by grazing to be a major net benefit for climate change by promoting CO<sub>2</sub> storage (57); however, careful analyses have shown that the estimated benefits are highly locality specific and that at a global level the benefits are modest at best and outweighed by the emissions that the animals produce (56, 58, 59). Grasslands do store carbon, but the further amount they can sequester depends on how much they already hold, and eventually, sequestration stops when gains are balanced by losses due to leaching, microbial respiration, and other processes. Poor management, natural events such as droughts or fires, and land-use change can quickly release the carbon back into the atmosphere (60). Careful management of grassland systems can contribute to mitigating climate change, but the net benefits are likely to be relatively modest.

Agriculture uses more freshwater than any other human activity, and nearly a third of this is required for livestock (Fig. 4A) (61). Water used



**Fig. 4. Meat and the environment.** (A) The proportion of global freshwater withdrawals (out of a total of 4001 km<sup>3</sup> year<sup>-1</sup>) used in agriculture for arable (directly) and livestock (of which most is used to grow crops to feed animals), industry and energy, and in the municipal and domestic sectors. [Data are from FAO AquaStat 2016, [www.fao.org/hr/water/aquastat/main/index.stm](http://www.fao.org/hr/water/aquastat/main/index.stm).] (B) Use of antibiotics in agriculture in different countries [expressed as milligrams of antibiotics per kilogram of meat PCU (population correction unit) to allow comparison]. [Data are from (96).] (C) Fate of deforested land in Mato Grosso, Brazil. "Small area conversion" refers to areas <25 ha (97).



**Fig. 5. The dual-process model of motivation and interventions that target automatic and deliberative decision-making.** Examples of (i) situational factors are events, moods, and emotions; (ii) the environment are the layout of products in a shop or the marketing experienced by an individual; and (iii) personal characteristics are factors such as values, beliefs, and traits such as self-restraint or impulsivity.

in livestock production is largely (87.2%) “green water”—rain and other precipitation that falls directly on the land (4). Although “blue water” withdrawals for livestock production—from rivers, lakes, and groundwater—are only 7% of green-water use, they are particularly important because they compete more directly with other uses of water, including that needed for the maintenance of aquatic ecosystems. Water used for growing animal feed accounts for 98% of the total water footprint of livestock production, with livestock drinking water, service water, and feed-mixing water accounting for only 1.1, 0.8, and 0.03% of the total water footprint, respectively (4). The effects of blue water withdrawals can have substantial impacts on water resources, such as in the High Plains aquifer in the central United States, where increasing production of cattle fed with irrigated corn is resulting in severe aquifer depletion (62). Unlike GHG emissions, which have the same climatic effect irrespective of where they are emitted, the impact of water use depends on the water source, location, and season during which water is used. There is also considerable variation in water footprint among types of meat and production systems, although on average, beef farming is more than three times as water intensive as chicken production per kilogram of meat (4, 63).

Nitrogen and phosphorus in animal manure contribute to nutrient loads in surface and groundwater, harming aquatic ecosystems and human health (64). Manure lagoons used in intensive livestock production—which contain nutrients, toxins, and pathogens—are a concentrated contamination risk for surface and ground waters (65). Diffuse nutrient loading from pastoral livestock production depends on stocking rates, proximity to water bodies, and land management practices (such as the presence of vegetation strips along water bodies) (66). Given a particular level of meat production, using animal manure as a substitute for artificial fertilizers, which require large amounts of energy to manufacture, helps lower GHG emissions (although reducing the levels of GHG-intensive meat production is always a more efficient strategy).

The most substantial direct way in which meat production affects biodiversity is through land conversion to agriculture (Fig. 4C) (3). This involves both conversion of natural habitats to grassland and grazing and conversion to arable land to produce grain and soya for livestock consumption. De Sy and colleagues (67) estimate that ~71% of rainforest conversion in South America has been for cattle ranching and a further ~14% for commercial cropping, including soya for animal feed (pastureland is often sub-

sequently converted to cropland) (68). In the past 20 years, exports of soya from South America to China (and other countries) have increased dramatically and now constitute one of the largest international commodity flows (Fig. 1B). Livestock production also affects biodiversity through overgrazing, with especially deleterious impacts in drylands (69). These ecosystems would have been grazed by wild herbivores, but the much higher offtake from livestock changes and reduces plant species diversity. The reduced plant cover and trampling on slopes leads to soil erosion and to further biodiversity loss. There has been considerable study of what combinations of wildlife and livestock densities best promote biodiversity in different ecological settings, and in some cases where native herbivores are no longer present, or extinct, livestock can help or be essential to maintain natural ecosystems (70). But in many developing countries, the understandable pressures from poor people needing to produce food lead to a vicious circle of unsustainable overgrazing and an increasing demand for grazing land.

Livestock production may also affect biodiversity through shared diseases. For example, lions in the Kruger National Park in South Africa are threatened by bovine tuberculosis, which they contract from the buffalo they eat, which in turn are infected by domestic livestock (71). But these effects need not always be negative. The global elimination of rinderpest was carried out to protect livestock, yet wild ungulates also benefit from the eradication of this disease (72).

### Changing diets

Studies of how people justify to themselves the consumption of meat show that belief that it is “natural, normal, necessary, or nice” explains the large majority of variance in consumption (73). Precisely because meat consumption is a “normal” part of the diet, often the routine center of the main meal, the “choice” to consume it goes largely unexamined. However, social norms can and do change, and this process can be aided by the coordinated efforts of civil society, health organizations, and government, as has been observed in the case of smoking cessation.

There are growing calls for government to intervene with changes to economic, political, and/or legal systems that could transform the system of meat production, supply, and distribution (74). It is uncontroversial that governments should act to prevent chemically or biologically contaminated food from reaching markets. Indeed, some ancient religious prohibitions on eating certain types of meat may have arisen to reduce food poisoning (75). There is more controversy over the degree to which the state should use animal welfare (or other) considerations to limit the production and sale of certain types of meat. There are technical and philosophical challenges in assessing an animal’s quality of life, complicated by the fact that often livestock breeds are the results of many generations of selection for economically important traits that may lead to correlated effects on welfare (76). States also

intervene to protect certain wild animals from being hunted for food, which is often a contentious issue—for example, where consumption of “bush meat” is culturally engrained. All developed and many developing countries have legislation that prohibits the production and sale of certain types of meat, based on noneconomic animal rights or conservation considerations, but there is no consensus on their strictness.

A further consideration is the tension between state-sponsored interventions in the food system and free trade. Under World Trade Organization rules, and embodied in most trade agreements, governments are allowed to restrict meat imports for reasons of food safety as well as to protect local farming from exogenous livestock disease. What is not allowed is for protectionist tariffs to be imposed, using these reasons as an excuse. For example, Samoa was forced to reverse a ban on fatty-meat imports introduced as an anti-obesity measure (77). Current debates about whether chlorine-washed poultry could in the future be imported into the European Union (EU) illustrate these complexities (78). This procedure is currently banned in the EU, which has a different philosophy for ensuring the microbial safety of food, emphasizing interventions earlier in the food chain.

Changing the behavior of populations to reduce the demand for meat can be usefully considered through the lens of dual-process theory (Fig. 5), which considers the role of both conscious and nonconscious processes operating in parallel to influence food selection (19). Although there is little direct evidence of the effectiveness of interventions to reduce demand for meat, there is a body of potentially relevant work that might inform how this could be implemented. One strand of potential interventions operates within the rational choice paradigm, based on reflective, conscious processing. For example, nutritional labeling is used to enable people to make healthier dietary choices (79), although there is little evidence that labels focused on sustainability criteria change behavior (80). Certification programs run by the private sector or nongovernmental organizations are another means of providing trusted evidence about welfare or environmental standards. Although such interventions are likely to have modest impact in themselves, the lesson of tobacco control is that raising awareness of implications for health has been crucial in garnering support for policy changes (81).

Attempts to change diets through fiscal interventions also lies within a rational choice framework. Although not specifically aimed at meat consumption (and motivated more by economics than health), Denmark operated a tax on the saturated fat content of foods between 2011 and 2012 that raised prices of some meat products by 15% (82). Since its repeal, analyses of panel data have shown that the tax accompanied reductions in consumption of products high in saturated fat, including minced beef (83), and modeling of long-term health outcomes suggests a reduction in noncommunicable disease and premature

mortality (84). Theoretical work has explored taxing food types in proportion to their GHG emissions (85–87). In these scenarios, as meat prices rise, substantial health and environment benefits are predicted to accrue, especially if supplementary measures are introduced to avoid negative effects for those on low incomes (Fig. 1C).

Some interventions depend on unconscious behavioral processes for their effectiveness and are largely automatic responses to environmental cues, with the result that people tend automatically to take a default option rather than actively seek out an “opt-in” alternative. For example, there is some evidence that repositioning meat options to appear after rather than before vegetarian options on menus or in buffets to make these items more prominent may increase the number of people selecting meat-free meals, but more research is needed (88). Decreasing portion size of meat products in a restaurant has been shown to decrease meat consumption with no detrimental impact on customers’ perception of their restaurant experience, perhaps because the meat is a small part of the overall event (89). These approaches nudge consumers into changing their behavior without necessarily requiring a conscious “choice.” Behaviorally motivated interventions are seen in some political philosophies as preferable to interventions in the market (90). Others worry about their effectiveness and the ethics of trying to manipulate population behavior (91).

Concerns about the ethics and environmental consequences of meat consumption have led to a rapid expansion in the development of meat substitutes. Substantial new investment is going into products based on legumes and other plants, and novel substitutes based on a variety of microbial and plant substrates are attracting substantial venture capital (92). Not as advanced, but also receiving substantial attention, is cultured meat developed in the light of recent advances in our understanding of muscle development (93). A new research challenge is to understand the consumer response to these foods and to assess the economic, labor, environmental, and health consequences were they to be produced at large scale.

## Conclusions

Future changes in global meat consumption will have major effects on the environment and human health as well as on the economics of the food system. It is difficult to envisage how the world could supply a population of 10 billion or more people with the quantity of meat currently consumed in most high-income countries without substantial negative effects on environmental sustainability. Current evidence suggests that increased consumption of meat, especially red and processed meats, will adversely affect public health. There are data suggesting that in some high-income countries, per capita meat consumption is plateauing or beginning to decline and that “peak meat” may have passed. But consumption is increasing in many other countries, including those with large populations, such as China.

There is need for more evidence about the effectiveness of different interventions seeking to affect people’s conscious and unconscious food purchasing and consumption practices. This will require a better understanding of how individual actions are influenced by societal norms and the structure of the food system within which individuals are embedded. The multitude of factors that influence the price and availability of meat, and how it is processed and marketed, determine a socioeconomic landscape that profoundly affects, and is affected by, norms and behaviors. The existence of major vested interests and centers of power makes the political economy of diet change highly challenging.

History suggests that change in dietary behaviors in response to interventions is slow. But social norms can and do change, and this process can be aided by the coordinated efforts of civil society, health organizations, and government. However, it is likely to require a good understanding of the impact of meat consumption on health and the environment and a license from society for a suite of interventions to stimulate change.

## REFERENCES AND NOTES

1. FAO, FAOSTAT (2018); [www.fao.org/faostat/en/?#data](http://www.fao.org/faostat/en/?#data).
2. M. H. Forouzanfar *et al.*, Global, regional, and national comparative risk assessment of 79 behavioural, environmental and occupational, and metabolic risks or clusters of risks in 188 countries, 1990–2013: A systematic analysis for the Global Burden of Disease Study 2013. *Lancet* **386**, 2287–2323 (2015). doi: [10.1016/S0140-6736\(15\)00128-2](https://doi.org/10.1016/S0140-6736(15)00128-2); pmid: [26364544](https://pubmed.ncbi.nlm.nih.gov/26364544/)
3. N. Ramankutty, J. A. Foley, Estimating historical changes in global land cover: Croplands from 1700 to 1992. *Global Biogeochem. Cycles* **13**, 997–1027 (1999). doi: [10.1029/1999GB900046](https://doi.org/10.1029/1999GB900046)
4. M. M. Mekonnen, A. Y. Hoekstra, A global assessment of the water footprint of farm animal products. *Ecosystems* (N. Y.) **15**, 401–415 (2012). doi: [10.1007/s10021-011-9517-8](https://doi.org/10.1007/s10021-011-9517-8)
5. Organisation for Economic Co-operation and Development (OECD), FAO, *Agricultural Outlook 2015* (OECD Publishing, 2015).
6. W. Willett, *Nutritional epidemiology* (Oxford Univ. Press, 2012).
7. FAO, *Food Balance Sheets: a Handbook* (FAO, Rome, 2001).
8. J. Gustavsson, C. Cederberg, U. Sonesson, R. van Otterdijk, A. Meybeck, *Global Food Losses and Food Waste* (FAO, 2011).
9. V. Bouvard *et al.*, Carcinogenicity of consumption of red and processed meat. *Lancet Oncol.* **16**, 1599–1600 (2015). doi: [10.1016/S1470-2045\(15\)00444-1](https://doi.org/10.1016/S1470-2045(15)00444-1); pmid: [26514947](https://pubmed.ncbi.nlm.nih.gov/26514947/)
10. M. C. Rufino *et al.*, Transitions in agro-pastoralist systems of East Africa: Impacts on food security and poverty. *Agric. Ecosyst. Environ.* **179**, 215–230 (2013). doi: [10.1016/j.agee.2013.08.019](https://doi.org/10.1016/j.agee.2013.08.019)
11. R. Micha *et al.*, Global, regional and national consumption of major food groups in 1990 and 2010: A systematic analysis including 266 country-specific nutrition surveys worldwide. *BMJ Open* **5**, e008705 (2015). doi: [10.1136/bmjopen-2015-008705](https://doi.org/10.1136/bmjopen-2015-008705); pmid: [26408285](https://pubmed.ncbi.nlm.nih.gov/26408285/)
12. M. K. Bennett, Wheat in national diets. *Food Res. Inst. Stud.* **18**, 37–76 (1941).
13. B. M. Popkin, The nutrition transition and its health implications in lower-income countries. *Public Health Nutr.* **1**, 5–21 (1998). doi: [10.1079/PHN19980004](https://doi.org/10.1079/PHN19980004); pmid: [10555527](https://pubmed.ncbi.nlm.nih.gov/10555527/)
14. D. Tilman, C. Balzer, J. Hill, B. L. Befort, Global food demand and the sustainable intensification of agriculture. *Proc. Natl. Acad. Sci. U.S.A.* **108**, 20260–20264 (2011). doi: [10.1073/pnas.1116437108](https://doi.org/10.1073/pnas.1116437108); pmid: [22106295](https://pubmed.ncbi.nlm.nih.gov/22106295/)
15. H. Valin *et al.*, The future of food demand: Understanding differences in global economic models. *Agric. Econ-Blackwell* **45**, 51–67 (2014). doi: [10.1111/agec.12089](https://doi.org/10.1111/agec.12089)
16. N. Alexandratos, J. Bruinsma, *World Agriculture Towards 2030/2050. The 2012 Revision. ESA Working paper No. 12-03* (FAO, 2012).
17. A. Drewnowski, J. A. Mennella, S. L. Johnson, F. Bellisle, Sweetness and food preference. *J. Nutr.* **142**, 1142S–1148S (2012). doi: [10.3945/jn.111.149575](https://doi.org/10.3945/jn.111.149575); pmid: [22573785](https://pubmed.ncbi.nlm.nih.gov/22573785/)



18. K. C. Berridge, C. Y. Ho, J. M. Richard, A. G. DiFeliceantonio, The tempted brain eats: Pleasure and desire circuits in obesity and eating disorders. *Brain Res.* **1350**, 43–64 (2010). doi: [10.1016/j.brainres.2010.04.003](https://doi.org/10.1016/j.brainres.2010.04.003); pmid: [20388498](https://pubmed.ncbi.nlm.nih.gov/20388498/)
19. T. M. Marteau, Towards environmentally sustainable human behaviour: Targeting non-conscious and conscious processes for effective and acceptable policies. *Philos. Trans. A Math. Phys. Eng. Sci.* **375**, 20160371 (2017). doi: [10.1098/rsta.2016.0371](https://doi.org/10.1098/rsta.2016.0371); pmid: [28461435](https://pubmed.ncbi.nlm.nih.gov/28461435/)
20. M. Nestle, *Food Politics: How the Food Industry Influences Nutrition and Health (Revised Edition)* (Univ. California Press, 2007).
21. N. D. Barnard, W. C. Willett, E. L. Ding, The misuse of meta-analysis in nutrition research. *JAMA* **318**, 1435–1436 (2017). doi: [10.1001/jama.2017.12083](https://doi.org/10.1001/jama.2017.12083); pmid: [28975260](https://pubmed.ncbi.nlm.nih.gov/28975260/)
22. M. J. Orlich *et al.*, Vegetarian dietary patterns and mortality in Adventist Health Study 2. *JAMA Intern. Med.* **173**, 1230–1238 (2013). doi: [10.1001/jamainternmed.2013.6473](https://doi.org/10.1001/jamainternmed.2013.6473); pmid: [23836264](https://pubmed.ncbi.nlm.nih.gov/23836264/)
23. P. N. Appleby, F. L. Crowe, K. E. Bradbury, R. C. Travis, T. J. Key, Mortality in vegetarians and comparable nonvegetarians in the United Kingdom. *Am. J. Clin. Nutr.* **103**, 218–230 (2016). doi: [10.3945/ajcn.115.119461](https://doi.org/10.3945/ajcn.115.119461); pmid: [26657045](https://pubmed.ncbi.nlm.nih.gov/26657045/)
24. D. K. Dror, L. H. Allen, The importance of milk and other animal-source foods for children in low-income countries. *Food Nutr. Bull.* **32**, 227–243 (2011). doi: [10.1177/156482651103200307](https://doi.org/10.1177/156482651103200307); pmid: [22073797](https://pubmed.ncbi.nlm.nih.gov/22073797/)
25. J. Jackson, R. Williams, M. McEvoy, L. MacDonald-Wicks, A. Patterson, Is higher consumption of animal flesh foods associated with better iron status among adults in developed countries? A systematic review. *Nutrients* **8**, 89 (2016). doi: [10.3390/nu8020089](https://doi.org/10.3390/nu8020089); pmid: [26891320](https://pubmed.ncbi.nlm.nih.gov/26891320/)
26. K. Shridhar *et al.*, The association between a vegetarian diet and cardiovascular disease (CVD) risk factors in India: The Indian Migration Study. *PLOS ONE* **9**, e110586 (2014). doi: [10.1371/journal.pone.0110586](https://doi.org/10.1371/journal.pone.0110586); pmid: [25343719](https://pubmed.ncbi.nlm.nih.gov/25343719/)
27. S. Rohrmann *et al.*, Meat consumption and mortality—Results from the European Prospective Investigation into Cancer and Nutrition. *BMC Med.* **11**, 63 (2013). doi: [10.1186/1741-7015-11-63](https://doi.org/10.1186/1741-7015-11-63); pmid: [23497300](https://pubmed.ncbi.nlm.nih.gov/23497300/)
28. A. Etemadi *et al.*, Mortality from different causes associated with meat, heme iron, nitrates, and nitrites in the NIH-AARP Diet and Health Study: Population based cohort study. *BMJ* **357**, j1957 (2017). doi: [10.1136/bmj.j1957](https://doi.org/10.1136/bmj.j1957); pmid: [28487287](https://pubmed.ncbi.nlm.nih.gov/28487287/)
29. R. Sinha, A. J. Cross, B. I. Graubard, M. F. Leitzmann, A. Schatzkin, Meat intake and mortality: A prospective study of over half a million people. *Arch. Intern. Med.* **169**, 562–571 (2009). doi: [10.1001/archinternmed.2009.6](https://doi.org/10.1001/archinternmed.2009.6); pmid: [19307518](https://pubmed.ncbi.nlm.nih.gov/19307518/)
30. X. Wang *et al.*, Red and processed meat consumption and mortality: Dose-response meta-analysis of prospective cohort studies. *Public Health Nutr.* **19**, 893–905 (2016). doi: [10.1017/S1368890015000262](https://doi.org/10.1017/S1368890015000262); pmid: [26143683](https://pubmed.ncbi.nlm.nih.gov/26143683/)
31. IARC, “Q & A on the carcinogenicity of the consumption of red meat and processed meat” (World Health Organization, 2015).
32. World Cancer Research Fund (WCRF), “Animal foods” (World Cancer Research Fund, 2017).
33. A. Wolk, Potential health hazards of eating red meat. *J. Intern. Med.* **281**, 106–122 (2017). doi: [10.1111/joim.12543](https://doi.org/10.1111/joim.12543); pmid: [27597529](https://pubmed.ncbi.nlm.nih.gov/27597529/)
34. A. C. Vergnaud *et al.*, Meat consumption and prospective weight change in participants of the EPIC-PANACEA study. *Am. J. Clin. Nutr.* **92**, 398–407 (2010). doi: [10.3945/ajcn.2009.28713](https://doi.org/10.3945/ajcn.2009.28713); pmid: [20592131](https://pubmed.ncbi.nlm.nih.gov/20592131/)
35. J. E. Lee *et al.*, Meat intake and cause-specific mortality: A pooled analysis of Asian prospective cohort studies. *Am. J. Clin. Nutr.* **98**, 1032–1041 (2013). doi: [10.3945/ajcn.113.062638](https://doi.org/10.3945/ajcn.113.062638); pmid: [23902788](https://pubmed.ncbi.nlm.nih.gov/23902788/)
36. M. S. Farvid *et al.*, Dietary protein sources and all-cause and cause-specific mortality: The Golestan Cohort Study in Iran. *Am. J. Prev. Med.* **52**, 237–248 (2017). doi: [10.1016/j.amepre.2016.10.041](https://doi.org/10.1016/j.amepre.2016.10.041); pmid: [28109460](https://pubmed.ncbi.nlm.nih.gov/28109460/)
37. Z. Wang *et al.*, Gut flora metabolism of phosphatidylcholine promotes cardiovascular disease. *Nature* **472**, 57–63 (2011). doi: [10.1038/nature09922](https://doi.org/10.1038/nature09922); pmid: [21475195](https://pubmed.ncbi.nlm.nih.gov/21475195/)
38. A. M. Bernstein *et al.*, Major dietary protein sources and risk of coronary heart disease in women. *Circulation* **122**, 876–883 (2010). doi: [10.1161/CIRCULATIONAHA.109.915165](https://doi.org/10.1161/CIRCULATIONAHA.109.915165); pmid: [20713902](https://pubmed.ncbi.nlm.nih.gov/20713902/)
39. A. M. Bernstein *et al.*, Dietary protein sources and the risk of stroke in men and women. *Stroke* **43**, 637–644 (2012). doi: [10.1161/STROKEAHA.111.633404](https://doi.org/10.1161/STROKEAHA.111.633404); pmid: [22207512](https://pubmed.ncbi.nlm.nih.gov/22207512/)
40. A. Pan *et al.*, Red meat consumption and risk of type 2 diabetes: 3 cohorts of US adults and an updated meta-analysis. *Am. J. Clin. Nutr.* **94**, 1088–1096 (2011). doi: [10.3945/ajcn.111.018978](https://doi.org/10.3945/ajcn.111.018978); pmid: [21831992](https://pubmed.ncbi.nlm.nih.gov/21831992/)
41. A. Pan *et al.*, Red meat consumption and mortality: Results from 2 prospective cohort studies. *Arch. Intern. Med.* **172**, 555–563 (2012). doi: [10.1001/archinternmed.2011.2287](https://doi.org/10.1001/archinternmed.2011.2287); pmid: [22412075](https://pubmed.ncbi.nlm.nih.gov/22412075/)
42. M. Song *et al.*, Association of animal and plant protein intake with all-cause and cause-specific mortality. *JAMA Intern. Med.* **176**, 1453–1463 (2016). doi: [10.1001/jamainternmed.2016.4182](https://doi.org/10.1001/jamainternmed.2016.4182); pmid: [27479196](https://pubmed.ncbi.nlm.nih.gov/27479196/)
43. M. Springmann, H. C. J. Godfray, M. Rayner, P. Scarborough, Analysis and valuation of the health and climate change cobenefits of dietary change. *Proc. Natl. Acad. Sci. U.S.A.* **113**, 4146–4151 (2016). doi: [10.1073/pnas.1523119113](https://doi.org/10.1073/pnas.1523119113); pmid: [27001851](https://pubmed.ncbi.nlm.nih.gov/27001851/)
44. WCRF, “Continuous Update Project (October 2017)” (WCRF, 2017).
45. P. Williams, P. Brent, in *Essentials of Human Nutrition*, J. Mann, A. S. Truswell, Eds. (Oxford Univ. Press, 2017), pp. 316–336.
46. M. Greger, The human/animal interface: Emergence and resurgence of zoonotic infectious diseases. *Crit. Rev. Microbiol.* **33**, 243–299 (2007). doi: [10.1080/10408410701647594](https://doi.org/10.1080/10408410701647594); pmid: [18033595](https://pubmed.ncbi.nlm.nih.gov/18033595/)
47. B. A. Jones *et al.*, Zoonosis emergence linked to agricultural intensification and environmental change. *Proc. Natl. Acad. Sci. U.S.A.* **110**, 8399–8404 (2013). doi: [10.1073/pnas.1208059110](https://doi.org/10.1073/pnas.1208059110); pmid: [23671097](https://pubmed.ncbi.nlm.nih.gov/23671097/)
48. T. P. Van Boeckel *et al.*, Global trends in antimicrobial use in food animals. *Proc. Natl. Acad. Sci. U.S.A.* **112**, 5649–5654 (2015). doi: [10.1073/pnas.1503141112](https://doi.org/10.1073/pnas.1503141112); pmid: [25792457](https://pubmed.ncbi.nlm.nih.gov/25792457/)
49. L. Aleksandrowicz, R. Green, E. J. Joy, P. Smith, A. Haines, The impacts of dietary change on greenhouse gas emissions, land use, water use, and health: A systematic review. *PLOS ONE* **11**, e0165797 (2016). doi: [10.1371/journal.pone.0165797](https://doi.org/10.1371/journal.pone.0165797); pmid: [27812156](https://pubmed.ncbi.nlm.nih.gov/27812156/)
50. D. Tilman, M. Clark, Global diets link environmental sustainability and human health. *Nature* **515**, 518–522 (2014). doi: [10.1038/nature13959](https://doi.org/10.1038/nature13959); pmid: [25383533](https://pubmed.ncbi.nlm.nih.gov/25383533/)
51. P. J. Gerber *et al.*, “Tackling climate change through livestock: a global assessment of emissions and mitigation opportunities” (FAO, 2013).
52. FAO, “Livestock’s Long Shadow.” (FAO, 2006).
53. M. Herrero *et al.*, Livestock and greenhouse gas emissions: The importance of getting the numbers right. *Anim. Feed Sci. Technol.* **166–167**, 779–782 (2011). doi: [10.1016/j.anifeeds.2011.04.083](https://doi.org/10.1016/j.anifeeds.2011.04.083)
54. R. L. Pierrehumbert, G. Eshel, Climate impact of beef: An analysis considering multiple time scales and production methods without use of global warming potentials. *Environ. Res. Lett.* **10**, 085002 (2015). doi: [10.1088/1748-9326/10/8/085002](https://doi.org/10.1088/1748-9326/10/8/085002)
55. M. Herrero *et al.*, Biomass use, production, feed efficiencies, and greenhouse gas emissions from global livestock systems. *Proc. Natl. Acad. Sci. U.S.A.* **110**, 20888–20893 (2013). doi: [10.1073/pnas.1308149110](https://doi.org/10.1073/pnas.1308149110); pmid: [24344273](https://pubmed.ncbi.nlm.nih.gov/24344273/)
56. B. B. Henderson *et al.*, Greenhouse gas mitigation potential of the world’s grazing lands: Modeling soil carbon and nitrogen fluxes of mitigation practices. *Agric. Ecosyst. Environ.* **207**, 91–100 (2015). doi: [10.1016/j.agee.2015.03.029](https://doi.org/10.1016/j.agee.2015.03.029)
57. Savory Institute, “Restoring the climate through capture and storage of soil carbon through holistic planned grazing” (Savory Institute, 2013).
58. R. T. Conant, C. E. P. Cerri, B. B. Osborne, K. Paustian, Grassland management impacts on soil carbon stocks: A new synthesis. *Ecol. Appl.* **27**, 662–668 (2017). doi: [10.1002/eap.1473](https://doi.org/10.1002/eap.1473); pmid: [27875004](https://pubmed.ncbi.nlm.nih.gov/27875004/)
59. D. D. Briske, A. J. Ash, J. D. Derner, L. Huntsinger, Commentary: A critical assessment of the policy endorsement for holistic management. *Agric. Syst.* **125**, 50–53 (2014). doi: [10.1016/j.agry.2013.12.001](https://doi.org/10.1016/j.agry.2013.12.001)
60. T. Garnett *et al.*, “Grazed and confused?” (Food Climate Research Network, 2017).
61. A. Y. Hoekstra, M. M. Mekonnen, The water footprint of humanity. *Proc. Natl. Acad. Sci. U.S.A.* **109**, 3232–3237 (2012). doi: [10.1073/pnas.1109936109](https://doi.org/10.1073/pnas.1109936109); pmid: [22331890](https://pubmed.ncbi.nlm.nih.gov/22331890/)
62. D. R. Steward *et al.*, Tapping unsustainable groundwater stores for agricultural production in the High Plains Aquifer of Kansas, projections to 2110. *Proc. Natl. Acad. Sci. U.S.A.* **110**, E3477–E3486 (2013). doi: [10.1073/pnas.1220351110](https://doi.org/10.1073/pnas.1220351110); pmid: [23980153](https://pubmed.ncbi.nlm.nih.gov/23980153/)
63. G. Eshel, A. Shepon, T. Makov, R. Milo, Land, irrigation water, greenhouse gas, and reactive nitrogen burdens of meat, eggs, and dairy production in the United States. *Proc. Natl. Acad. Sci. U.S.A.* **111**, 11996–12001 (2014). doi: [10.1073/pnas.1402183111](https://doi.org/10.1073/pnas.1402183111); pmid: [25049416](https://pubmed.ncbi.nlm.nih.gov/25049416/)
64. M. H. Ward *et al.*, Workgroup report: Drinking-water nitrate and health—Recent findings and research needs. *Environ. Health Perspect.* **113**, 1607–1614 (2005). doi: [10.1289/ehp.8043](https://doi.org/10.1289/ehp.8043); pmid: [16263519](https://pubmed.ncbi.nlm.nih.gov/16263519/)
65. D. Tilman, K. G. Cassman, P. A. Matson, R. Naylor, S. Polasky, Agricultural sustainability and intensive production practices. *Nature* **418**, 671–677 (2002). doi: [10.1038/nature01014](https://doi.org/10.1038/nature01014); pmid: [12167873](https://pubmed.ncbi.nlm.nih.gov/12167873/)
66. V. Novotny, Diffuse pollution from agriculture—A worldwide outlook. *Water Sci. Technol.* **39**, 1–13 (1999). doi: [10.2166/wst.1999.0124](https://doi.org/10.2166/wst.1999.0124)
67. V. De Sy *et al.*, Land use patterns and related carbon losses following deforestation in South America. *Environ. Res. Lett.* **10**, 124004 (2015). doi: [10.1088/1748-9326/10/12/124004](https://doi.org/10.1088/1748-9326/10/12/124004)
68. J. Graesser, T. M. Aide, H. R. Grau, N. Ramankutty, Cropland/pastureland dynamics and the slowdown of deforestation in Latin America. *Environ. Res. Lett.* **10**, 034017 (2015). doi: [10.1088/1748-9326/10/3/034017](https://doi.org/10.1088/1748-9326/10/3/034017)
69. N. Cawhall *et al.*, “Conserving dryland biodiversity” (International Union for Conservation of Nature, 2012).
70. S. D. Fuhlendorf, D. M. Engle, Restoring heterogeneity on rangelands: Ecosystem management based on evolutionary grazing patterns. *Bioscience* **51**, 625–632 (2001). doi: [10.1641/0006-3568\(2001\)051\[0625:RHOREM\]2.0.CO;2](https://doi.org/10.1641/0006-3568(2001)051[0625:RHOREM]2.0.CO;2)
71. T. T. Sylvester *et al.*, Prevalence and risk factors for *Mycobacterium bovis* infection in african lions (*Panthera leo*) in the Kruger National Park. *J. Wildl. Dis.* **53**, 372–376 (2017). doi: [10.7589/2016-07-159](https://doi.org/10.7589/2016-07-159); pmid: [28122192](https://pubmed.ncbi.nlm.nih.gov/28122192/)
72. D. Normile, Driven to extinction. *Science* **319**, 1606–1609 (2008). doi: [10.1126/science.319.5870.1606](https://doi.org/10.1126/science.319.5870.1606); pmid: [18356500](https://pubmed.ncbi.nlm.nih.gov/18356500/)
73. J. Piazza *et al.*, Rationalizing meat consumption. The 4Ns. *Appetite* **91**, 114–128 (2015). doi: [10.1016/j.appet.2015.04.011](https://doi.org/10.1016/j.appet.2015.04.011); pmid: [25865663](https://pubmed.ncbi.nlm.nih.gov/25865663/)
74. L. Wellesley, A. Froggatt, C. Happer, “Changing Climate, Changing Diets: Pathways to Lower Meat Consumption” (Chatham House, 2015).
75. V. B. Meyer-Rochow, Food taboos: Their origins and purposes. *J. Ethnobiol. Ethnomed.* **5**, 18 (2009). doi: [10.1186/1746-4269-5-18](https://doi.org/10.1186/1746-4269-5-18); pmid: [19563636](https://pubmed.ncbi.nlm.nih.gov/19563636/)
76. M. S. Dawkins, *Why Animals Matter* (Oxford Univ. Press, 2011).
77. W. Snowden, A. M. Thow, Trade policy and obesity prevention: Challenges and innovation in the Pacific Islands. *Obes. Rev.* **14** (Suppl. 2), 150–158 (2013). doi: [10.1111/obr.12090](https://doi.org/10.1111/obr.12090); pmid: [24102909](https://pubmed.ncbi.nlm.nih.gov/24102909/)
78. E. Millstone, T. Lang, T. Marsden, “Will the British public accept chlorine-washed turkey for Christmas dinner, after Brexit?” (Food Research Collaboration, 2017).
79. R. A. Crockett *et al.*, Nutritional labelling for healthier food or non-alcoholic drink purchasing and consumption. *Cochrane Database Syst. Rev.* **2**, CD009315 (2018). pmid: [29482264](https://pubmed.ncbi.nlm.nih.gov/29482264/)
80. K. G. Grunert, S. Hieke, J. Wills, Sustainability labels on food products: Consumer motivation, understanding and use. *Food Policy* **44**, 177–189 (2014). doi: [10.1016/j.foodpol.2013.12.001](https://doi.org/10.1016/j.foodpol.2013.12.001)
81. Royal College of Physicians, “Fifty years since Smoking and health. Progress, lessons and priorities for a smoke-free UK” (Royal College of Physicians, 2012).
82. S. Vallgård, L. Holm, J. D. Jensen, The Danish tax on saturated fat: Why it did not survive. *Eur. J. Clin. Nutr.* **69**, 223–226 (2015). doi: [10.1038/ejcn.2014.224](https://doi.org/10.1038/ejcn.2014.224); pmid: [25351647](https://pubmed.ncbi.nlm.nih.gov/25351647/)
83. J. D. Jensen, S. Smed, L. Aarup, E. Nielsen, Effects of the Danish saturated fat tax on the demand for meat and dairy products. *Public Health Nutr.* **19**, 3085–3094 (2016). doi: [10.1017/S13688900150002360](https://doi.org/10.1017/S13688900150002360); pmid: [26306542](https://pubmed.ncbi.nlm.nih.gov/26306542/)
84. S. Smed, P. Scarborough, M. Rayner, J. D. Jensen, The effects of the Danish saturated fat tax on food and nutrient intake and modelled health outcomes: An econometric and comparative risk assessment evaluation. *Eur. J. Clin. Nutr.* **70**, 681–686 (2016). doi: [10.1038/ejcn.2016.6](https://doi.org/10.1038/ejcn.2016.6); pmid: [27071513](https://pubmed.ncbi.nlm.nih.gov/27071513/)
85. M. Springmann *et al.*, Mitigation potential and global health impacts from emissions pricing of food commodities. *Nat. Clim. Change* **7**, 69–74 (2016). doi: [10.1038/nclimate3155](https://doi.org/10.1038/nclimate3155)
86. A. Kehlacher, R. Tiffin, A. Briggs, M. Berners-Lee, P. Scarborough, The distributional and nutritional impacts and mitigation potential of emission-based food taxes in the UK. *Clim. Change* **137**, 121–141 (2016). doi: [10.1007/s10584-016-1673-6](https://doi.org/10.1007/s10584-016-1673-6)
87. A. D. M. Briggs, A. Kehlacher, R. Tiffin, P. Scarborough, Simulating the impact on health of internalising the cost of

- carbon in food prices combined with a tax on sugar-sweetened beverages. *BMC Public Health* **16**, 107 (2016). doi: [10.1186/s12889-016-2723-8](https://doi.org/10.1186/s12889-016-2723-8); pmid: [26837190](https://pubmed.ncbi.nlm.nih.gov/26837190/)
88. V. Campbell-Arvai, Food-related environmental beliefs and behaviours among university undergraduates: A mixed-methods study. *Int. J. Sustain. High. Educ.* **16**, 279–295 (2015). doi: [10.1108/IJSHE-06-2013-0071](https://doi.org/10.1108/IJSHE-06-2013-0071)
89. M. J. Reinders, M. Huitink, S. C. Dijkstra, A. J. Maaskant, J. Heijnen, Menu-engineering in restaurants—Adapting portion sizes on plates to enhance vegetable consumption: A real-life experiment. *Int. J. Behav. Nutr. Phys.* **14**, 41 (2017). doi: [10.1186/s12966-017-0496-9](https://doi.org/10.1186/s12966-017-0496-9); pmid: [28424081](https://pubmed.ncbi.nlm.nih.gov/28424081/)
90. R. H. Thaler, C. R. Sunstein, Libertarian paternalism. *Am. Econ. Rev.* **93**, 175–179 (2003). doi: [10.1257/00028280321947001](https://doi.org/10.1257/00028280321947001)
91. D. M. Hausman, B. Welch, Debate: To nudge or not to nudge. *J. Polit. Philos.* **18**, 123–136 (2010). doi: [10.1111/j.1467-9760.2009.00351.x](https://doi.org/10.1111/j.1467-9760.2009.00351.x)
92. The Economist, Silicon Valley gets a taste for food (2015); [www.economist.com/news/technology-quarterly/21645497-tech-startups-are-moving-food-business-make-sustainable-versions-meat](http://www.economist.com/news/technology-quarterly/21645497-tech-startups-are-moving-food-business-make-sustainable-versions-meat).
93. M. J. Post, Cultured meat from stem cells: Challenges and prospects. *Meat Sci.* **92**, 297–301 (2012). doi: [10.1016/j.meatsci.2012.04.008](https://doi.org/10.1016/j.meatsci.2012.04.008); pmid: [22543115](https://pubmed.ncbi.nlm.nih.gov/22543115/)
94. M. Springmann et al., Global and regional health effects of future food production under climate change: A modelling study. *Lancet* **387**, 1937–1946 (2016). doi: [10.1016/S0140-6736\(15\)01156-3](https://doi.org/10.1016/S0140-6736(15)01156-3); pmid: [26947322](https://pubmed.ncbi.nlm.nih.gov/26947322/)
95. T. Norat et al., Meat, fish, and colorectal cancer risk: The European Prospective Investigation into cancer and nutrition. *J. Natl. Cancer Inst.* **97**, 906–916 (2005). doi: [10.1093/jnci/dji164](https://doi.org/10.1093/jnci/dji164); pmid: [15956652](https://pubmed.ncbi.nlm.nih.gov/15956652/)
96. J. O'Neill, *Antimicrobials in Agriculture and the Environment: Reducing Unnecessary Use and Waste* (Wellcome Trust and HM Government, 2015).
97. M. N. Macedo et al., Decoupling of deforestation and soy production in the southern Amazon during the late 2000s. *Proc. Natl. Acad. Sci. U.S.A.* **109**, 1341–1346 (2012). doi: [10.1073/pnas.1111374109](https://doi.org/10.1073/pnas.1111374109); pmid: [22232692](https://pubmed.ncbi.nlm.nih.gov/22232692/)

# ACKNOWLEDGMENTS

We are grateful to F. Bianchi, A. Stephens, and L. Walker for assistance in preparing the review. **Funding:** This work was supported by the Wellcome Trust's Our Planet Our Health program (205212/Z/16/Z). **Competing interests:** M.S. declares consultancy fees by the EAT Foundation for a background report for the EAT-Lancet Commission on Healthy Diets from Sustainable Food Systems and consultancy fees from the Global Panel on Agriculture and Food Systems for Nutrition (GLOPAN) for a background paper on food systems. All other authors declare no competing interests.

10.1126/science.aam5324

## Meat consumption, health, and the environment

H. Charles J. Godfray, Paul Aveyard, Tara Garnett, Jim W. Hall, Timothy J. Key, Jamie Lorimer, Ray T. Pierrehumbert, Peter Scarborough, Marco Springmann and Susan A. Jebb

*Science* **361** (6399), eaam5324.  
DOI: 10.1126/science.aam5324

### The future of meat

Meat consumption is rising annually as human populations grow and affluence increases. Godfray *et al.* review this trend, which has major negative consequences for land and water use and environmental change. Although meat is a concentrated source of nutrients for low-income families, it also enhances the risks of chronic ill health, such as from colorectal cancer and cardiovascular disease. Changing meat consumption habits is a challenge that requires identifying the complex social factors associated with meat eating and developing policies for effective interventions.

*Science*, this issue p. eaam5324

#### ARTICLE TOOLS

<http://science.sciencemag.org/content/361/6399/eaam5324>

#### RELATED CONTENT

<http://science.sciencemag.org/content/sci/361/6399/222.full>  
<http://science.sciencemag.org/content/sci/361/6399/224.full>  
[file:/content](#)

#### REFERENCES

This article cites 75 articles, 21 of which you can access for free  
<http://science.sciencemag.org/content/361/6399/eaam5324#BIBL>

#### PERMISSIONS

<http://www.sciencemag.org/help/reprints-and-permissions>

Use of this article is subject to the [Terms of Service](#)

---

*Science* (print ISSN 0036-8075; online ISSN 1095-9203) is published by the American Association for the Advancement of Science, 1200 New York Avenue NW, Washington, DC 20005. 2017 © The Authors, some rights reserved; exclusive licensee American Association for the Advancement of Science. No claim to original U.S. Government Works. The title *Science* is a registered trademark of AAAS.