



BOX OFFICE MOVIES DATA DASHBOARD



BASIC DATAS AND
OVERVIEW

FINANCIAL
ANALYSIS

GEOGRAPHIC
ANALYSIS

PRODUCTION
AND
DISTRIBUTION

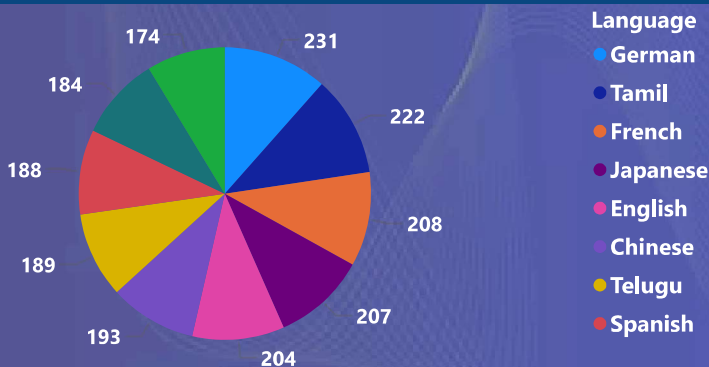
RATINGS AND
REVIEWS

ANALYTICS &
QA

TOTAL LIFE TIME GROSS BY PRODUCTION HOUSE

PRODUCTION HOUSE	LIFETIME GROSS
Warner Bros	\$91,669.83
Sony Pictures	\$94,201.01
Netflix Originals	\$95,743.17
Paramount	\$96,409.20
Disney	\$98,160.02
Fox Studios	\$1,06,211.79
Universal	\$1,09,271.82

MOVIES COUNT BY LANGUAGE



TOTAL MOVIES

1782

TOTAL BUDGET

\$307.22K

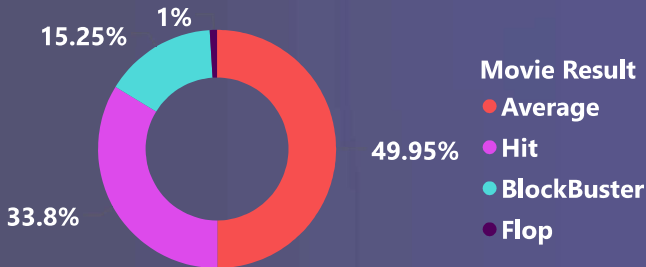
TOTAL LIFETIME GROSS

\$691.67K

TOTAL COLLECTION

\$691.67K

PERCENTAGE BY MOVIE RESULTS



MOVIE RESULT

- ☐ Average
- ☐ BlockBuster
- ☐ Flop
- ☐ Hit

Apply all slicers

Clear all slicers



FINANCIAL ANALYSIS

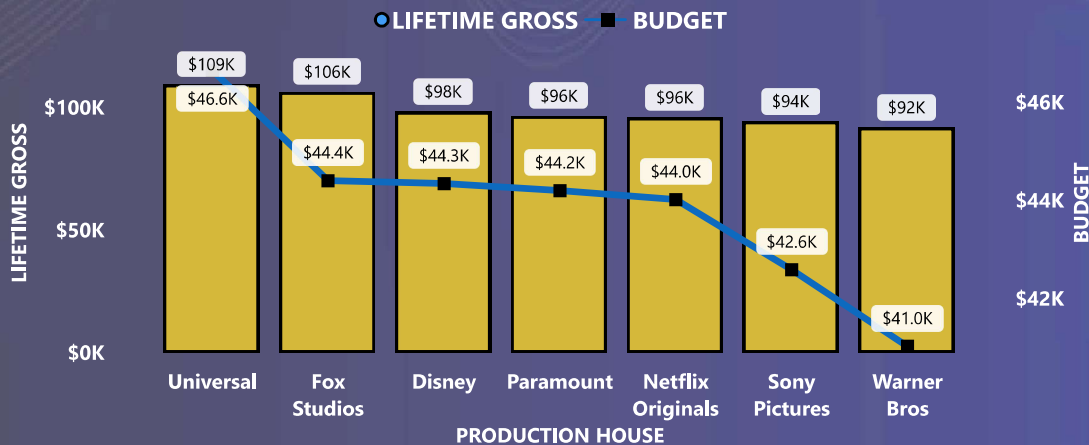


PRDUCTION HOUSE	BUDGET	OPENING DAY COLLECTION	WEEKEND COLLECTION	LIFETIME GROSS	TOTAL COLLECTION
Disney	\$44,341.15	\$7,250.00	\$16,125.45	\$98,160.02	\$98,160.01999999993
Fox Studios	\$44,402.28	\$7,659.49	\$17,651.26	\$1,06,211.79	\$1,06,211.79
Netflix Originals	\$44,015.59	\$7,051.25	\$15,644.98	\$95,743.17	\$95,743.16999999995
Paramount	\$44,198.66	\$7,096.22	\$15,756.15	\$96,409.20	\$96,409.20000000003
Sony Pictures	\$42,583.92	\$6,969.18	\$15,747.00	\$94,201.01	\$94,201.00999999995
Universal	\$46,647.07	\$7,932.35	\$17,714.55	\$1,09,271.82	\$1,09,271.82
Warner Bros	\$41,026.67	\$6,975.16	\$15,844.08	\$91,669.83	\$91,669.83000000002
Total	\$3,07,215.34	\$50,933.65	\$1,14,483.47	\$6,91,666.84	\$6,91,666.8399999999

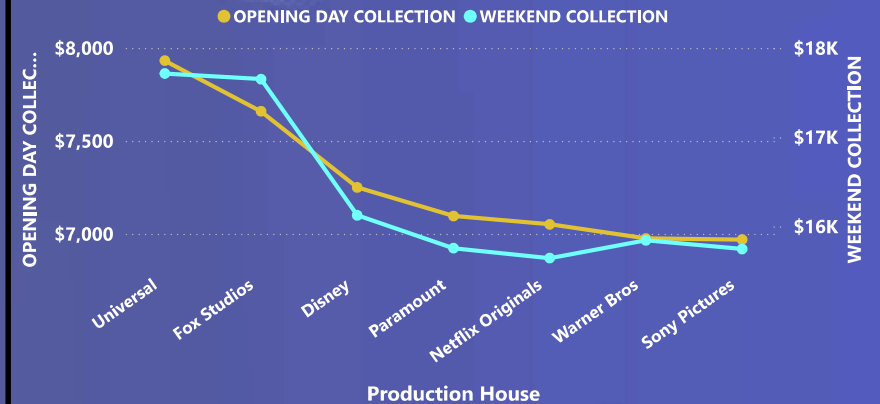
Production House

- ☐ Disney
- ☐ Fox Studios
- ☐ Netflix Originals
- ☐ Paramount
- ☐ Sony Pictures
- ☐ Universal
- ☐ Warner Bros

BUDGET AND LIFETIME GROSS BY PRODUCTION HOUSE



OPENING DAY COLLECTION VS WEEKEND COLLECTION BY PRODUCTION HOUSE





GEOGRAPHIC ANALYSIS



MOVIES COUNT BY COUNTRY

● China ● France ● Germany ● India ● Japan ● South Korea ● UK ● USA



TOTAL COLLECTION BY COUNTRY

Country ● India ● China ● Japan ● UK ● South Korea ● Germany ● USA ● France



COUNTRY	PRODUCTION HOUSE	DOMESTIC COLLECTION	INTERNATIONAL COLLECTION
China	Disney	\$8,197.55	\$4,083.08
China	Fox Studios	\$8,314.16	\$4,121.75
China	Netflix Originals	\$7,547.04	\$4,140.81
China	Paramount	\$10,442.81	\$6,206.21
China	Sony Pictures	\$6,547.7	\$3,359.32
China	Universal	\$10,384.02	\$5,575.14
China	Warner Bros	\$7,202.76	\$3,367.83
France	Disney	\$7,370.01	\$4,331.02
France	Fox Studios	\$10,352.39	\$6,048.59
France	Netflix Originals	\$7,981.84	\$4,205.87
France	Paramount	\$7,385.58	\$3,397.15
France	Sony Pictures	\$7,308.85	\$3,222.27

COUNTRY


China	Germany	Japan	UK
France	India	South Korea	USA



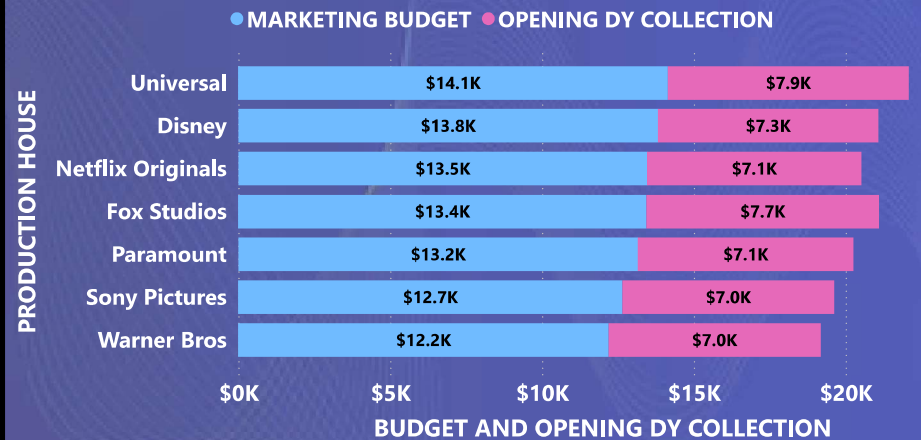
PRODUCTION AND DISTRIBUTION



TOTAL COLLECTION BY DISTRIBUTION COMPANY



MARKETING BUDGET VS OPENING DY COLLECTION BY PRODUCTION HOUSE



TOTAL COLLECTION AND BUDGET BY DISTRIBUTION COMPANY

\$113.46573K ✓

Goal: \$51.65K (+119.69%)

IMAX/3D Available

☐

No

☐

Yes

IMDB RATING

4.00

10.00

LANGUAGES

Chinese

Hindi

English

Japanese

French

Korean

German

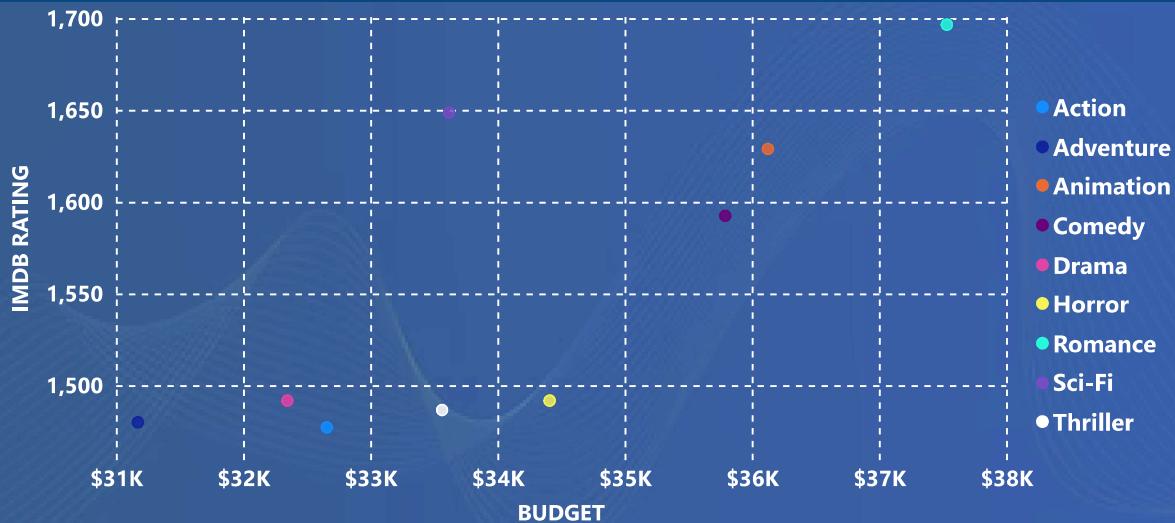
Spanish



RATINGS AND REVIEWS



BUDGET AND IMDB RATING BY GENRE



IMDB RATING

4.00

10.00



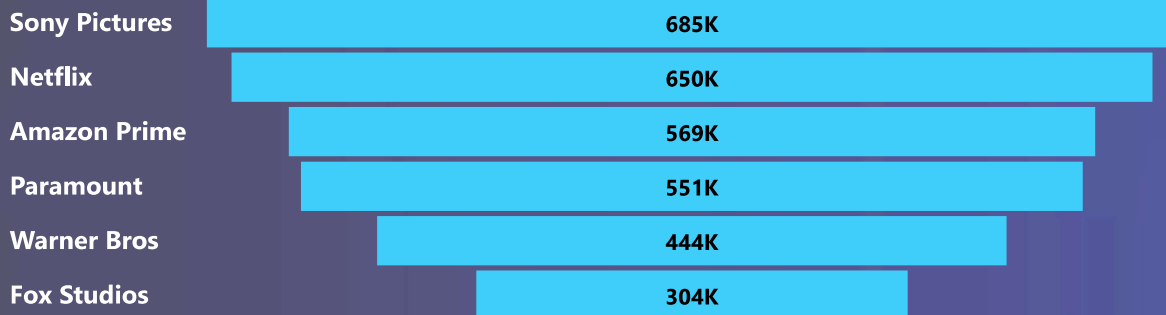
REVIEWS

1261

499611



SUBSCRIBERS BY DISTRIBUTION COMPANY



PRODUCTION HOUSE

- ☐ Disney
- ☐ Fox Studios
- ☐ Netflix Originals
- ☐ Paramount
- ☐ Sony Pictures
- ☐ Universal
- ☐ Warner Bros




ANALYTICS & QA



MOVIES COUNT BY GENRE, COUNTRY AND LANGUAGE

GENRE × **COUNTRY** × **LANGUAGE** ×
Comedy UK



QA

Help Q&A understand people better by adding synonyms.

Add synonyms now

CREATE A CARD FOR COUNT OF MOVIE ID

Showing results for A CARD FOR COUNT OF MOVIE ID

1782

Count of Movie ID