

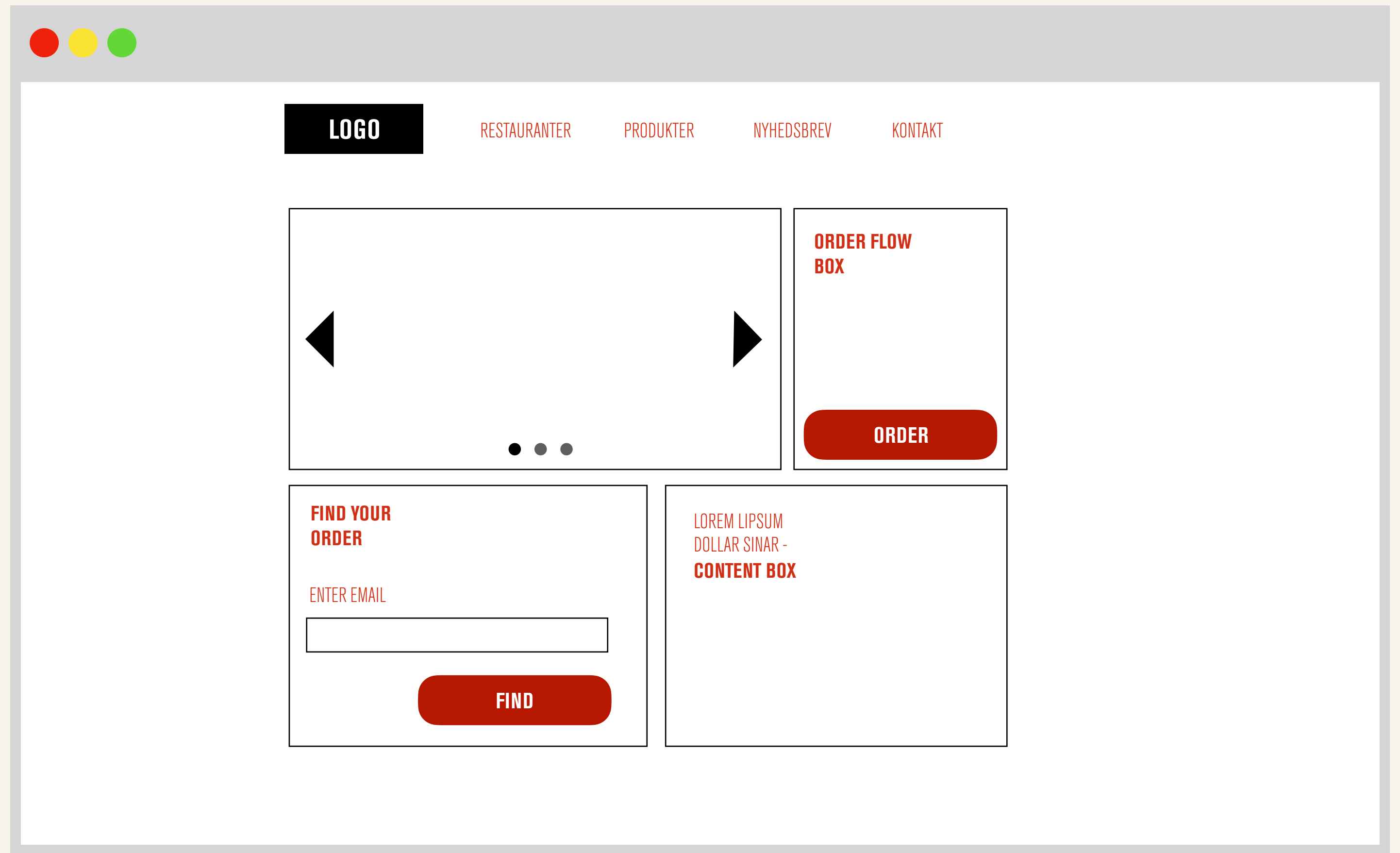
DWARF - SUNDOWN BOULEVARD FRONTEND CODE CHALLENGE

2019

WIREFRAMES & SPEC

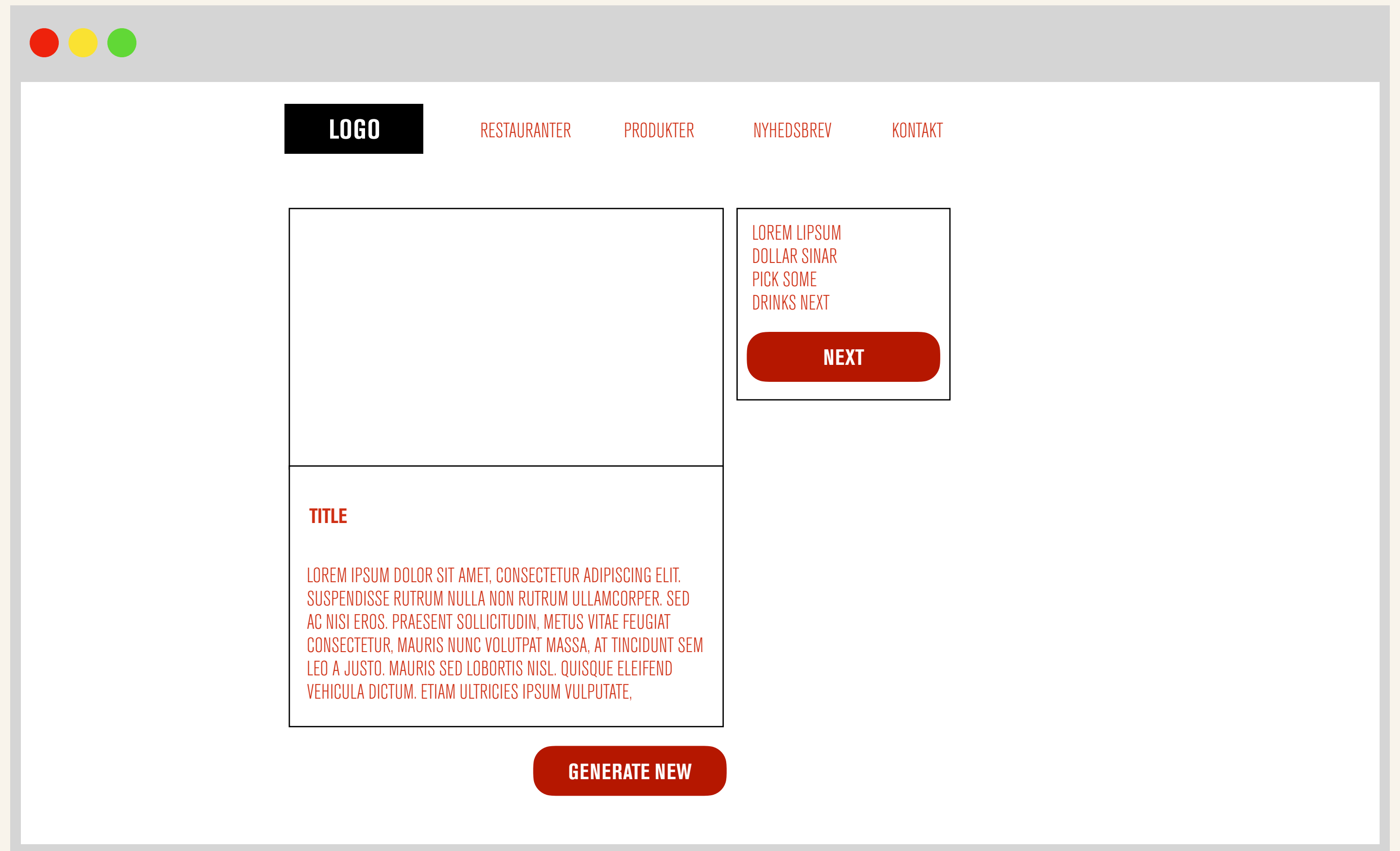
HOME SCREEN

- LOGO
- TOP MENU (NOT ACTIONABLE)
- GALLERI / SLIDER
- 1 X CONTENT BOX
- USER CAN IN “FIND YOUR ORDER” ENTER EMAIL. THIS WILL LOAD THE LOCALLY STORED DATA IF EMAIL AND DATA IS FOUND AND THEN GO2: “PICK DISH SCREEN”. THE FULL FLOW WILL NOW BE PRE-FILLED WITH THE USERS ORDER DATA
- START ORDER FLOW BOX (WILL GO2: “PICK DISH SCREEN”)



PICK DISH SCREEN

- LOAD DISHES FROM: [HTTPS://WWW.THEMEALDB.COM/API/JSON/V1/1/RANDOM.PHP](https://www.themealdb.com/api/json/v1/1/random.php)
- ONE DISH IS LOADED WHEN USER LANDS ON SCREEN
- USER CAN GENERATE A NEW DISH
- USER CAN PRESS NEXT (WILL GO2: “PICK DRINKS SCREEN”)



PICK DRINKS SCREEN

- LOAD DRINKS FROM: [HTTPS://API.PUNKAPI.COM/V2/BEERS](https://api.punkapi.com/v2/beers)
- DRINKS IS LOADED WHEN USER LANDS ON SCREEN
- USER CAN ONE OR MORE DRINKS FROM LIST (MIN 1 IS REQUIRED FOR GOING TO NEXT SCREEN)
- USER CAN PRESS NEXT (WILL GO2: “ORDER SCREEN”)

The mockup shows a web application window with a light gray header bar containing three colored circles (red, yellow, green) on the left. Below the header, the main content area has a white background. At the top of this area is a navigation bar with a black 'LOGO' button and four red text links: 'RESTAURANTER', 'PRODUKTER', 'NYHEDSBREV', and 'KONTAKT'. The main content area features a 4x2 grid of drink selection boxes. Each box contains a red checkmark and the text 'DRINK NAME'. To the right of the grid is a white box with the text 'NEXT PICK DATE AND AMOUNT' and a red 'NEXT' button.

LOGO		RESTAURANTER	PRODUKTER	NYHEDSBREV	KONTAKT
✓ DRINK NAME	DRINK NAME	NEXT PICK DATE AND AMOUNT NEXT			
DRINK NAME	DRINK NAME				
DRINK NAME	✓ DRINK NAME				
DRINK NAME	DRINK NAME				

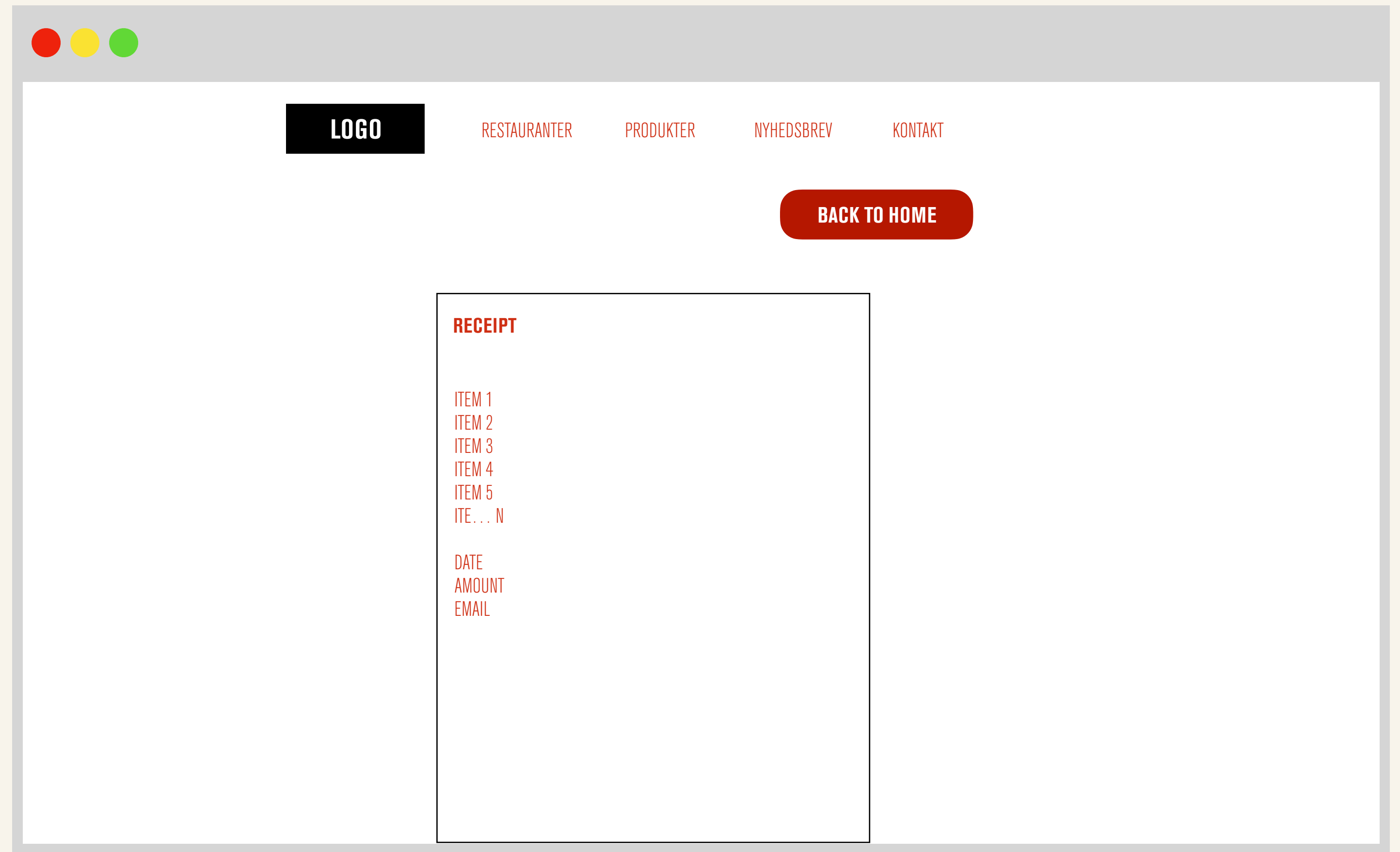
ORDER SCREEN

- USER NEEDS TO PICK DATE AND TIME FOR VISIT (MIN DATE TODAY(), RESTAURANT IS OPEN FROM 16:00 - 23:00 EVERYDAY, EXCEPT FOR WEEKENDS (SAT + SUN))
- USER SELECTED AMOUNT OF PEOPLE (MIN 1, MAX 10)
- USER ENTERS VALID EMAIL
- USER CAN PRESS NEXT (WILL GO2: "RECEIPT SCREEN")
- IF FLOW STARTED WITH PRE-FILLED DATA, BUTTON SHOULD SAY "UPDATE ORDER"

The mockup shows a web browser window with a grey title bar containing three colored circles (red, yellow, green). The main content area is white and contains a navigation bar at the top with a black 'LOGO' button and four red text links: 'RESTAURANTER', 'PRODUKTER', 'NYHEDSBREV', and 'KONTAKT'. Below the navigation bar is a large white box with a black border, titled 'ORDER HEADER' in red. Inside this box, there are two main sections. The left section is titled 'PICK DATE AND TIME' in red and contains a black calendar icon with a white grid. The right section is titled 'SELECT AMOUNT OF PEOPLE' in red and contains a black left arrow, a large red number '1', and a black right arrow. Below these sections is a red text label 'ENTER EMAIL' followed by a white text input field. At the bottom right of the white box is a red rounded rectangle button with the white text 'ORDER'.

RECEIPT SCREEN

- RECEIPT SHOWN ON SCREEN WITH ITEM ADDED DURING THE FLOW
- ALL DATA WILL NOW BE STORED LOCALLY
- USER CAN PRESS NEXT (WILL GO2: "HOME")



DESIGN

STYLE GUIDE

- PRIMARY COLOR: #BA2329
- SECONDARY COLOR: #007DDB
- FONT: HELVETICA NEUE
- LOGO: [HTTPS://
WWW.FLATICON.COM/FREE-
ICON/BEACH_1239114](https://www.flaticon.com/free-icon/beach_1239114)

