



Formação Power Bi Analyst

Desafio de projeto Dio

Sales Report

Selecione a Data

01/09/2013

01/12/2014



118,73 Mi

Total de Vendas

1 Mi

Unidades Vendidas

9,21 Mi

Descontos Total

9,21 Mi

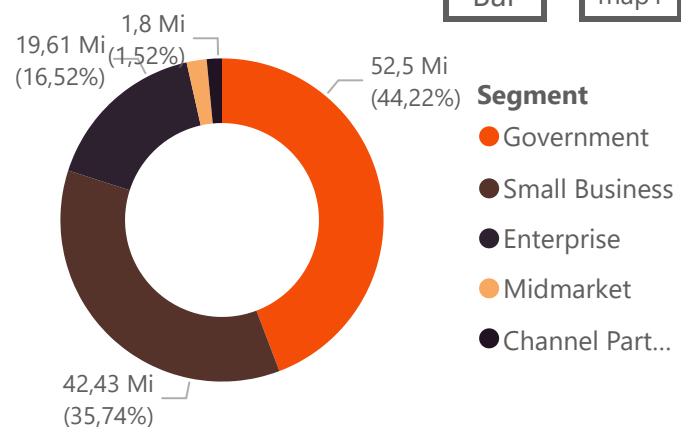
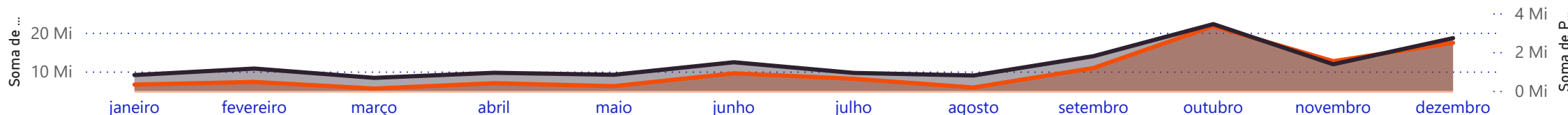
Descontos Total

101,83 Mi

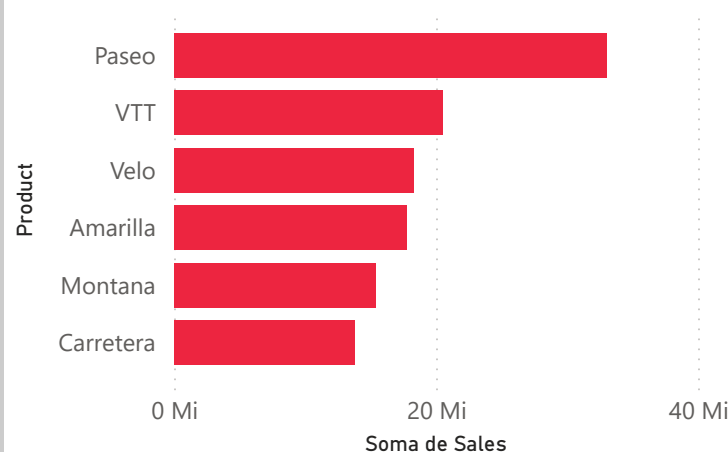
Soma de COGS

Soma de Sales e Soma de Profit por Mês

● Soma de Sales ● Soma de Profit



Soma de Sales por Product



Soma de Sales por Country - maps

