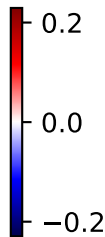
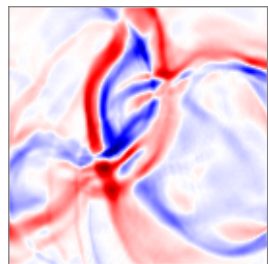
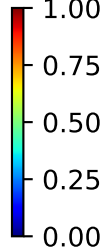



Problem: rtc, Wavespeed: grf_anisotropic

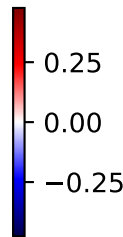
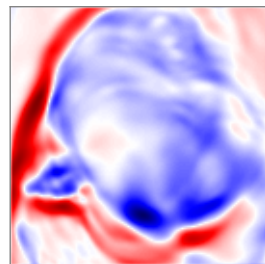
in-distri input



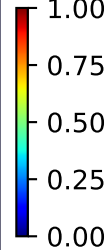

in-distri target



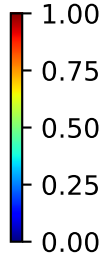
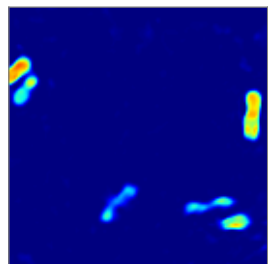
out-of-distri input



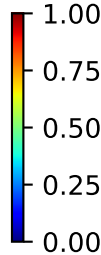
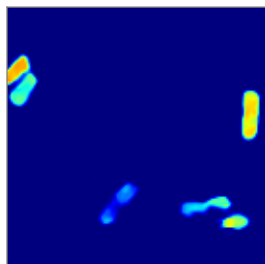
out-of-distri target



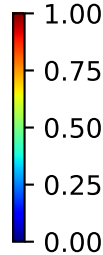

in_dist_fno-depth-4



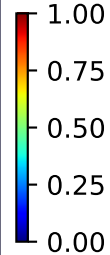

in_dist_fno-depth-8



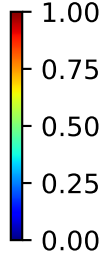
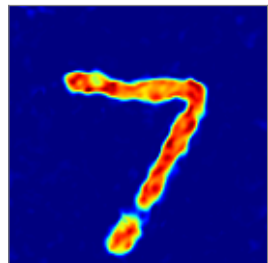
in_dist_unet-ch-32



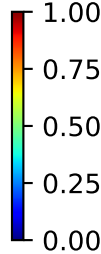
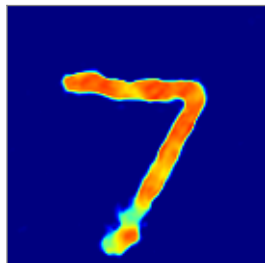
in_dist_unet-ch-64



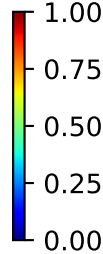

ood_fno-depth-4



ood_fno-depth-8



ood_unet-ch-32



ood_unet-ch-64

