


\$10.23M
revenue

\$104.47
Average of adr

367.78K
Total_nights

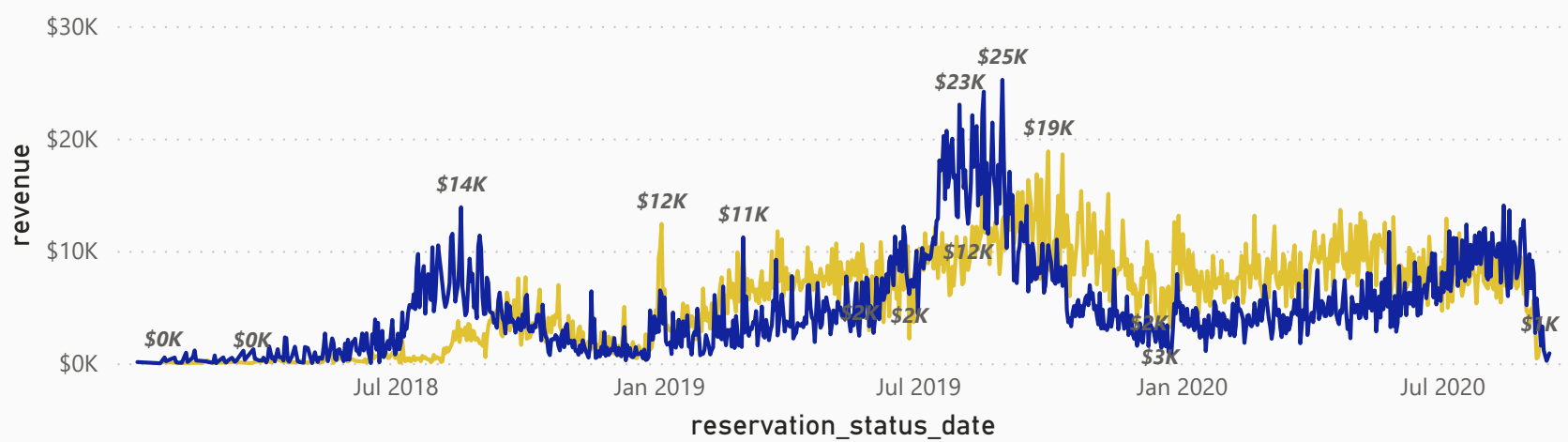
25.81%
Average of Discount

8692
Parking Lot



revenue by reservation_status_date and hotel

hotel ● City Hotel ● Resort Hotel



Hotel ▾

All ▾

Country ▾

All ▾

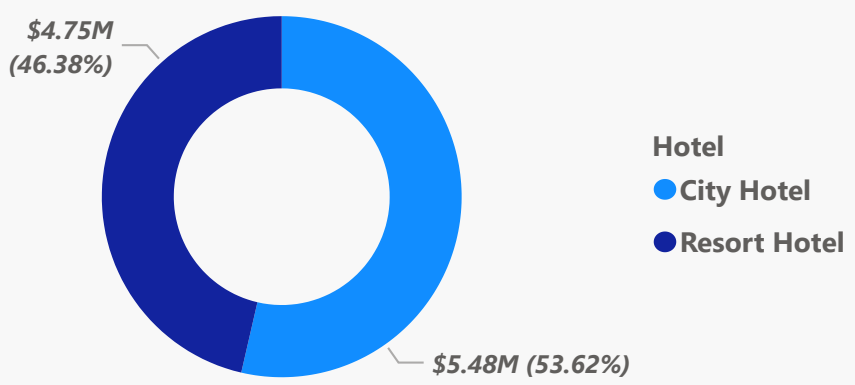
1/2/2018



9/14/2020



Revenue by Hotel



Year	revenue	required_car_parking_spaces	Parking Lot(%)
2018	\$1,227,653.51	1283	2.49%
City Hotel	\$425,283.06	185	0.95%
Resort Hotel	\$802,370.46	1098	3.43%
2019	\$5,490,161.46	5161	2.50%
City Hotel	\$3,035,949.01	1384	1.29%
Resort Hotel	\$2,454,212.44	3777	3.80%
2020	\$3,512,222.13	2248	2.05%
City Hotel	\$2,023,758.28	532	0.88%
Resort Hotel	\$1,488,463.84	1716	3.51%
Total	\$10,230,037.09	8692	2.36%