

BRUCE WAYNE

Amazing tag line that makes HR managers want to hire you immediately.
The tag line is aligned with the bottom of the picture to the right, so if you have multiple lines it fills the space to your name from the bottom. You might want to introduce manual line breaks to make this look nicer then simply filling up the lines.



CONTACT

 mail@mailprovider.com
 +49 123 456789
 Bat Cave 1, 12345 Gotham City
 Website
 @RealBatman
 Bruce Wayne
 0000-0000-0000-0000
 NASA/ADS publication list

SKILLS

Programming

Python 
Bash 
LaTeX 

Operating Systems

Linux 
MacOS 
Windows 

Software & Tools

Visualisation 
Data handling/analysis 
Docker 
Office 

Another skill subsection header

You can also put simply text here without the dots.


Languages

German 
English 
French 

CERTIFICATES

AWS certified cloud practitioner

AWARDS

 *Sexiest super hero alive*
Super hero academy, 2016

ABOUT THIS TEMPLATE

Section are set in bold face. An optional parameter of \section takes a symbol to add in front of the text. This option is used in the jobs and education sections below.

WORK HISTORY

Job title

Really long name of some employer I used to work for
Division within the really long employer name

 Date from – Date to  City

- Optional:
- Details about your job

Job title


Employer
Division

 Date

PROJECTS

Fighting the Joker

Funded by Gotham City Super Hero Department

 Jan 2018 – Dez 2021

Another Project

Funded by Gotham City

 Sometime

And another one



Funded by Gotham City

 Sometime

SOME SECTION




Some event in the highlightbar

Details

-  Date
-  Location

REFERENZEN

Prof. Dr. Important Guy

-  Job title
Your really long former employer whose name is too long for one line
-  email@example.com
-  Address Line 1
Address line two


EDUCATION

Master of Superheros

University of Superheros

-  Date
-  Gotham City

WHEEL CHART



ANOTHER SECTION

This page uses the page style highlightmain which shows the highlight bar (gray) and the main part (white background) but omits the header. The default page style is headerhighlightmain with all three elements. If you don't want header, nor highlight bar, use page style `\pagestyle{empty}`. Neither main, nor highlight bar must be filled to make this template work. It is possible to use a page style with the highlight bar but leave it empty by setting an empty highlightbar `\highlightbar{}`.

Subsection 1

Demonstrate subsections.

Subsection 2


Subsection are also bold face but a smaller font then section. They also omit the rule.



PUBLICATIONS

Demonstrate what an `\pagestyle{empty}` page looks like. Also show off the macros for publications that uses small icons for authors, date, journal and links.

Achieving a good looking spacing can be tricky. For empty pagestyles where the full width is available use `\pubforcefullwidth` to force the publication list to take up all the available space. The (relative) lengths reserved for date, journal and links can be set with the parameters `\pubdatelength`, `\pubjournallength` and `\publinklength` as in `\setlength{\pubdatelength}{0.15\linewidth}`.

Fighting Criminals All Around the World

 **B. Wayne**, S. Man, C. America, T. Thing

 2020  The Superhero Journal Vol. 1, Issue 1, id.1

 [ADS](#), [arXiv](#)