

SALES FINANCES ANALYSIS



770

Transactions



\$145M

Gross Sales



\$134M

Net Sales



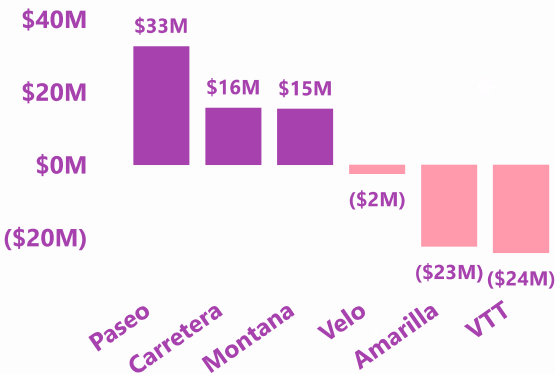
\$14M

Total Profit

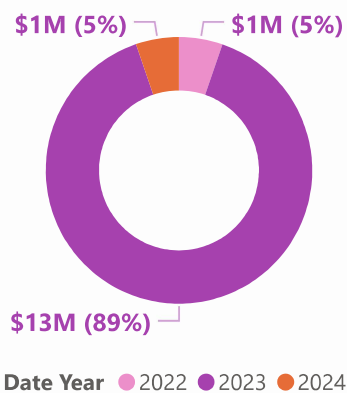
Countries

All

Profit by Product

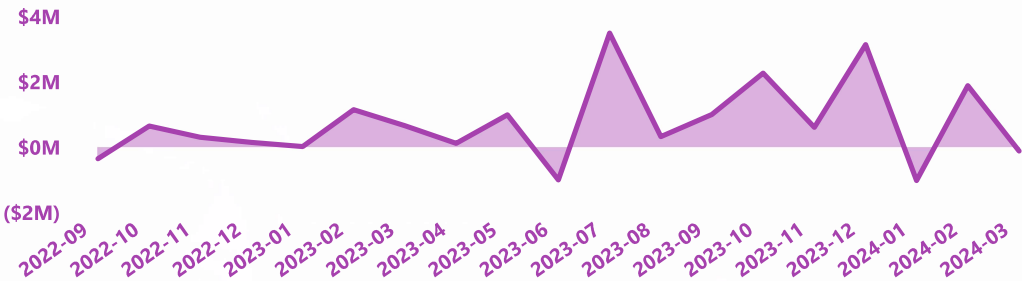


Profit by Year



Date Year 2022 2023 2024

Profit by Month Year



\$120M

Total COGS



\$11M

Total Total

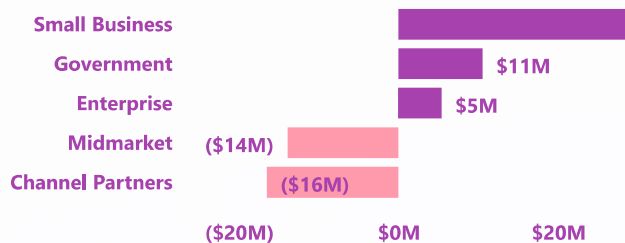


\$1.25M

Total Unit

Canada contributed more to total profit.\$3 863 979 . where as the lowest performing country is France with \$1 693 308. Segment Government has the highest net sales and the highest sales generated by the product Paseo

Profit by Segment



Profit by Discount Band

