

## Pokemon Abilities Analysis

Legendary

All

Name

All

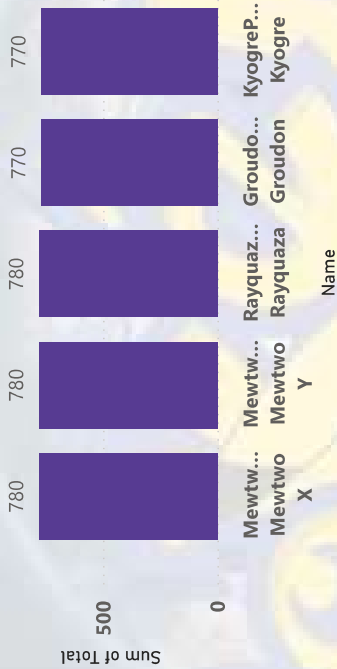
Type 1

All

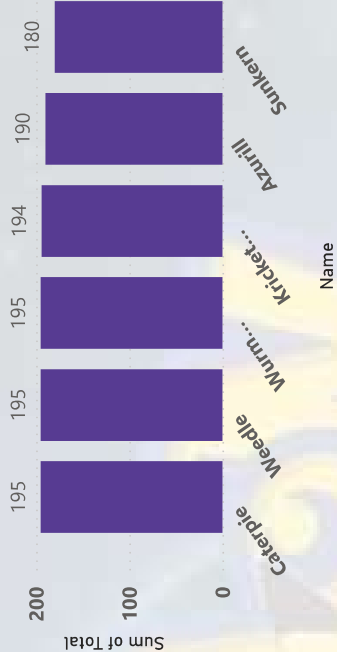
## Count of pokemon type

Water	112	Normal	98	Grass	70	Bug	69
Psychic	57	Rock	44	Dark	31	Poison	28
Fire	52	Dragon		Fight...	27	Steel	27
Electric	44	Ghost		Ice	24	Fairy	17
		Ground					


## Top 5 Strongest Pokemon by 'Total' Abilities



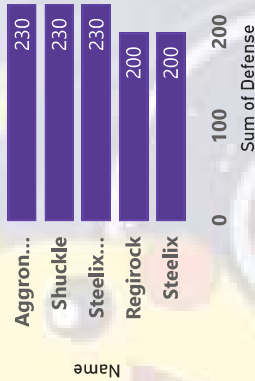
## Top 5 Weakest Pokemon by 'Total' Abilities



## Top 5 Highest Attack



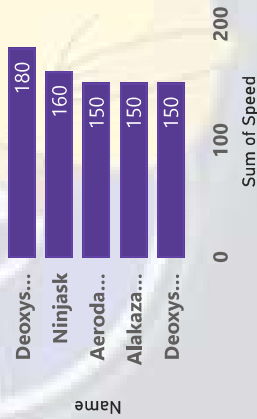
## Top 5 Highest Defense




## Top 5 Highest HP



## Top 5 Highest Speed



## Top 5 Highest Special Attack



## Top 5 Highest Special Defense

