

Zepto

At Your Door in 10
Minutes



2025

January
February



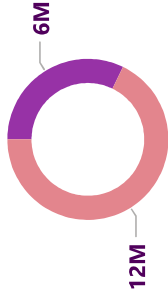
Top
Category
Grocery



Sales
Growth
Rate
110.47%



Monthly Sales Performance



January February

3M

Total_inventory

51

Total_items

18M

Sales

10K

Total_deliveres_orders

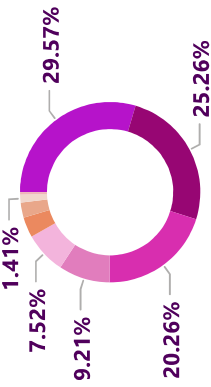
ActualDelivery_d...

Sales

Total_items

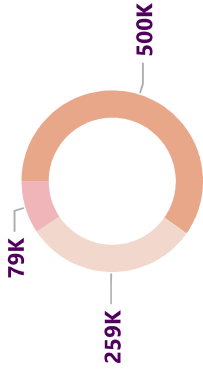
Brand

Average Sales For Each Category



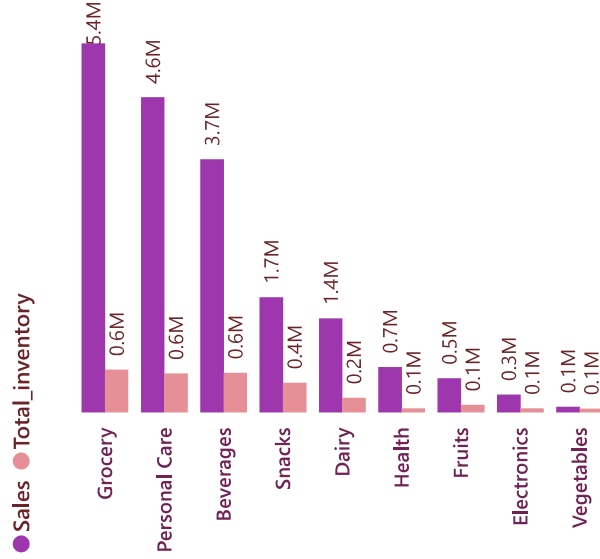
Grocery Personal Care Beverages Snacks Dairy

Bottom 3 Sales Category



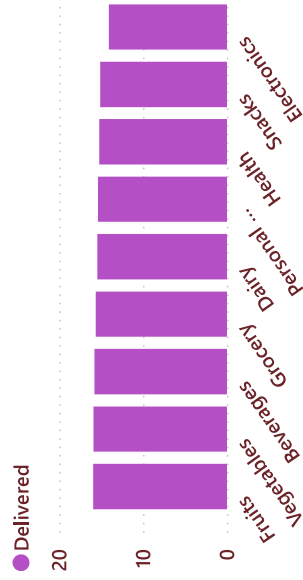
Fruits Electronics Vegetables

sales vs Inventory comparison



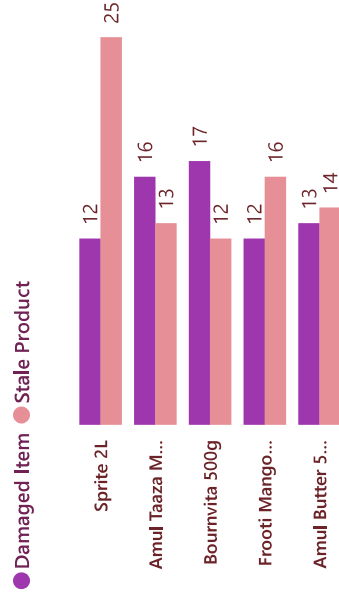
Sales Total Inventory

Average Delivery Time vs Order Status



Delivered

Top 5 Most Returned Products



Damaged Item Stale Product



Brand

All



Order_time(Hour)

Last

1

Select



No filters applied