

# Credit Card Transaction Report

Q4

Q3

Q2

Q1

Week\_Start\_Date

All

Revenue

55M

Total Interest

45M

Amount

8M

Count

656K

Card\_Category Sum of Revenue Sum of Total\_Trans\_Amt Sum of Interest\_Earned

Blue 46139398 36957875 6495888

Gold 2454072 2024078 373784

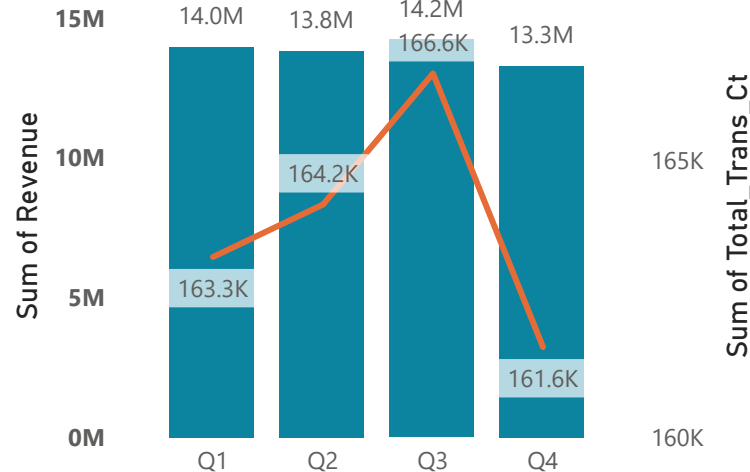
Platinum 1135608 953314 161629

Silver 5586332 4586746 812081

Total 55315410 44522013 7843382

## QTR Revenue and total trans. count

Sum of Revenue Sum of Total\_Trans\_Ct



F

M

Medium

Low

High

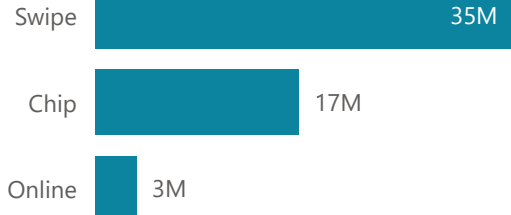
Silver

Blue

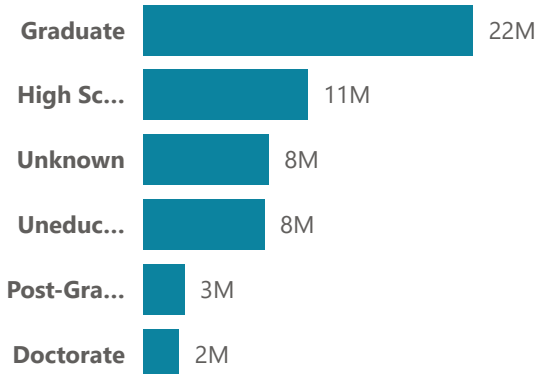
Gold

Plati...

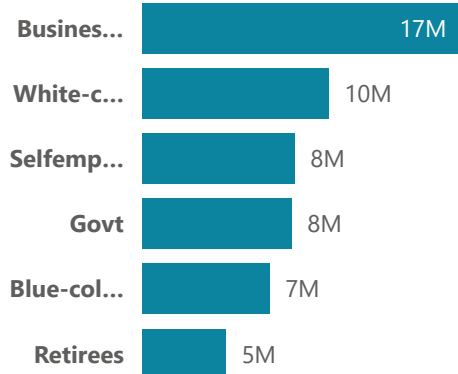
## Sum of Revenue by Use\_Chip



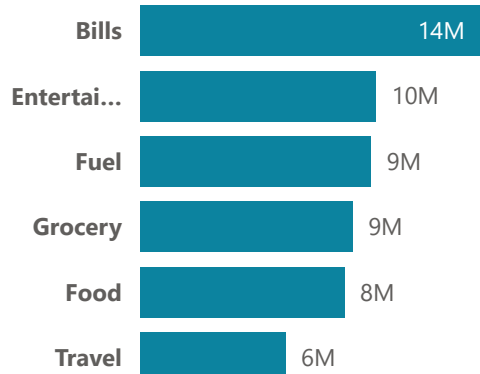
## Sum of Revenue by Education\_Level



## Sum of Revenue by Customer\_Job



## Revenue by Expenditure\_type



## Sum of Revenue by Card\_Category

