

Sensors & Connectors

File: sensors.kicad_sch

Power Rails

File: power.kicad_sch

Fan Channels

File: fan_channels.kicad_sch

Fanpico firmware reference PCB.



Timo Kokkonen <tjko@iki.fi>

Sheet: /

File: fanpico.kicad_sch

Title: FanPico-0200 v1.0

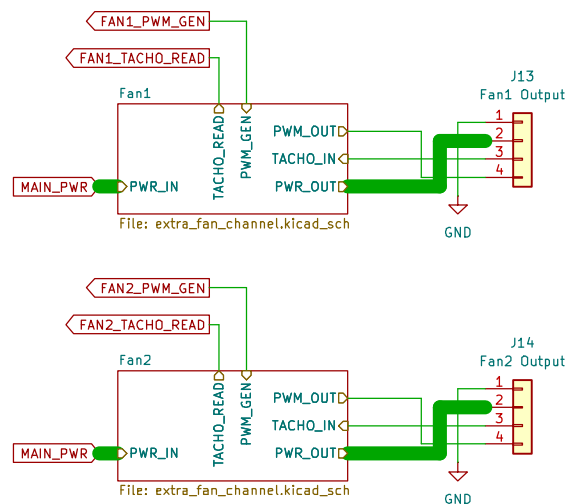
Size: A4 Date: 2025-10-09

KiCad E.D.A. 8.0.9

Rev:

Id: 1/6

Fan Channels



Fanpico firmware reference PCB.

Timo Kokkonen <tjko@iki.fi>

Sheet: /Fan Channels/

File: fan_channels.kicad_sch

Title: FanPico-0200 v1.0

Size: A4

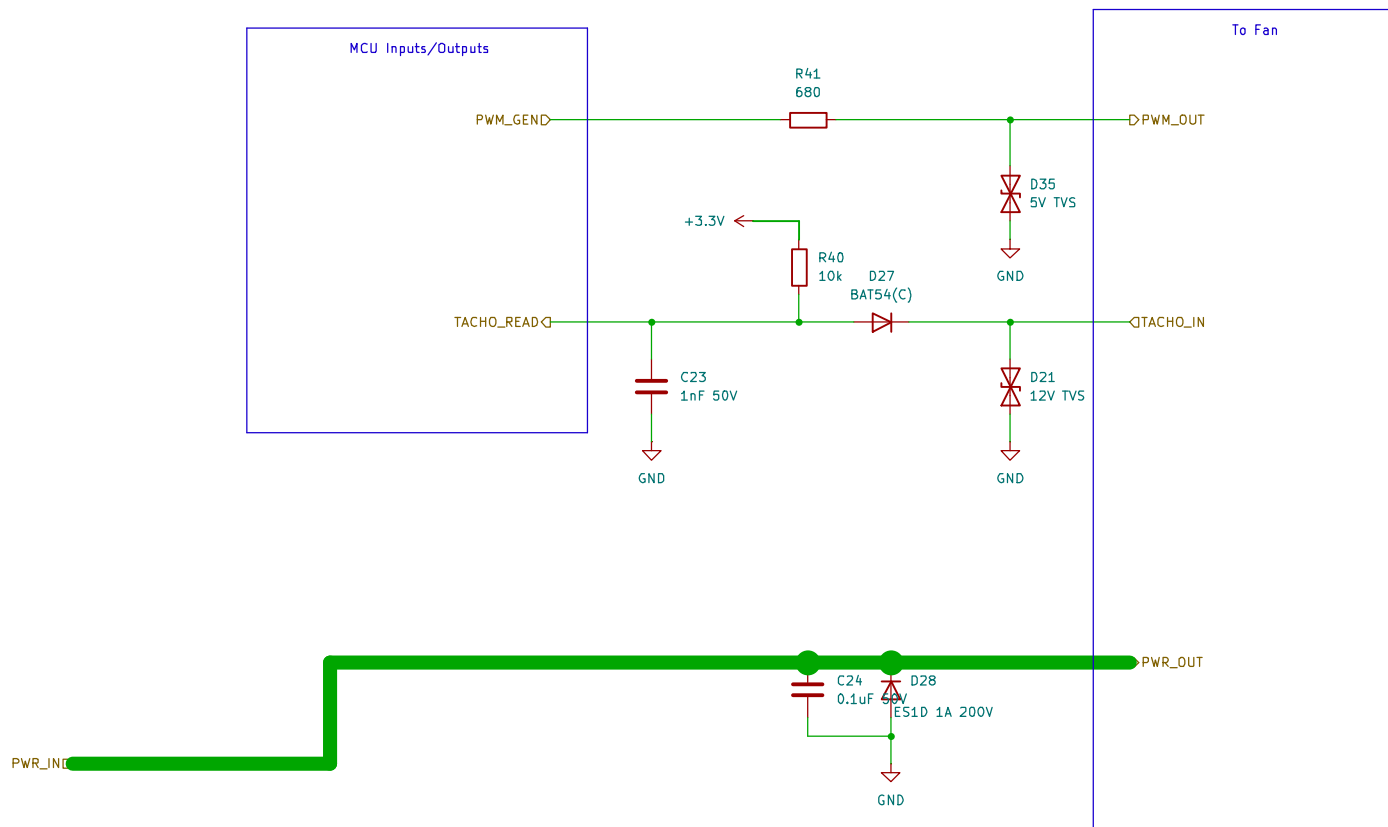
Date: 2025-10-09

Rev:

KiCad E.D.A. 8.0.9

Id: 2/6

(Extra) Fan Channel: Fan1



Fanpico firmware reference PCB.

Timo Kokkonen <tjko@iki.fi>

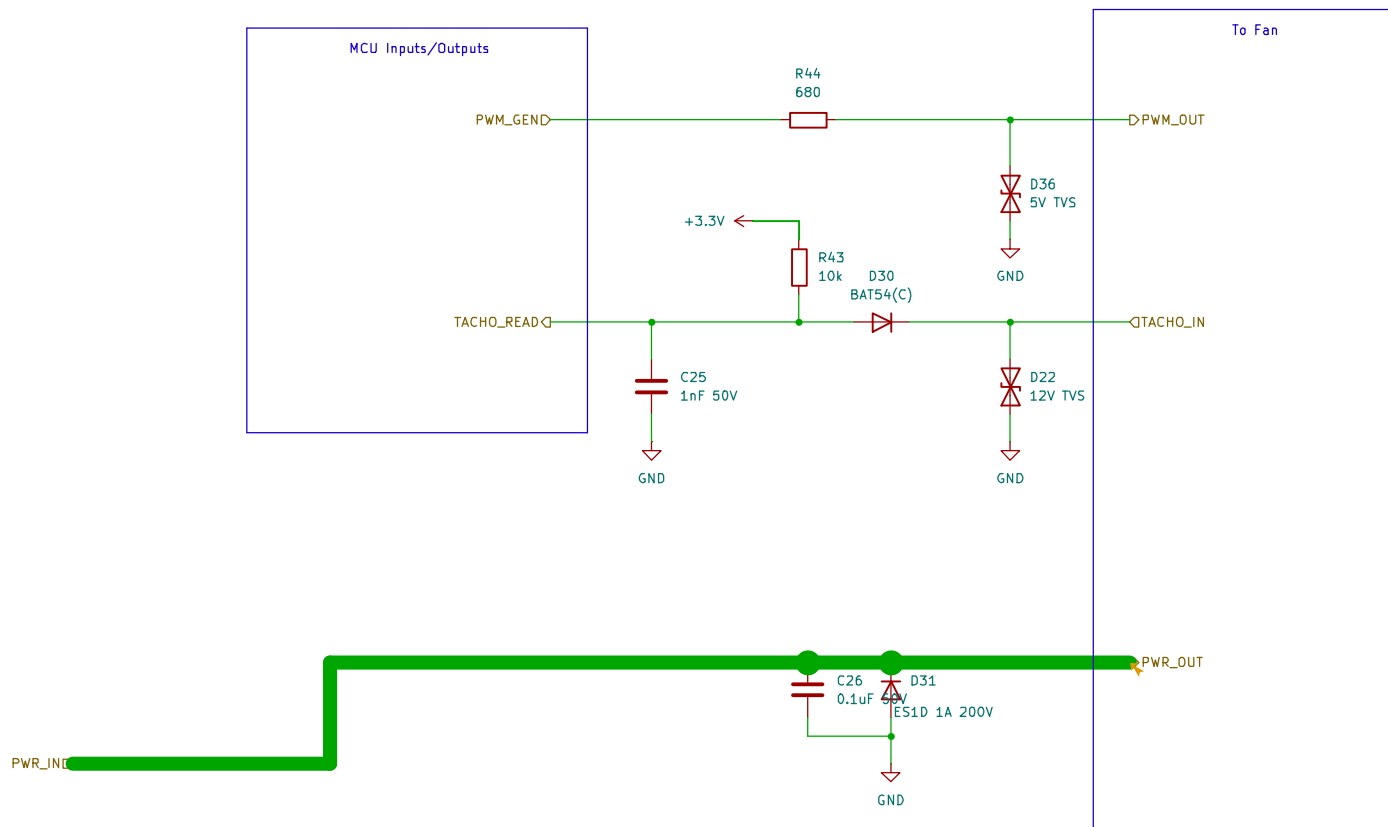
Sheet: /Fan Channels/Fan1/
File: extra_fan_channel.kicad_sch

Title: FanPico-0200 v1.0

Size: A4 Date: 2025-10-09
KiCad E.D.A. 8.0.9

Rev:
Id: 5/6

(Extra) Fan Channel: Fan2



Fanpico firmware reference PCB.

Timo Kokkonen <tjko@iki.fi>

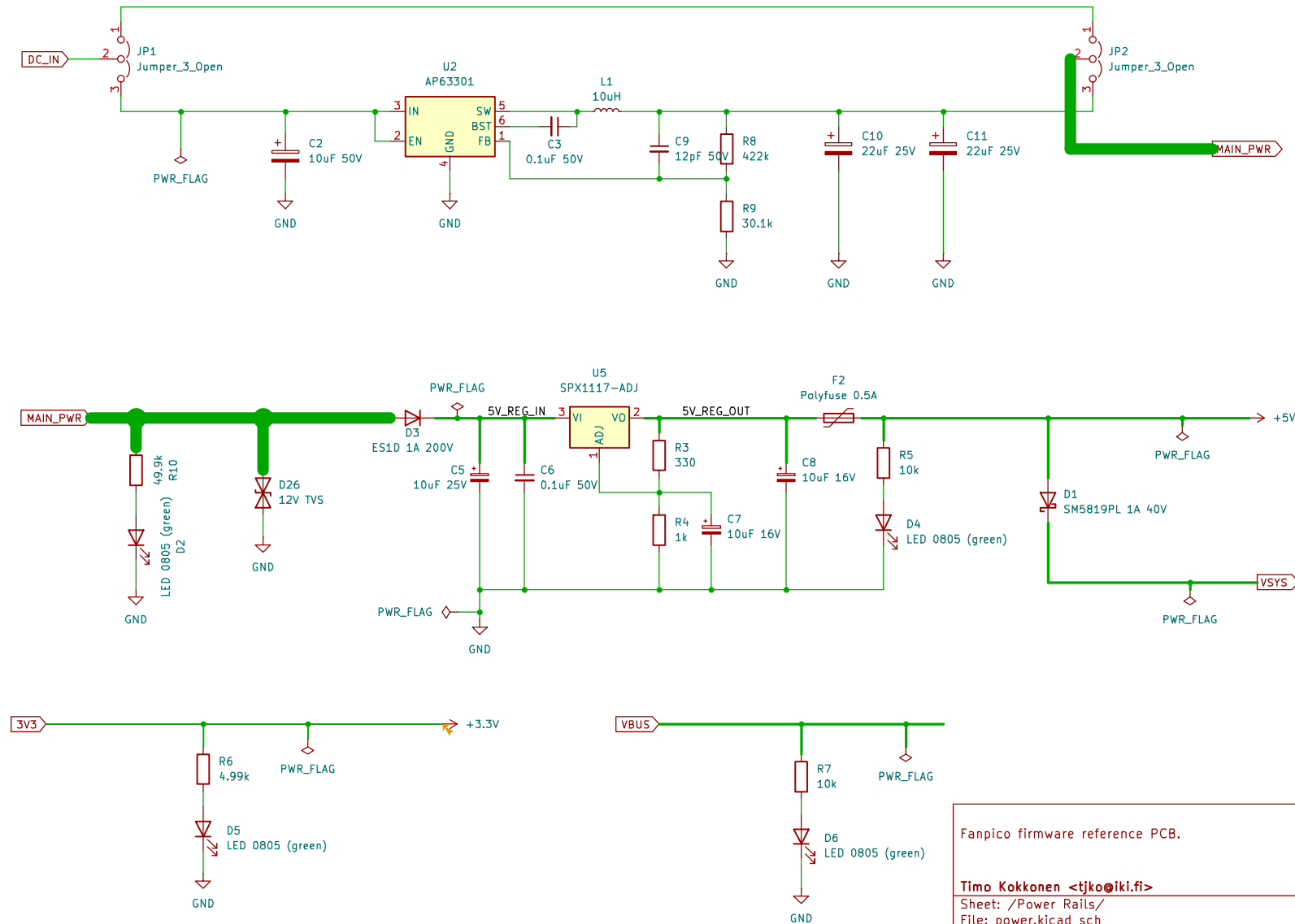
Sheet: /Fan Channels/Fan2/
File: extra_fan_channel.kicad_sch

Title: FanPico-0200 v1.0

Size: A4 Date: 2025-10-09
KiCad E.D.A. 8.0.9

Rev:
Id: 6/6

Power Rails



Fanpico firmware reference PCB.

Timo Kokkonen <tjko@iki.fi>

Sheet: /Power Rails/

File: power.kicad_sch

Title: FanPico-0200 v1.0

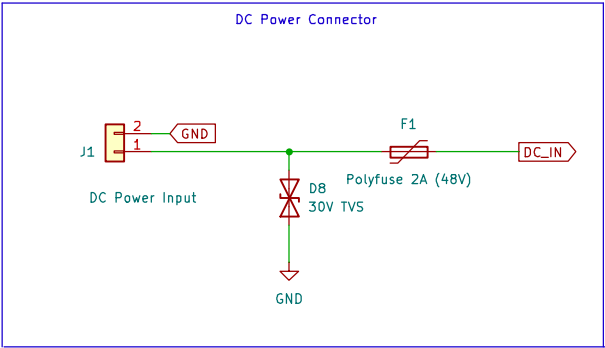

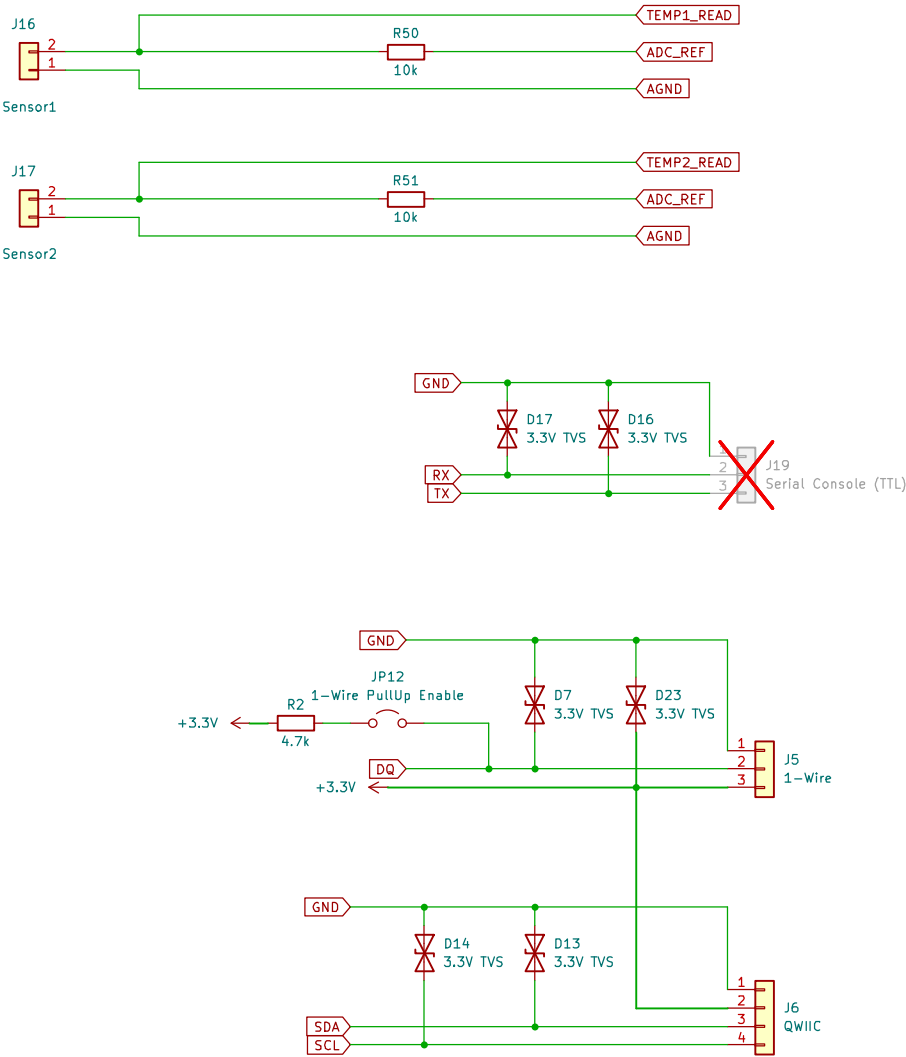
Size: A4 Date: 2025-10-09

KiCad E.D.A. 8.0.9

Rev:

Id: 7/6

Connectors / Sensors



Fanpico firmware reference PCB.

Timo Kokkonen <tjko@iki.fi>

Sheet: /Sensors & Connectors/
File: sensors.kicad_sch

Title: FanPico-0200 v1.0

Size: A4 Date: 2025-10-09
KiCad E.D.A. 8.0.9

Rev:
Id: 8/6