



HR EMPLOYEE ANALYSIS

Total Employees	Avg. Pay Rate	Sick Leave	Holiday Leave	Avg. Duration
-----------------	---------------	------------	---------------	---------------

290

Total Employees

206

Men

84

Women

13K

Available Sick Leave Hrs

15K

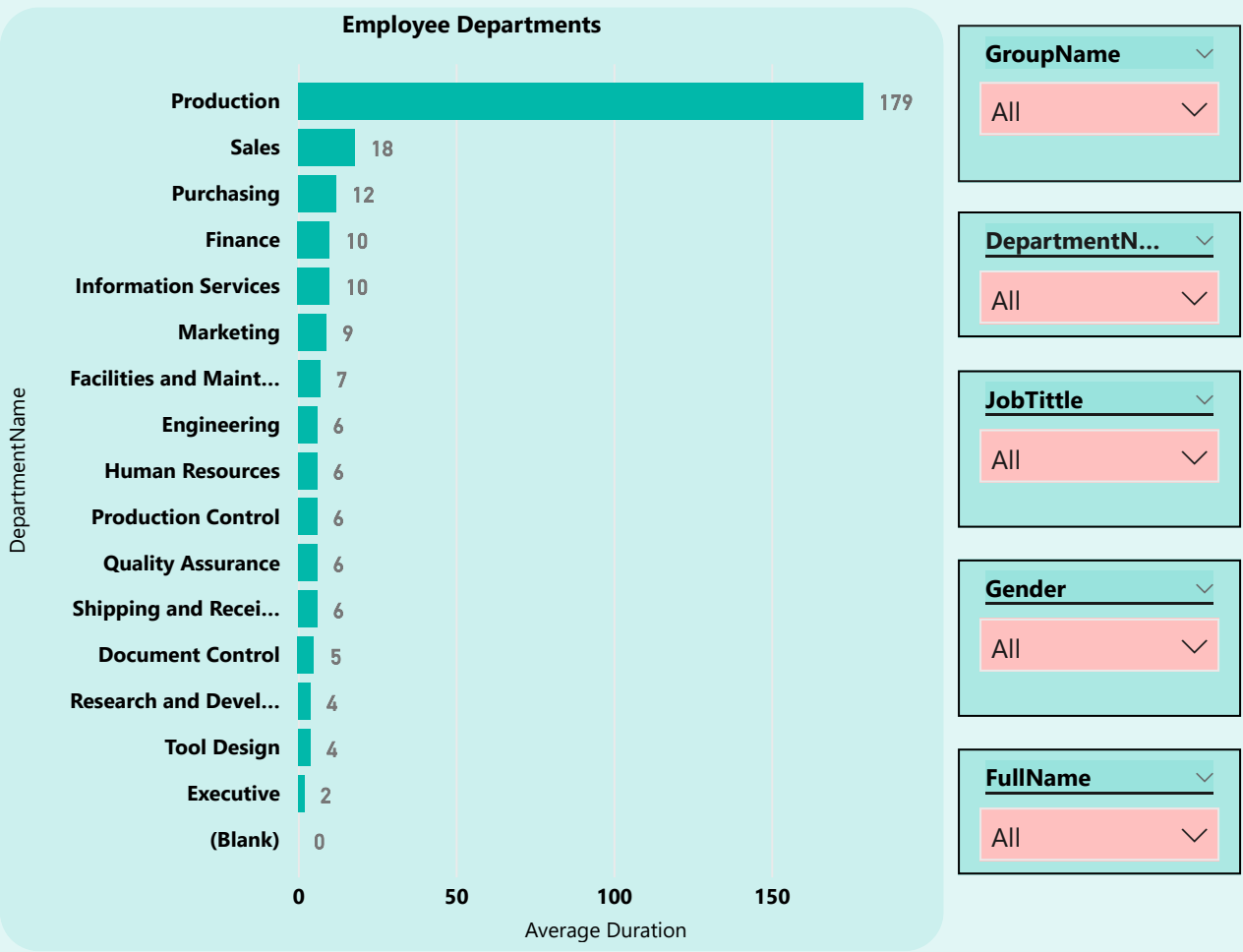
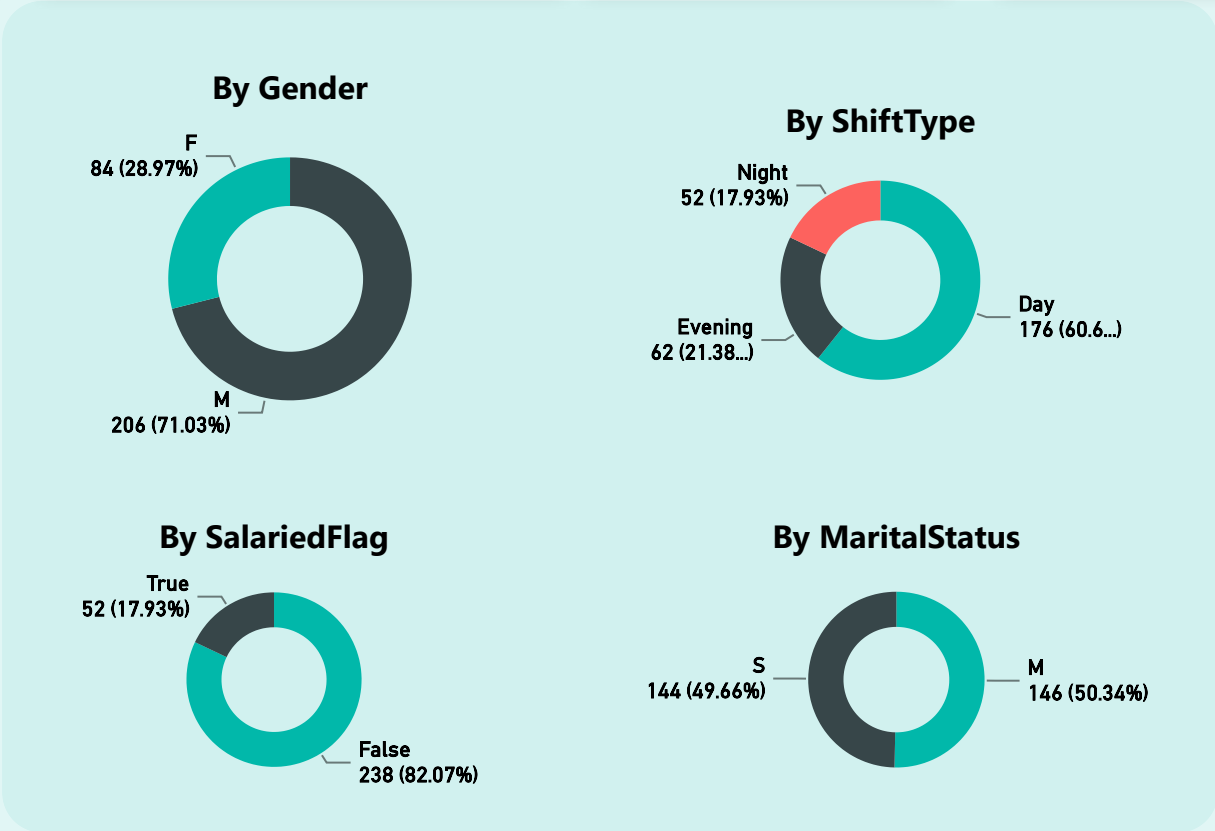
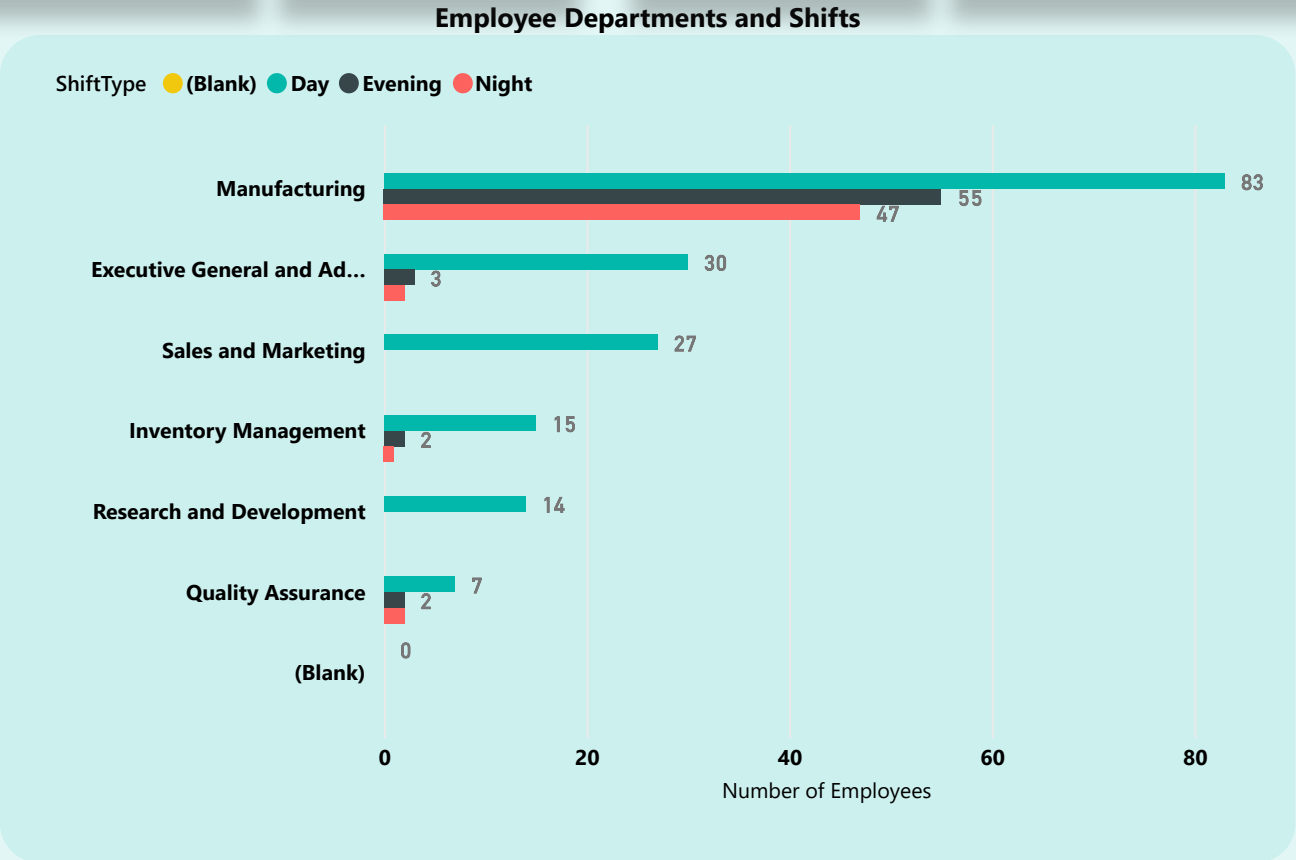
Available Holiday Leave Hrs

\$18.19

Avg. Pay Rate

4.98

Avg. Duration



Employee Details Table

ID	Group	Name	Department	Position	Gender	PayRate	Age	VacationHours	Years with Company	ShiftType	SickLeaveHours
28	Executive General and Administration	Ashvini Sharma	Information Services	Network Administrator	M	\$32.45	37	70	6	Evening	55
30	Executive General and Administration	Paula Barreto de Mattos	Human Resources	Human Resources Manager	F	\$27.14	38	54	6	Day	47
42	Executive General and Administration	Jean Trenary	Information Services	Information Services Manager	F	\$50.48	39	65	6	Day	52
47	Executive General and Administration	Willis Johnson	Human Resources	Recruiter	M	\$18.27	36	49	6	Day	44
49	Executive General and Administration	Christian Kleinerman	Facilities and Maintenance	Maintenance Supervisor	M	\$20.43	38	92	6	Day	66
59	Executive General and Administration	Deborah Poe	Finance	Accounts Receivable Specialist	F	\$19.00	38	60	6	Day	50
66	Executive General and Administration	Janaina Bueno	Information Services	Application Specialist	F	\$27.40	29	71	6	Day	55
70	Executive General and Administration	Mindy Martin	Human Resources	Benefits Specialist	F	\$16.59	30	51	6	Day	45
71	Executive General and Administration	Wendy Kahn	Finance	Finance Manager	F	\$43.27	30	55	6	Day	47
82	Executive General and Administration	Vidur Luthra	Human Resources	Recruiter	M	\$18.27	30	50	5	Day	45
94	Executive General and Administration	Candy Spoon	Finance	Accounts Receivable Specialist	F	\$19.00	38	61	5	Day	50
102	Executive General and Administration	Dan Bacon	Information Services	Application Specialist	M	\$27.40	33	72	5	Day	56
103	Executive General and Administration	David Barber	Finance	Assistant to the Chief Financial Officer	M	\$13.46	50	56	5	Day	48

Total Employees by AGE

