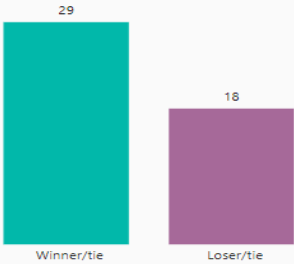
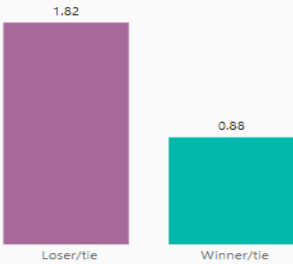


DASHBOARD

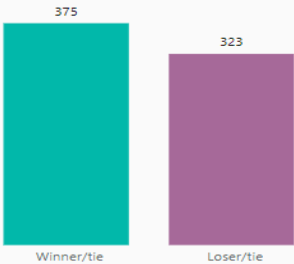
Average Points by Results



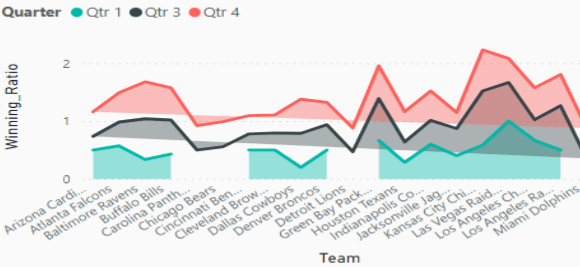
Average Turnover by Results



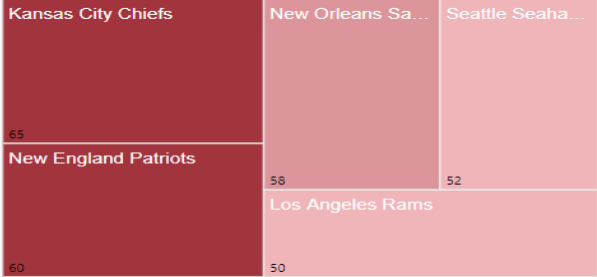
Average Yards by Results



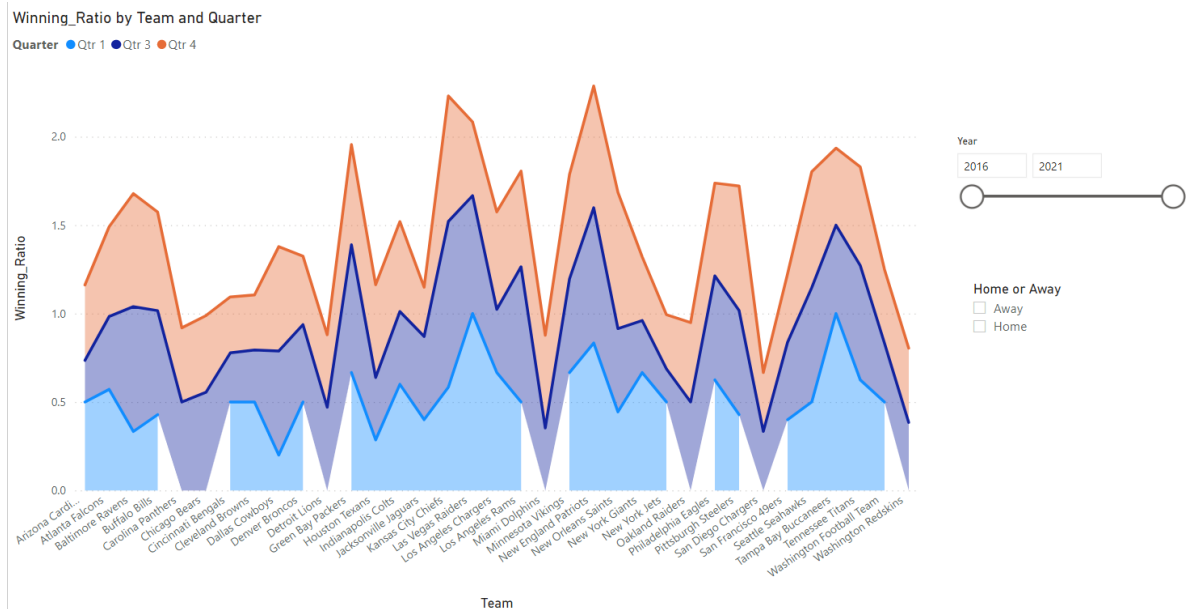
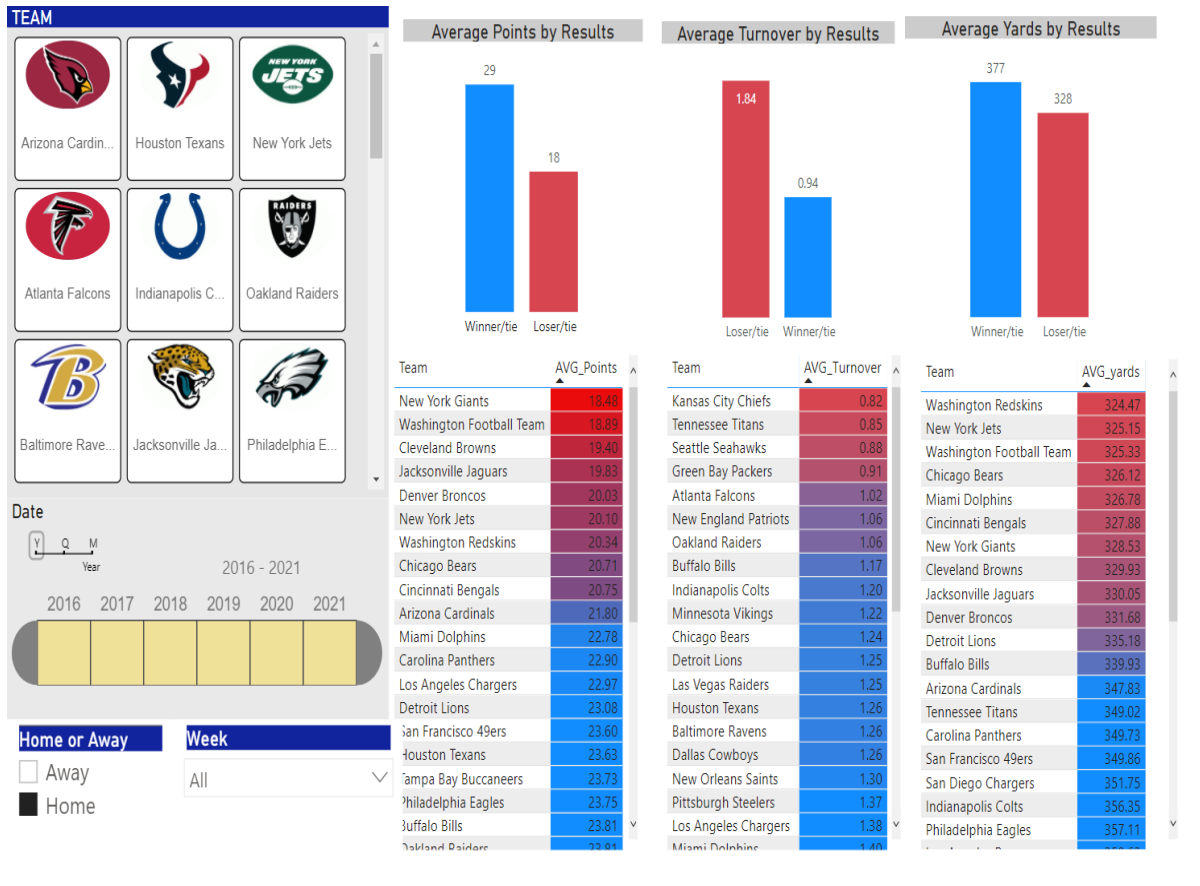
Winning_Ratio
BY TEAM, QUARTER

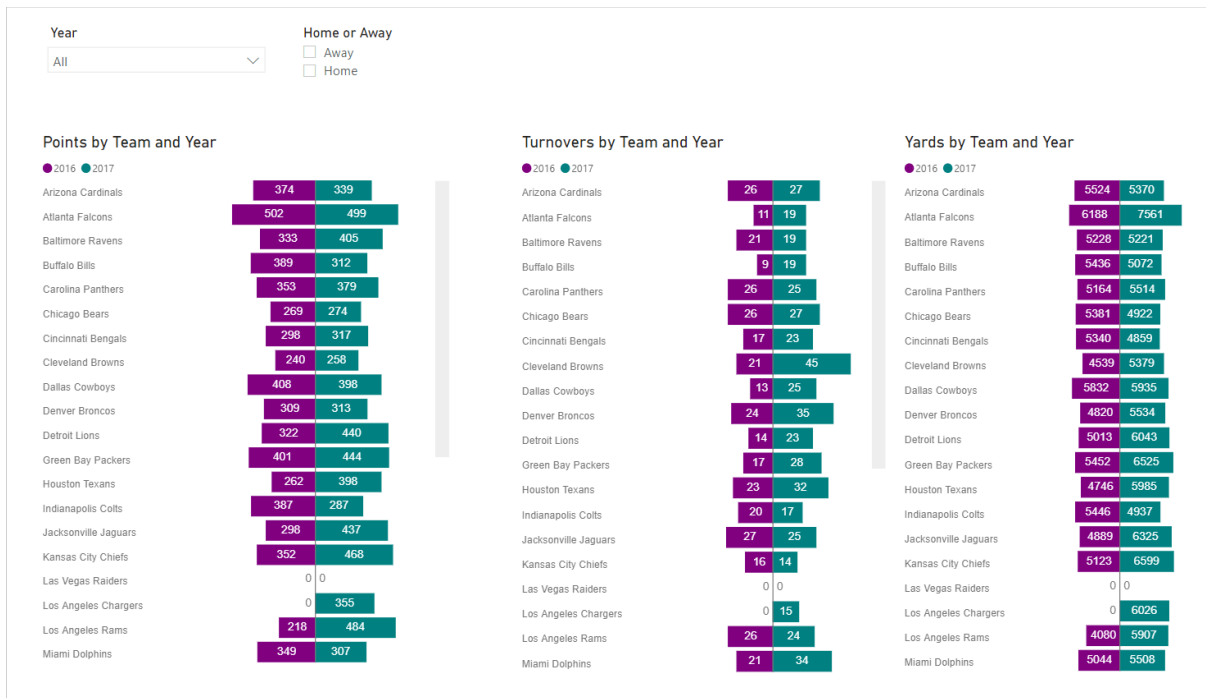



Top 5 Teams by Games Won



REPORT TABS







Teams

All

Year

All

Total Games

2674

Top 5 Teams by Games Won

Kansas City Chiefs

65

New England P...

60

New Orleans S...

58

Seattle Seahawks

52

Los Angeles Rams

50

Team	Played	Won	Draw	Lost	PF	PA	PDiff
Arizona Cardinals	80	37	1	42	1709	1877	-168
Atlanta Falcons	85	42	3	40	2228	2107	121
Baltimore Ravens	84	46	1	37	2178	1869	309
Buffalo Bills	85	38	1	46	1875	2039	-164
Carolina Panthers	81	35	2	44	1824	1895	-71
Chicago Bears	82	36	1	45	1640	1807	-167
Cincinnati Bengals	80	30	3	47	1573	1692	-119
Cleveland Browns	82	30	3	49	1665	2019	-354
Dallas Cowboys	83	47	1	35	2020	1865	155
Denver Broncos	80	30	2	48	1556	1770	-214
Detroit Lions	81	37	2	42	1804	1861	-57
Green Bay Packers	87	49	1	37	2212	2108	104
Houston Texans	85	41	2	42	1884	1971	-87
Indianapolis Colts	83	40	4	39	1977	1939	38
Jacksonville Jaguars	83	32	0	51	1661	2022	-361
Kansas City Chiefs	90	65	0	25	2578	1994	584
Las Vegas Raiders	16	7	0	9	434	433	1
Los Angeles Chargers	66	29	1	36	1555	1608	-53
Los Angeles Rams	86	50	1	35	2115	1941	174
Miami Dolphins	81	35	3	43	1685	1995	-310
Minnesota Vikings	84	43	3	38	1978	1931	47
New England Patriots	90	60	2	28	2381	1833	548

Date	Opposing Team	Score	Result
09/08/2016	Carolina Panthers	21-20	W
09/08/2016	Denver Broncos	20-21	L
09/11/2016	Arizona Cardinals	23-21	W
09/11/2016	Atlanta Falcons	31-24	W
09/11/2016	Baltimore Ravens	7-13	L
09/11/2016	Buffalo Bills	13-7	W
09/11/2016	Chicago Bears	23-14	W
09/11/2016	Cincinnati Bengals	22-23	L
09/11/2016	Cleveland Browns	29-10	W
09/11/2016	Dallas Cowboys	20-19	W
09/11/2016	Detroit Lions	35-39	L
09/11/2016	Green Bay Packers	23-27	L
09/11/2016	Houston Texans	14-23	L
09/11/2016	Indianapolis Colts	39-35	W
09/11/2016	Jacksonville Jaguars	27-23	W
09/11/2016	Kansas City Chiefs	27-33	L
09/11/2016	Miami Dolphins	12-10	W
09/11/2016	Minnesota Vikings	16-25	L
09/11/2016	New England Patriots	21-23	L
09/11/2016	New Orleans Saints	35-34	W
09/11/2016	New York Giants	19-20	L
09/11/2016	New York Jets	23-22	W
09/11/2016	Oakland Raiders	34-35	L
09/11/2016	Philadelphia Eagles	10-29	L
09/11/2016	San Diego Chargers	33-27	W
09/11/2016	Seattle Seahawks	10-12	L
09/11/2016	Tampa Bay Buccaneers	24-31	L