

ConferIT

Korec, Horecky, Pavlu

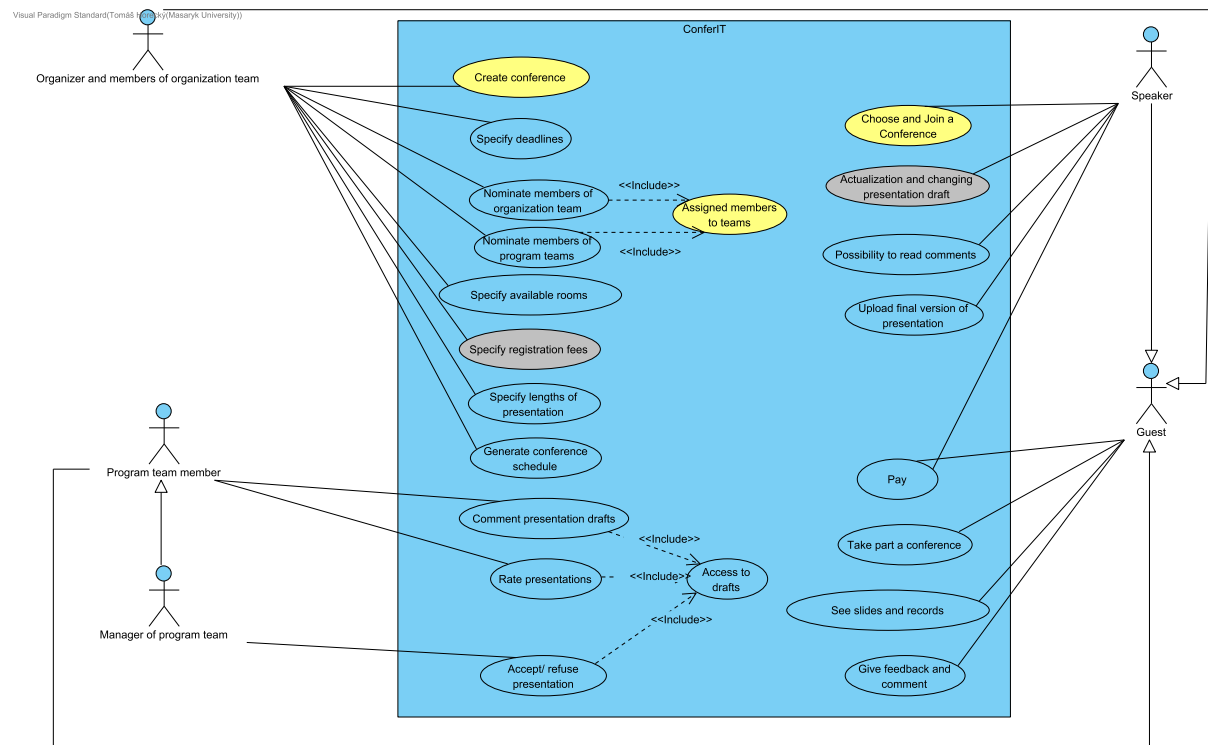
Table of Contents

Use Case Diagram.....	4
Class Diagram.....	27
Specify registration fee.....	29
Upload and update a presentation draft.....	32
ERD1.....	33
ERD2.....	35
ERD3.....	37
Design class diagram.....	39
Presentation - State Machine Diagram.....	42

Table of Figures

Use Case Diagram.....	4
Class Diagram.....	27
Specify registration fee.....	29
Upload and update a presentation draft.....	32
ERD1.....	33
ERD2.....	35
ERD3.....	37
Design class diagram.....	39
Presentation - State Machine Diagram.....	42

Use Case Diagram



Summary

Name	Description										
Organizer and members of organization team											
Program team member											
Manager of program team											
Speaker											
Guest											
Nominate members of program teams	<table> <tr> <td>Use Case ID</td><td>UC22</td></tr> <tr> <td>Brief Description</td><td>Organizer nominates members of program teams (each thematic section of the conference has its own program team)</td></tr> <tr> <td>Primary Actors</td><td>Organizer</td></tr> <tr> <td>Secondary Actors</td><td></td></tr> <tr> <td>Preconditions</td><td>Organizer is signed in and the conference was created</td></tr> </table>	Use Case ID	UC22	Brief Description	Organizer nominates members of program teams (each thematic section of the conference has its own program team)	Primary Actors	Organizer	Secondary Actors		Preconditions	Organizer is signed in and the conference was created
Use Case ID	UC22										
Brief Description	Organizer nominates members of program teams (each thematic section of the conference has its own program team)										
Primary Actors	Organizer										
Secondary Actors											
Preconditions	Organizer is signed in and the conference was created										

	Main Flow of Events	
	Alternative Flows	
	Post-conditions	
Assigned members to teams		
	Use Case ID	UC21
	Brief Description	There are two opportunity how to add a member of all teams. If the member is registered the organizer use his/ her email to find him/ her. If the future member is not registered the organizer has to fill an email in and then the invitation will be send. Registered member can a possibility to access or refuse immediately. The system gives non-registered ones a possibility to register and then accept or refuse an invitation.
	Primary Actors	Organizer
	Secondary Actors	Members of organizational team, members of program teams
	Preconditions	Organizer is signed in
	Main Flow of Events	1. Organizer searches for the future member in the system 2. If the future member has account in the system, continue main flow, otherwise start alternative flow 2.1 3. If the future member accepts invitation, he/she becomes member of particular team, if he/she declines, organizer is notified about this
	Alternative Flows	2.1 If the future member does not have an account, he or she is sent invitation link via e-mail 2.2 After he or she creates account, return to main flow, point 3
	Post-conditions	
Access to drafts		

	Use Case ID	UC20
	Brief Description	Members of program teams are able to browse drafts submitted to their section.
	Primary Actors	Member of program team
	Secondary Actors	
	Preconditions	
	Main Flow of Events	
	Alternative Flows	
	Post-conditions	
Pay		
	Use Case ID	UC19
	Brief Description	Payment is provided through the service of arbank
	Primary Actors	Guest
	Secondary Actors	
	Preconditions	
	Main Flow of Events	
	Alternative Flows	
Take part a conference	Post-conditions	
	Use Case ID	UC18
	Brief Description	Guests can take part of a whole conference or just a part of it.
	Primary Actors	Guest
	Secondary Actors	

	Preconditions	
	Main Flow of Events	
	Alternative Flows	
	Post-conditions	
See slides and records		
	Use Case ID	UC17
	Brief Description	Video record and slides of each presentation have been included to the system after a week.
	Primary Actors	Guest
	Secondary Actors	
	Preconditions	
	Main Flow of Events	
	Alternative Flows	
	Post-conditions	
Give feedback and comment		
	Use Case ID	UC15
	Brief Description	During and after a conference all participants can give feedback by using grades 1 (the less interesting) to 5 (the most interesting) and they can write comments too. Rating and comments are visible for anyone.
	Primary Actors	Guest
	Secondary Actors	
	Preconditions	

	Main Flow of Events	
	Alternative Flows	
	Post-conditions	
Upload final version of presentation		
	Use Case ID	UC14
	Brief Description	If the manager of program team accepts presentation, the authors have to upload a final version to system by deadlines that was specified by organizer.
	Primary Actors	Speaker
	Secondary Actors	
	Preconditions	
	Main Flow of Events	
	Alternative Flows	
	Post-conditions	
Possibility to read comments		
	Use Case ID	UC13
	Brief Description	All authors can read comments from members of program team if they allow it.
	Primary Actors	Speaker
	Secondary Actors	
	Preconditions	
	Main Flow of Events	
	Alternative Flows	

Rate presentations	Post-conditions	
	Use Case ID	UC12
	Brief Description	Each member of program team can rate a presentation draft according to its interestingness. It is done by using grades from 1 (the less interesting) to 5 (the most interesting).
	Primary Actors	Member of program team
	Secondary Actors	
	Preconditions	
	Main Flow of Events	
	Alternative Flows	
	Post-conditions	
Comment presentation drafts		
	Use Case ID	UC11
	Brief Description	Each member of program team can comment presentation drafts. They can choose if their comments will be private (visible just for other members of program/ organization team) or public (visible even for authors).
	Primary Actors	Member of program team
	Secondary Actors	
	Preconditions	
	Main Flow of Events	
	Alternative Flows	

	<table> <tr> <td>Post-conditions</td><td></td></tr> </table>	Post-conditions															
Post-conditions																	
Accept/ refuse presentation	<table> <tr> <td>Use Case ID</td><td>UC10</td></tr> <tr> <td>Brief Description</td><td>The manager of the program team decides if a presentation is accepted or not.</td></tr> <tr> <td>Primary Actors</td><td>Manager of program team</td></tr> <tr> <td>Secondary Actors</td><td></td></tr> <tr> <td>Preconditions</td><td></td></tr> <tr> <td>Main Flow of Events</td><td></td></tr> <tr> <td>Alternative Flows</td><td></td></tr> <tr> <td>Post-conditions</td><td></td></tr> </table>	Use Case ID	UC10	Brief Description	The manager of the program team decides if a presentation is accepted or not.	Primary Actors	Manager of program team	Secondary Actors		Preconditions		Main Flow of Events		Alternative Flows		Post-conditions	
Use Case ID	UC10																
Brief Description	The manager of the program team decides if a presentation is accepted or not.																
Primary Actors	Manager of program team																
Secondary Actors																	
Preconditions																	
Main Flow of Events																	
Alternative Flows																	
Post-conditions																	
Actualization and changing presentation draft	<table> <tr> <td>Use Case ID</td><td>UC09</td></tr> <tr> <td>Brief Description</td><td>Each author can make changes in drafts - only by deadline. About each change other authors are informed by mail.</td></tr> <tr> <td>Primary Actors</td><td>Speaker</td></tr> <tr> <td>Secondary Actors</td><td></td></tr> <tr> <td>Preconditions</td><td></td></tr> <tr> <td>Main Flow of Events</td><td></td></tr> <tr> <td>Alternative Flows</td><td></td></tr> <tr> <td>Post-conditions</td><td></td></tr> </table>	Use Case ID	UC09	Brief Description	Each author can make changes in drafts - only by deadline. About each change other authors are informed by mail.	Primary Actors	Speaker	Secondary Actors		Preconditions		Main Flow of Events		Alternative Flows		Post-conditions	
Use Case ID	UC09																
Brief Description	Each author can make changes in drafts - only by deadline. About each change other authors are informed by mail.																
Primary Actors	Speaker																
Secondary Actors																	
Preconditions																	
Main Flow of Events																	
Alternative Flows																	
Post-conditions																	
Choose and Join a Conference	<table> <tr> <td>Use Case ID</td><td>UC08</td></tr> </table>	Use Case ID	UC08														
Use Case ID	UC08																

	Brief Description	Speaker chooses from a list of conferences and then choose a section. Fill up the list of authors (their name, working position, biography and email). Gives presentation a name, write an abstract and add key words. After adding draft or presentation all authors are informed by mail about adding the draft.
	Primary Actors	Speaker
	Secondary Actors	
	Preconditions	Speaker has account in the system and is signed in
	Main Flow of Events	<ol style="list-style-type: none"> 1. Speaker chooses conference and section he/she wishes to speak at 2. Speaker fills list of authors 3. Speaker enters info about presentation (name, abstract, keywords) 4. If the speaker adds presentation draft, all authors are notified via e-mail
	Alternative Flows	
	Post-conditions	Presentation draft is created and submitted to chosen conference and section
Generate conference schedule		
	Use Case ID	UC07
	Brief Description	After deadline of sending the final version of presentation the organizer can let to generate a conference schedule
	Primary Actors	Organizer
	Secondary Actors	
	Preconditions	
	Main Flow of Events	
	Alternative Flows	
	Post-conditions	
Specify lengths of presentation		

	Use Case ID	UC06
	Brief Description	Organizer specifies kinds of presentation according to lengths these ones.
	Primary Actors	Organizer
	Secondary Actors	
	Preconditions	
	Main Flow of Events	
	Alternative Flows	
	Post-conditions	
Specify registration fees		
	Use Case ID	UC05
	Brief Description	Organizer specifies registration fees according to types of presentation, date of registration and specify a list of clubs whose members have a discount. He or she also specifies a discount for the previous participants.
	Primary Actors	Organizer
	Secondary Actors	
	Preconditions	
	Main Flow of Events	
	Alternative Flows	
	Post-conditions	
Specify available rooms		
	Use Case ID	UC04

	Brief Description	Organizer specifies available rooms which presentation can take place in and specifies its capacity.
	Primary Actors	Organizer
	Secondary Actors	
	Preconditions	
	Main Flow of Events	
	Alternative Flows	
	Post-conditions	
Nominate members of organization team	Use Case ID	UC03
	Brief Description	Organizer nominates members of organization team .
	Primary Actors	Organizer
	Secondary Actors	
	Preconditions	Signing in and the conference was created
	Main Flow of Events	
	Alternative Flows	
	Post-conditions	
Specify deadlines	Use Case ID	UC02
	Brief Description	Organizer specifies deadlines of sending presentation drafts, specifies deadlines of registration, specifies deadlines of sending final accepted presentation
	Primary Actors	Organizer

	Secondary Actors	
	Preconditions	Signing in and a conference
	Main Flow of Events	
	Alternative Flows	
	Post-conditions	
Create conference	Use Case ID	UC01
	Brief Description	After creating a conference organizer specifies thematic sections and their names including a name of the whole conference as an event. He or she describes the conference and each thematic section. The organizer specifies dates of conference and a place of the event.
	Primary Actors	Organizer and other members
	Secondary Actors	
	Preconditions	Signing in
	Main Flow of Events	1. UseCase starts if an organizer creates a conference event 2. Organizer assigns a name to conference 3. Organizer specifies thematic sections 4. Organizer assigns names to thematic sections 5. Organizer describes the conference 6. Organizer describes thematic sections 7. Organizer specifies the date and place of the conference
	Alternative Flows	6. If the organizer does not fill all requirements in the current step the system does not allow them to continue in the main flow
	Post-conditions	A conference was created
ConferIT		

Description

Use Cases:

Organizer

- 1) Create conference
- 2) Specify deadlines
- 3) Nominate members of project and organization teams
- 4) Specify available rooms
- 5) Specify registration fees
- 6) Specify lengths of presentations
- 7) Generate conference schedule

Program team members

- 8) Comment presentation drafts
- 9) Rate presentations

Manager of program team

- 10) Accept/ refuse presentation

Authors/ speakers

- 11) Choosing and joining a conference
- 12) Actualization and changing drafts
- 13) Possibility to read comments
- 14) Upload final version

Guests and participants

- 15) Pay
- 16) Take part a conference
- 17) Possibility to see slides and records
- 18) Give feedback and comments

Non-functional requirements:

- 1) UI created by HTML, CSS, jQuery
- 2) Back-end created using PHP, framework Laravel
- 3) Database system - MySQL
- 4) Be able to handle more users immediately before deadline
- 5) Back up every day

Details

Organizer and members of organization team

Program team member

Manager of program team

Speaker

Guest

Nominate members of program teams

Assigned members to teams

Access to drafts

Pay

Take part a conference

See slides and records

Give feedback and comment

Upload final version of presentation

Possibility to read comments

Rate presentations

Comment presentation drafts

Accept/ refuse presentation

Actualization and changing presentation draft

Choose and Join a Conference

Generate conference schedule

Specify lengths of presentation

Specify registration fees

Specify available rooms

Nominate members of organization team

Specify deadlines

Create conference

ConferIT

Children

Name		Description
Create conference		
		Use Case ID UC01
		Brief Description After creating a conference organizer specifies thematic sections and their names including a name of the whole conference as an event. He or she describes the conference and each thematic section. The organizer specifies dates of conference and a place of the event.
		Primary Actors Organizer and other members

	Secondary Actors	
	Preconditions	Signing in
	Main Flow of Events	1. UseCase starts if an organizer creates a conference event 2. Organizer assigns a name to conference 3. Organizer specifies thematic sections 4. Organizer assigns names to thematic sections 5. Organizer describes the conference 6. Organizer describes thematic sections 7. Organizer specifies the date and place of the conference
	Alternative Flows	If the organizer does not fill all requirements in the current step the system does not allow them to continue in the main flow
	Post-conditions	A conference was created
Specify deadlines		
	Use Case ID	UC02
	Brief Description	Organizer specifies deadlines of sending presentation drafts, specifies deadlines of registration, specifies deadlines of sending final accepted presentation
	Primary Actors	Organizer
	Secondary Actors	
	Preconditions	Signing in and a conference
	Main Flow of Events	
	Alternative Flows	
	Post-conditions	
Nominate members of organization team		
	Use Case ID	UC03

	Brief Description	Organizer nominates members of organization team .
	Primary Actors	Organizer
	Secondary Actors	
	Preconditions	Signing in and the conference was created
	Main Flow of Events	
	Alternative Flows	
	Post-conditions	
Specify available rooms		
	Use Case ID	UC04
	Brief Description	Organizer specifies available rooms which presentation can take place in and specifies its capacity.
	Primary Actors	Organizer
	Secondary Actors	
	Preconditions	
	Main Flow of Events	
	Alternative Flows	
	Post-conditions	
Specify registration fees		
	Use Case ID	UC05
	Brief Description	Organizer specifies registration fees according to types of presentation, date of registration and specify a list of clubs whose members have a discount. He or she also specifies a discount for the previous participants.

	Primary Actors	Organizer
	Secondary Actors	
	Preconditions	
	Main Flow of Events	
	Alternative Flows	
	Post-conditions	
Specify lengths of presentation		
	Use Case ID	UC06
	Brief Description	Organizer specifies kinds of presentation according to lengths these ones.
	Primary Actors	Organizer
	Secondary Actors	
	Preconditions	
	Main Flow of Events	
	Alternative Flows	
	Post-conditions	
Generate conference schedule		
	Use Case ID	UC07
	Brief Description	After deadline of sending the final version of presentation the organizer can let to generate a conference schedule
	Primary Actors	Organizer
	Secondary Actors	
	Preconditions	

	Main Flow of Events	
	Alternative Flows	
	Post-conditions	
Choose and Join a Conference		
	Use Case ID	UC08
	Brief Description	Speaker chooses from a list of conferences and then choose a section. Fill up the list of authors (their name, working position, biography and email). Gives presentation a name, write an abstract and add key words. After adding draft or presentation all authors are informed by mail about adding the draft.
	Primary Actors	Speaker
	Secondary Actors	
	Preconditions	Speaker has account in the system and is signed in
	Main Flow of Events	<ol style="list-style-type: none"> 1. Speaker chooses conference and section he/she wishes to speak at 2. Speaker fills list of authors 3. Speaker enters info about presentation (name, abstract, keywords) 4. If the speaker adds presentation draft, all authors are notified via e-mail
	Alternative Flows	
	Post-conditions	Presentation draft is created and submitted to chosen conference and section
Actualization and changing presentation draft		
	Use Case ID	UC09
	Brief Description	Each author can make changes in drafts - only by deadline. About each change other authors are informed by mail.
	Primary Actors	Speaker
	Secondary Actors	

	Preconditions	
	Main Flow of Events	
	Alternative Flows	
	Post-conditions	
Accept/ refuse presentation		
	Use Case ID	UC10
	Brief Description	The manager of the program team decides if a presentation is accepted or not.
	Primary Actors	Manager of program team
	Secondary Actors	
	Preconditions	
	Main Flow of Events	
	Alternative Flows	
	Post-conditions	
Comment presentation drafts		
	Use Case ID	UC11
	Brief Description	Each member of program team can comment presentation drafts. They can choose if their comments will be private (visible just for other members of program/ organization team) or public (visible even for authors).
	Primary Actors	Member of program team
	Secondary Actors	
	Preconditions	

	Main Flow of Events	
	Alternative Flows	
	Post-conditions	
Rate presentations		
	Use Case ID	UC12
	Brief Description	Each member of program team can rate a presentation draft according to its interestingness. It is done by using grades from 1 (the less interesting) to 5 (the most interesting).
	Primary Actors	Member of program team
	Secondary Actors	
	Preconditions	
	Main Flow of Events	
	Alternative Flows	
	Post-conditions	
Possibility to read comments		
	Use Case ID	UC13
	Brief Description	All authors can read comments from members of program team if they allow it.
	Primary Actors	Speaker
	Secondary Actors	
	Preconditions	
	Main Flow of Events	
	Alternative Flows	

Upload final version of presentation	Post-conditions	
	Use Case ID	UC14
	Brief Description	If the manager of program team accepts presentation, the authors have to upload a final version to system by deadlines that was specified by organizer.
	Primary Actors	Speaker
	Secondary Actors	
	Preconditions	
	Main Flow of Events	
	Alternative Flows	
	Post-conditions	
Give feedback and comment		
	Use Case ID	UC15
	Brief Description	During and after a conference all participants can give feedback by using grades 1 (the less interesting) to 5 (the most interesting) and they can write comments too. Rating and comments are visible for anyone.
	Primary Actors	Guest
	Secondary Actors	
	Preconditions	
	Main Flow of Events	
	Alternative Flows	
	Post-conditions	

See slides and records	<table border="1"> <tr> <td data-bbox="616 282 762 360">Use Case ID</td><td data-bbox="762 282 1401 360">UC17</td></tr> <tr> <td data-bbox="616 360 762 483">Brief Description</td><td data-bbox="762 360 1401 483">Video record and slides of each presentation have been included to the system after a week.</td></tr> <tr> <td data-bbox="616 483 762 562">Primary Actors</td><td data-bbox="762 483 1401 562">Guest</td></tr> <tr> <td data-bbox="616 562 762 640">Secondary Actors</td><td data-bbox="762 562 1401 640"></td></tr> <tr> <td data-bbox="616 640 762 719">Preconditions</td><td data-bbox="762 640 1401 719"></td></tr> <tr> <td data-bbox="616 719 762 842">Main Flow of Events</td><td data-bbox="762 719 1401 842"></td></tr> <tr> <td data-bbox="616 842 762 920">Alternative Flows</td><td data-bbox="762 842 1401 920"></td></tr> <tr> <td data-bbox="616 920 762 999">Post-conditions</td><td data-bbox="762 920 1401 999"></td></tr> </table>	Use Case ID	UC17	Brief Description	Video record and slides of each presentation have been included to the system after a week.	Primary Actors	Guest	Secondary Actors		Preconditions		Main Flow of Events		Alternative Flows		Post-conditions	
Use Case ID	UC17																
Brief Description	Video record and slides of each presentation have been included to the system after a week.																
Primary Actors	Guest																
Secondary Actors																	
Preconditions																	
Main Flow of Events																	
Alternative Flows																	
Post-conditions																	
Take part a conference	<table border="1"> <tr> <td data-bbox="616 1088 762 1167">Use Case ID</td><td data-bbox="762 1088 1401 1167">UC18</td></tr> <tr> <td data-bbox="616 1167 762 1245">Brief Description</td><td data-bbox="762 1167 1401 1245">Guests can take part of a whole conference or just a part of it.</td></tr> <tr> <td data-bbox="616 1245 762 1323">Primary Actors</td><td data-bbox="762 1245 1401 1323">Guest</td></tr> <tr> <td data-bbox="616 1323 762 1402">Secondary Actors</td><td data-bbox="762 1323 1401 1402"></td></tr> <tr> <td data-bbox="616 1402 762 1480">Preconditions</td><td data-bbox="762 1402 1401 1480"></td></tr> <tr> <td data-bbox="616 1480 762 1603">Main Flow of Events</td><td data-bbox="762 1480 1401 1603"></td></tr> <tr> <td data-bbox="616 1603 762 1682">Alternative Flows</td><td data-bbox="762 1603 1401 1682"></td></tr> <tr> <td data-bbox="616 1682 762 1760">Post-conditions</td><td data-bbox="762 1682 1401 1760"></td></tr> </table>	Use Case ID	UC18	Brief Description	Guests can take part of a whole conference or just a part of it.	Primary Actors	Guest	Secondary Actors		Preconditions		Main Flow of Events		Alternative Flows		Post-conditions	
Use Case ID	UC18																
Brief Description	Guests can take part of a whole conference or just a part of it.																
Primary Actors	Guest																
Secondary Actors																	
Preconditions																	
Main Flow of Events																	
Alternative Flows																	
Post-conditions																	
Pay	<table border="1"> <tr> <td data-bbox="616 1854 762 1933">Use Case ID</td><td data-bbox="762 1854 1401 1933">UC19</td></tr> <tr> <td data-bbox="616 1933 762 2004">Brief Description</td><td data-bbox="762 1933 1401 2004">Payment is provided through the service of arbank</td></tr> </table>	Use Case ID	UC19	Brief Description	Payment is provided through the service of arbank												
Use Case ID	UC19																
Brief Description	Payment is provided through the service of arbank																

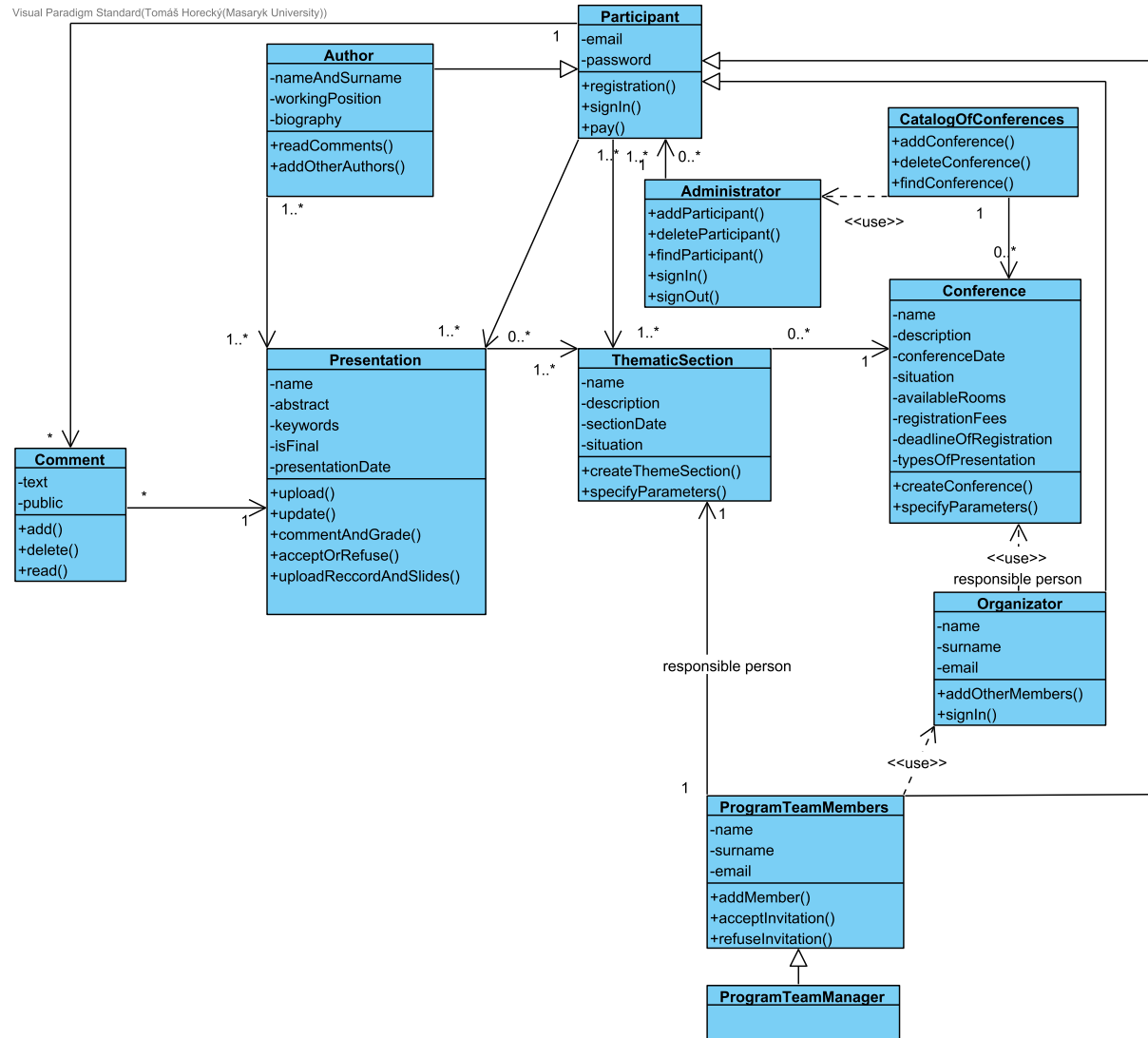
	Primary Actors	Guest
	Secondary Actors	
	Preconditions	
	Main Flow of Events	
	Alternative Flows	
	Post-conditions	
Access to drafts		
	Use Case ID	UC20
	Brief Description	Members of program teams are able to browse drafts submitted to their section.
	Primary Actors	Member of program team
	Secondary Actors	
	Preconditions	
	Main Flow of Events	
	Alternative Flows	
	Post-conditions	
Assigned members to teams		
	Use Case ID	UC21
	Brief Description	There are two opportunity how to add a member of all teams. If the member is registered the organizer use his/ her email to find him/ her. If the future member is not registered the organizer has to fill an email in and then the invitation will be send. Registered member can a possibility to access or refuse immediately. The system gives non-registered ones a possibility

		to register and then accept or refuse an invitation.
	Primary Actors	Organizer
	Secondary Actors	Members of organizational team, members of program teams
	Preconditions	Organizer is signed in
	Main Flow of Events	1. Organizer searches for the future member in the system 2. If the future member has account in the system, continue main flow, otherwise start alternative flow 2.1 3. If the future member accepts invitation, he/she becomes member of particular team, if he/she declines, organizer is notified about this
	Alternative Flows	2.1 If the future member does not have an account, he or she is sent invitation link via e-mail 2.2 After he or she creates account, return to main flow, point 3
	Post-conditions	
Nominate members of program teams		
	Use Case ID	UC22
	Brief Description	Organizer nominates members of program teams (each thematic section of the conference has its own program team)
	Primary Actors	Organizer
	Secondary Actors	
	Preconditions	Organizer is signed in and the conference was created
	Main Flow of Events	
	Alternative Flows	
	Post-conditions	

Class Diagram

Class Diagram

Visual Paradigm Standard(Tomáš Horecký(Masaryk University))



Summary

Name	Description
Participant	
Author	
CatalogOfConferences	
Administrator	
Conference	
Presentation	
ThematicSection	
Comment	
Organizator	
ProgramTeamMembers	

ProgramTeamManager	
--------------------	--

Details

Participant

Author

CatalogOfConferences

Administrator

Conference

Presentation

ThematicSection

Comment

Organizator

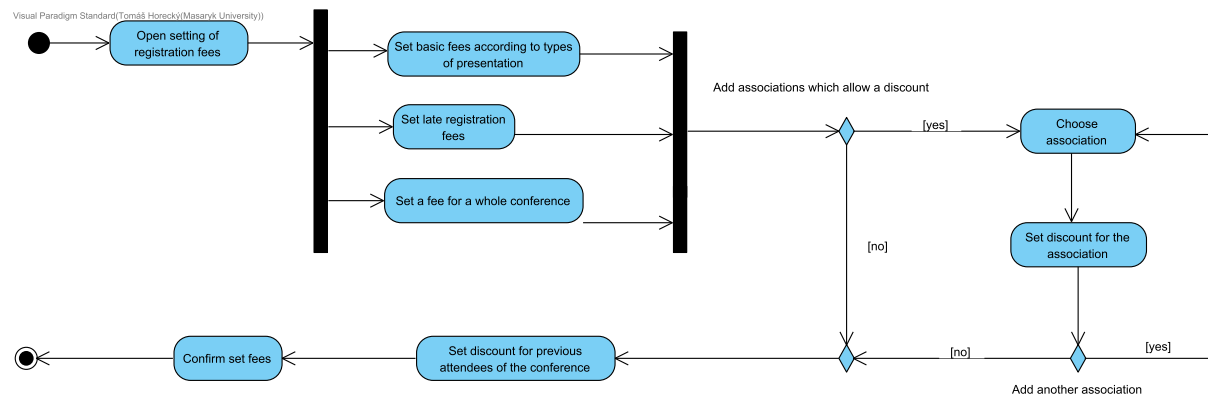
ProgramTeamMembers

ProgramTeamManager

Activity Diagram

Specify registration fee

Visual Paradigm Standard(Tomáš Horecký(Masaryk University))



Summary

Name	Description
Open setting of registration fees	
Set late registration fees	
Add associations which allow a discount	
Choose association	
Set discount for the association	
Add another association	
Set discount for previous attendees of the conference	
Confirm set fees	
Set a fee for a whole conference	
Set basic fees according to types of presentation	

Details

N/A

Open setting of registration fees

N/A

Set late registration fees

N/A

Add associations which allow a discount

Choose association

Set discount for the association

Add another association

N/A

Set discount for previous attendees of the conference

Confirm set fees

N/A

Set a fee for a whole conference

N/A

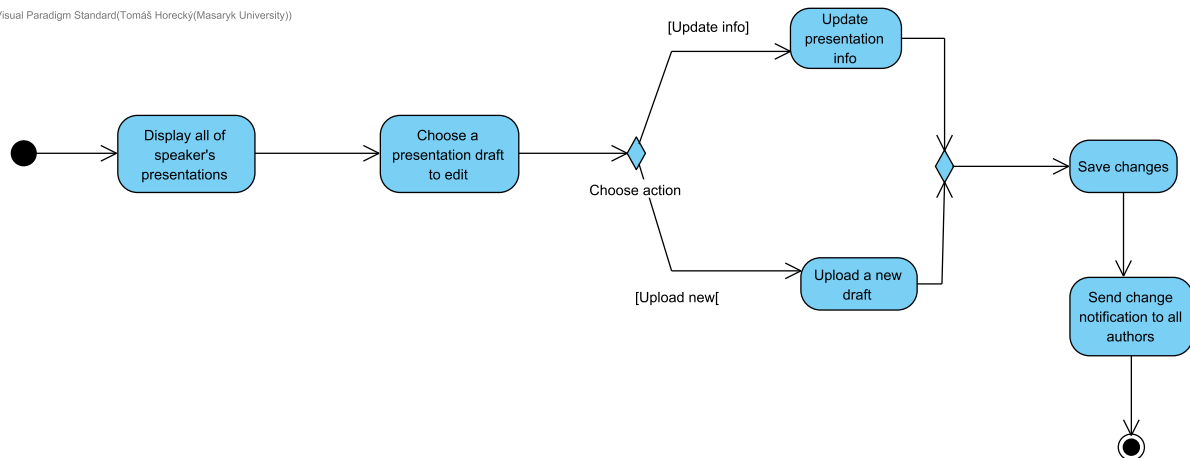
Set basic fees according to types of presentation

N/A

Activity Diagram

Upload and update a presentation draft

Visual Paradigm Standard(Tomáš Horecký(Masaryk University))



Summary

Name	Description
Display all of speaker's presentations	
Choose a presentation draft to edit	
Choose action	
Update presentation info	
Upload a new draft	
Save changes	
Send change notification to all authors	

Details

N/A

Display all of speaker's presentations

Choose a presentation draft to edit

Choose action

Update presentation info

Upload a new draft

N/A

Save changes

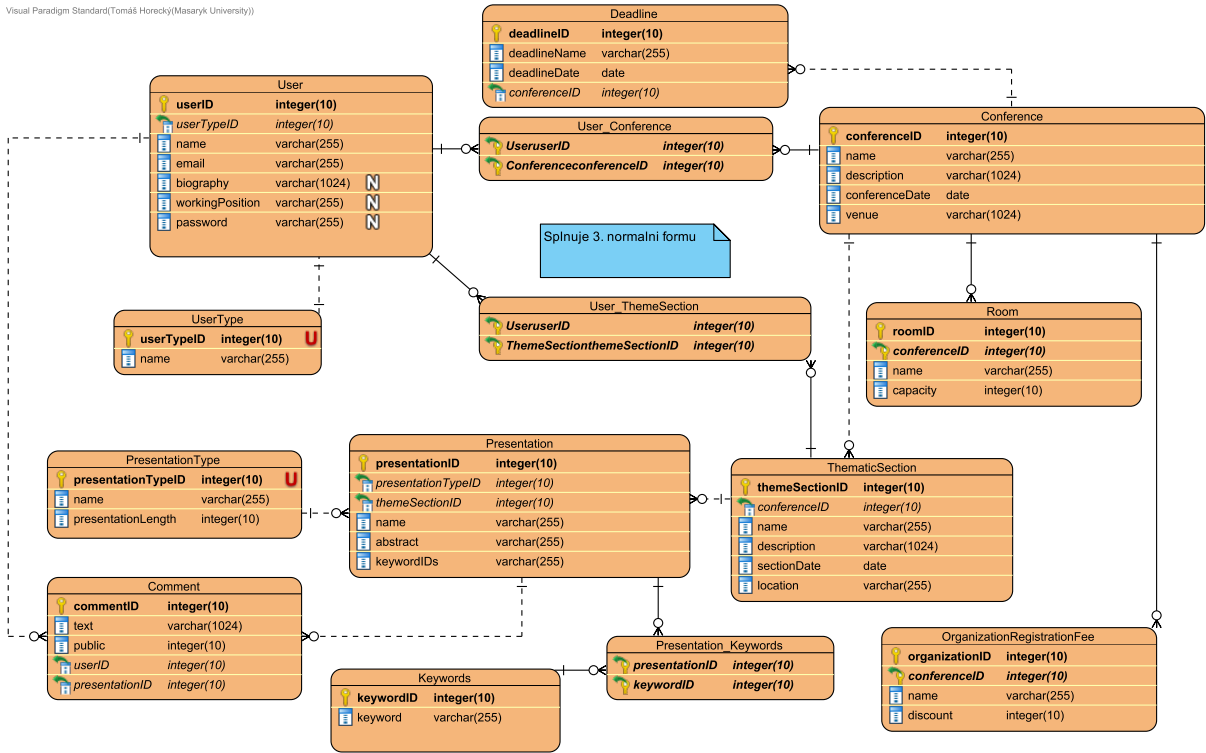
Send change notification to all authors

N/A

Entity Relationship Diagram

ERD1

Visual Paradigm Standard(Tomáš Horecký(Masaryk University))



Summary

Name	Description
Deadline	
User	
Conference	
User_Conference	
User_ThemeSection	
Room	
UserType	
Presentation	
PresentationType	
ThematicSection	
Comment	
OrganizationRegistrationFee	
Presentation_Keywords	
Keywords	
N/A	Splnuje 3. normalni formu

Details

Deadline

User

Conference

User_Conference

User_ThemeSection

Room

UserType

Presentation

PresentationType

ThematicSection

Comment

OrganizationRegistrationFee

Presentation_Keywords

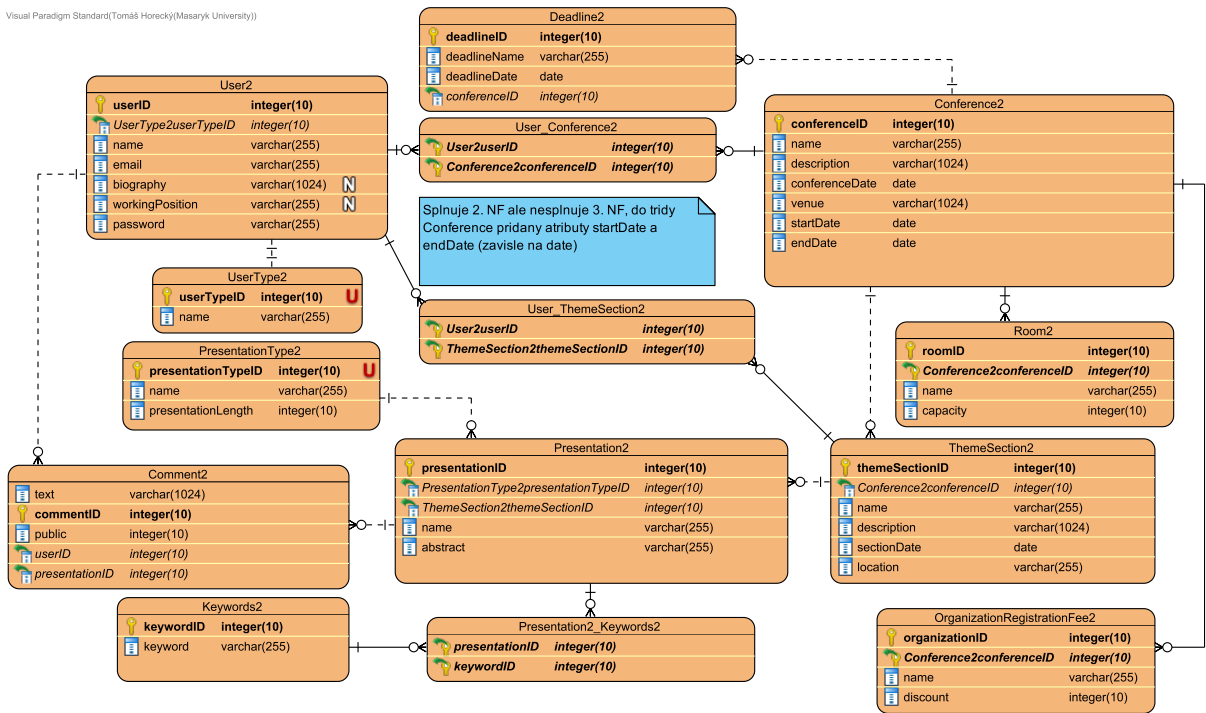
Keywords

N/A

Entity Relationship Diagram

ERD2

Visual Paradigm Standard(Tomáš Horecký(Masaryk University))



Summary

Name	Description
Deadline2	
User2	
Conference2	
User_Conference2	
UserType2	
User_ThemeSection2	
Room2	
PresentationType2	
Presentation2	
ThemeSection2	
Comment2	
Keywords2	
OrganizationRegistrationFee2	
Presentation2_Keywords2	
N/A	Splnuje 2. NF ale nespĺnuje 3. NF, do tridy Conference pridany atributy startDate a endDate (zavisle na date)

Details

Deadline2

User2

Conference2

User_Conference2

UserType2

User_ThemeSection2

Room2

PresentationType2

Presentation2

ThemeSection2

Comment2

Keywords2

OrganizationRegistrationFee2

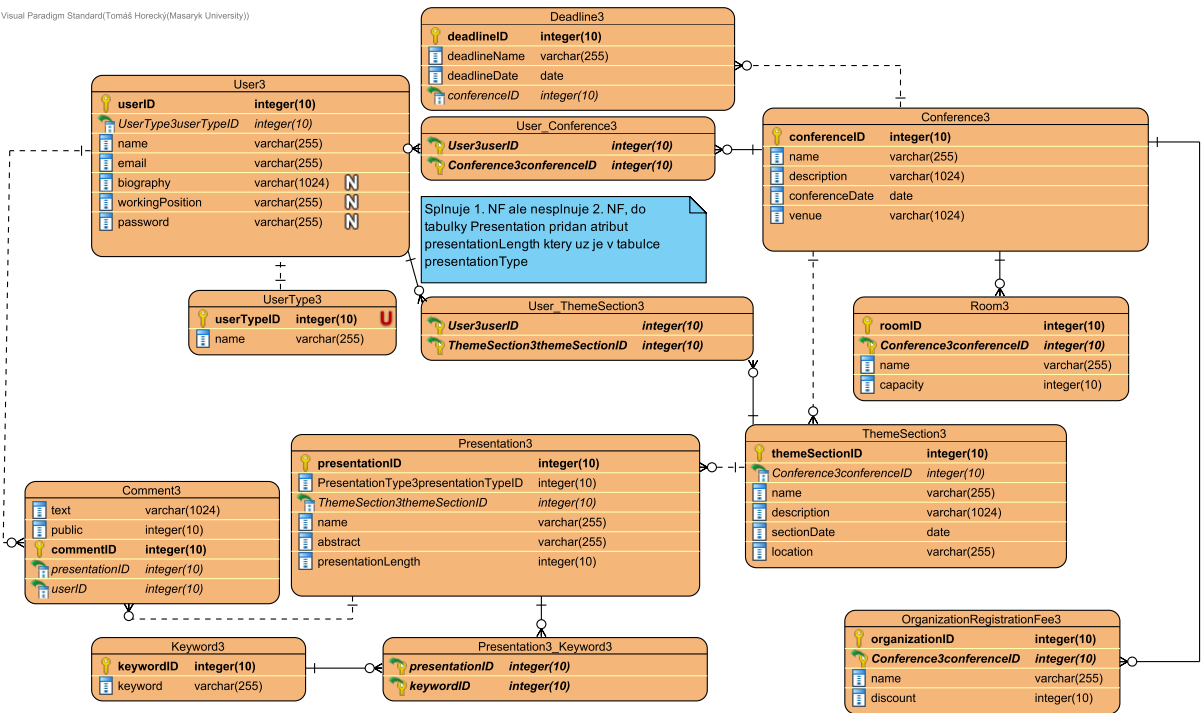
Presentation2_Keywords2

N/A

Entity Relationship Diagram

ERD3

Visual Paradigm Standard(Tomáš Horecký(Masaryk University))



Summary

Name	Description
Deadline3	
User3	
Conference3	
User_Conference3	
UserType3	
User_ThemeSection3	
Room3	
ThemeSection3	
Presentation3	
Comment3	
OrganizationRegistrationFee3	
Keyword3	
Presentation3_Keyword3	
N/A	Splnuje 1. NF ale nesplnuje 2. NF, do tabulky Presentation pridán atribut presentationLength který už je v tabulce presentationType

Details

Deadline3

User3

Conference3

User_Conference3

UserType3

User_ThemeSection3

Room3

ThemeSection3

Presentation3

Comment3

OrganizationRegistrationFee3

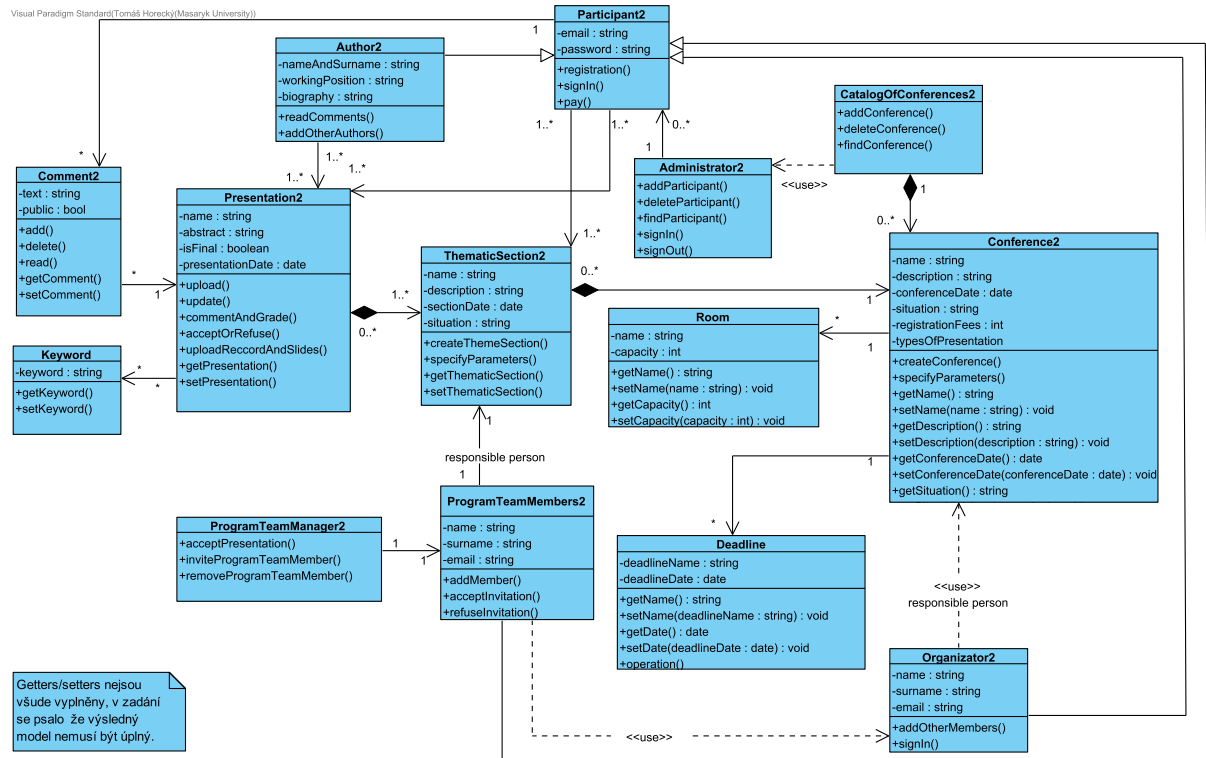
Keyword3

Presentation3_Keyword3

N/A

Class Diagram

Design class diagram



Summary

Name	Description
Participant2	
Author2	
CatalogOfConferences2	
Administrator2	
Comment2	
Presentation2	
Conference2	
ThematicSection2	
Room	
Keyword	
ProgramTeamMembers2	
ProgramTeamManager2	
Deadline	
Organizator2	
N/A	Getters/setters nejsou všude vyplněny, v zadání se psalo že výsledný model nemusí být úplný.

Details

Participant2

Author2

CatalogOfConferences2

Administrator2

Comment2

Presentation2

Conference2

ThematicSection2

Room

Keyword

ProgramTeamMembers2

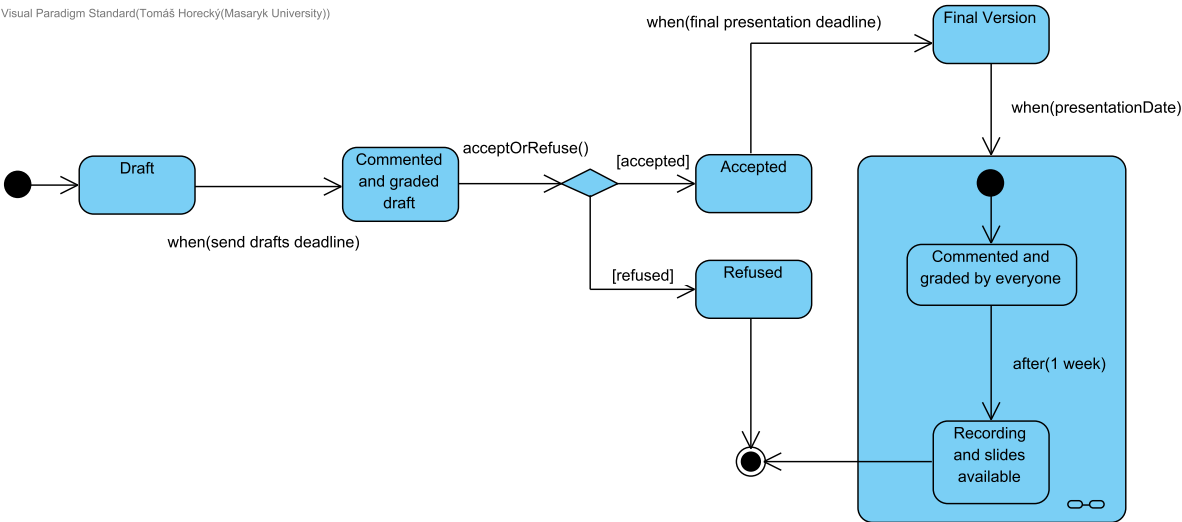
ProgramTeamManager2

Deadline
Organizator2
N/A

State Machine Diagram

Presentation - State Machine Diagram

Visual Paradigm Standard(Tomáš Horecký(Masaryk University))



Summary

Name	Description
Commented and graded by everyone	
Recording and slides available	
Draft	
Commented and graded draft	
Accepted	
Final Version	
Refused	

Details

- N/A
- Commented and graded by everyone
- Recording and slides available
- N/A
- N/A
- Draft
- Commented and graded draft
- N/A
- Accepted

Final Version

N/A

Refused