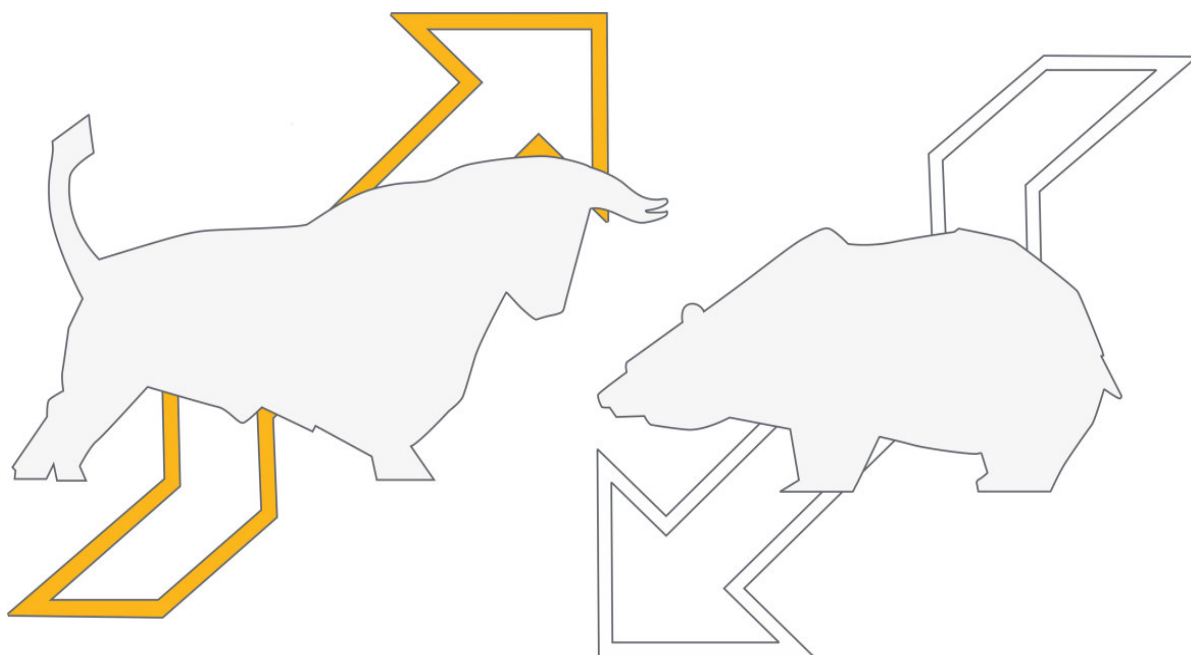




# Equity Market Radiance





Sensex 80378.13 ↑(1.13%)

Nifty 24484.05 ↑(1.12%)

Thursday, Nov 07 2024

### Market Indicators

FII-Cash (Cr)	-4445.59
F&O (Index)(Cr)	-482.39
Domestic (Cr)	4889.33
PCR	0.84
Advances	2176
Declines	626

### Nifty -Techni Views . . .



#### Supp.

#### Resist

#### Pivot

24280

24613

24409

24110

24742

A green candle followed by piercing line pattern on the daily chart indicates positive stance in the index. The index reclaimed 7 DEMA and 21 DEMA acted as a resistance. RSI and SO have seen with positive sign. Therefore, we suggest to adopt stock specific approach for a day.

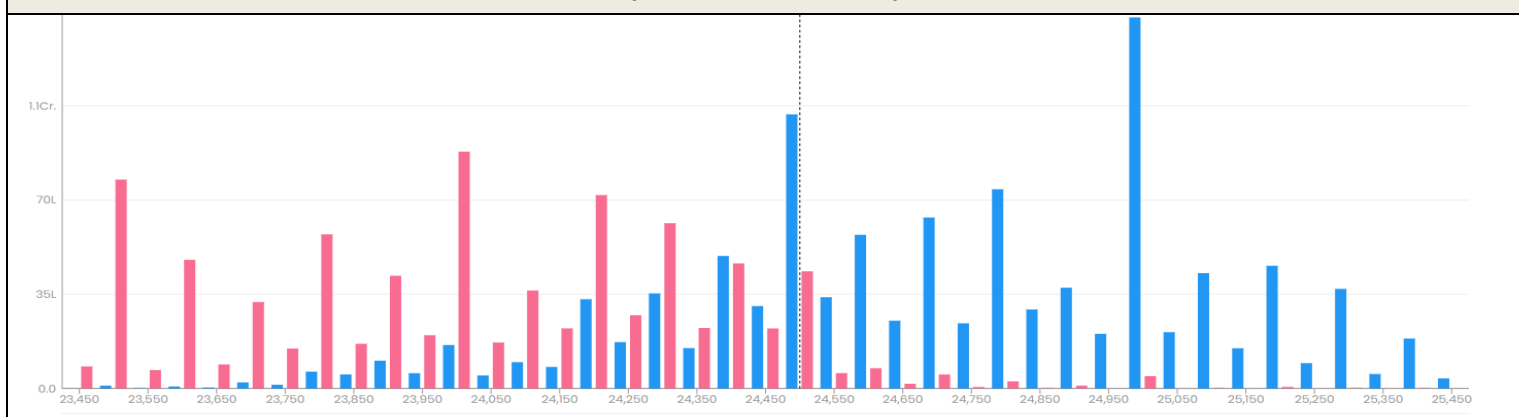
### Most active call option

Strike	LTP	Previous price	Current OI	change in OI	change in price
24500	70.40	41.50	101.82	51.65	28.90
24400	119.00	67.40	49.23	12.79	51.60
24300	191.00	100.05	35.32	-7.57	90.95
24450	92.50	52.60	30.61	13.37	39.90
24600	37.20	24.95	57.08	29.45	12.25

### Most active Put option

Strike	LTP	Previous price	Current OI	change in OI	change in price
24300	20.60	230.10	61.40	39.19	-209.50
24400	49.00	298.65	46.46	33.22	-249.65
24200	8.65	176.75	71.85	44.40	-168.10
24000	3.60	94.10	87.97	48.83	-90.50
24500	99.75	372.20	43.53	30.67	-272.45


### Nifty Open interest analysis





Banknifty 52317.40 ↑ (0.21%)

Thursday, November 07, 2024

Global indices			BANK Nifty -Techni Views . . .	
World market	Current price	(%) change		
<b>US</b>				
DOW JONES	43,729.93	3.57		
NASDAQ	18,971.41	2.89		
<b>EUROPE</b>				
DAX	19,039.31	-1.14		
FTSE	8,166.68	-0.07		
CAC	7,369.61	-0.51		
<b>ASIAN</b>				
NIKKEI	39,321.87	-0.40		
HANGSANG	20,676.53	0.67		
GIFT NIFTY	24,489.00	-0.34		
Supp.		Resist	Pivot	Rejection is seen from above levels of 52500 on the daily chart. Important support is at 51300, 51000, 50400. In addition, bank nifty is trading above its short term moving averages on daily chart. RSI and SO shows moderate sign on the daily chart. We suggest stock specific approach for the day.
52,216.33		52,524.33	52,354.67	
52,046.67		52,662.67		

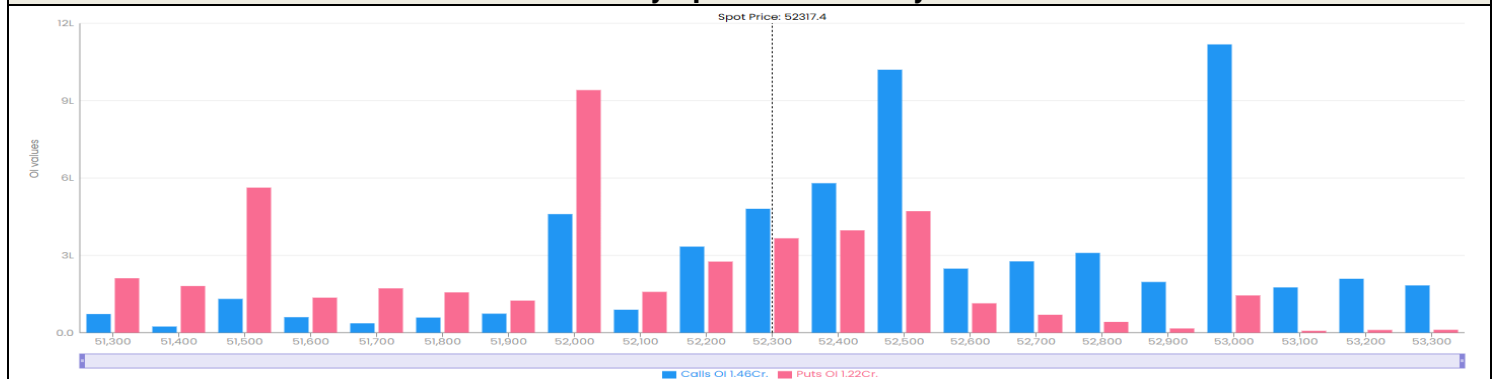
#### Most active call option

Strike	LTP	Previous price	Current OI	change in OI	change in price
53000	237.00	211.45	11.18	7.50	25.55
52500	450.00	394.40	10.20	7.84	55.60
53500	114.00	98.00	7.98	3	16.00
52400	504.60	439.00	5.79	5.36	65.60
52300	562.20	490.00	4.80	4.06	72.20

#### Most active Put option

Strike	LTP	Previous price	Current OI	change in OI	change in price
52000	276.80	501.00	9.41	5.92	-224.20
51500	158.55	325.00	5.62	3.30	-166.45
52500	475.55	785.00	4.71	4.00	-309.45
52400	425.85	695.00	3.97	3.82	-269.15
52300	386.85	660.00	3.66	3.29	-273.15

#### Bank nifty Open interest analysis





Thursday, November 07, 2024

Top Gainers			Top Losers		
Nifty gainer	Close	(%) change	Nifty Loser	Close	(%) change
BEL	301.60	5.33	SBILIFE	1,607.00	-1.6
ADANIENT	3,046.25	4.48	TITAN	3,183.55	-1.45
TCS	4,143.00	4.32	HDFCLIFE	709.30	-1.11
WIPRO	565.00	3.92	INDUSINDBK	1,080.20	-0.91
HCLTECH	1,843.00	3.92	TRENT	6,929.95	-0.55

ADR Price movement				
Company Name	CMP	Prev. Price	Price change	(%) change
Infosys ADR	21.40	20.71	0.69	3.33
ICICI Bank ADR	30.90	30.99	-0.09	-0.29
HDFC Bank ADR	64.46	64.24	0.22	0.34
Wipro ADR	6.820	6.520	0.300	4.60
Dr. Reddy's Labs ADR	15.20	14.61	0.59	4.04

GDR Price movement				
Company Name	CMP	Prev. Price	Price change	(%) change
AXIS BANK	68.80	69.80	-1.00	-1.43
GAIL	14.70	13.30	1.40	10.53
Larsen & Toubro Ltd	43.00	42.40	0.60	1.42
M&M	34.90	34.70	0.20	0.58
RELIANCE	62.20	61.60	0.60	0.97

F&O - Long buildup / Short covering					F&O - Short buildup / Long square up				
Stocks	Price Change		Open Interest		Stocks	Price Change		Open Interest	
	(₹)	(%)	(shares in Lacs)	% Change		(₹)	(%)	(shares in Lacs)	% Change
SYNGENE	918.95	5.51	64.13	26.79	APOLLOHOSP	6995.05	-0.09	19.31	9.92
MPHASIS	2918	1.70	43.21	14.78	TRENT	6940	-0.89	39.97	9.15
GRANULES	581.55	5.12	164.62	13.84	ONGC	266.7	-0.30	1215.18	8.7
CHAMBLFERT	500	4.12	103.80	12.57	INDUSINDBK	1085.1	-0.75	429.09	6.98
ABB	7196.3	0.40	18.27	11.82	ABFRL	300.7	-1.04	590.43	6

Indices	Close	(%) change	Trend
Nifty Auto	24,137.90	1.25	Positive
Nifty IT	42,039.50	3.99	Positive
Nifty Metal	9,656.45	1.59	Positive
Nifty Pharma	22,920.35	1.14	Positive





## Daily Pivot Report

Thursday, Nov 07 2024

Counters	Close	Support Levels			Pivot	Resistance Levels		
		III	II	I		I	II	III
SENSEX	80378	77914	79025	79702	80136	80812	81246	82357
BANKNIFTY (F)	52650	52004	52307	52479	52609	52781	52912	53214
NIFTY (F)	24587	23707	24106	24347	24506	24746	24905	25305
NIFTY (C)	24484	23741	24075	24280	24409	24613	24742	25076
ADANIENT	3046	2707	2859	2953	3011	3105	3163	3315
ADANIPORTS	1370	1222	1289	1329	1356	1396	1423	1489
APOLLOHOSP	6968	6499	6750	6859	7000	7110	7251	7502
ASIANPAINT	2897	2793	2841	2869	2888	2917	2936	2984
AXISBANK	1167	1126	1148	1157	1171	1180	1193	1215
BAJAJ-AUTO	10021	9564	9769	9895	9974	10100	10180	10385
BAJFINANCE	7006	6711	6842	6924	6974	7056	7106	7238
BAJAJFINSV	1749	1692	1719	1734	1747	1762	1774	1802
BEL	302	264	281	291	298	308	315	332
BPCL	317	291	303	310	314	322	326	338
BHARTIARTL	1599	1504	1548	1573	1592	1618	1636	1681
BRITANNIA	5695	5452	5563	5629	5674	5740	5785	5896
CIPLA	1594	1533	1564	1579	1596	1611	1627	1659
COALINDIA	436	420	428	432	435	439	443	451
DRREDDY	1302	1151	1222	1262	1292	1332	1362	1432
EICHERMOT	4917	4821	4875	4896	4928	4949	4982	5035
GRASIM	2646	2548	2596	2621	2644	2669	2692	2740
HCLTECH	1838	1685	1755	1797	1825	1867	1895	1965
HDFCBANK	1755	1705	1731	1743	1757	1769	1784	1810
HDFCLIFE	709	683	697	703	710	716	724	738
HEROMOTOCO	4893	4727	4806	4849	4885	4928	4964	5043
HINDALCO	708	651	677	693	703	719	730	756
HINDUNILVR	2501	2452	2479	2490	2506	2517	2533	2560





## Daily Pivot Report

Counters	Close	Support Levels			Pivot	Resistance Levels		
		III	II	I		I	II	III
ICICIBANK	1302	1259	1281	1292	1303	1314	1326	1348
ITC	481	468	475	478	481	484	488	494
INDUSINDBK	1078	1021	1051	1064	1082	1095	1112	1142
INFY	1824	1675	1740	1782	1805	1846	1869	1934
JSWSTEEL	1009	942	972	991	1003	1021	1033	1064
KOTAKBANK	1763	1716	1737	1750	1759	1772	1781	1803
LT	3645	3416	3518	3582	3621	3684	3723	3826
M&M	2935	2788	2856	2895	2925	2964	2993	3061
MARUTI	11354	10804	11062	11208	11319	11465	11576	11834
NTPC	409	392	400	404	408	412	415	423
NESTLEIND	2276	2228	2249	2263	2271	2284	2293	2314
ONGC	269	256	262	265	268	272	274	280
POWERGRID	319	305	311	315	318	321	324	330
RELIANCE	1325	1262	1290	1308	1318	1336	1346	1374
SBILIFE	1604	1538	1576	1590	1614	1628	1653	1691
SBIN	855	824	839	847	854	862	869	885
SHRIRAMFIN	3187	3047	3111	3149	3174	3212	3238	3302
SUNPHARMA	1827	1748	1785	1806	1823	1844	1861	1899
TCS	4140	3739	3914	4027	4088	4201	4263	4437
TATACONSUME	1007	980	992	1000	1005	1013	1018	1031
TATAMOTORS	840	801	819	829	837	847	854	872
TATASTEEL	154	142	147	150	153	156	158	163
TECHM	1694	1550	1613	1653	1675	1716	1738	1801
TRENT	6955	6128	6563	6759	6998	7194	7432	7867
TITAN	3177	2977	3072	3124	3167	3219	3262	3357
ULTRACEMCO	11274	10841	11036	11155	11231	11350	11426	11621
WIPRO	564	507	532	548	557	573	582	607



**Board Meetings (07.11.2024)**

<b>Scrip Name</b>	<b>Industry</b>	<b>Meeting Purpose</b>
21STCENMGM	Financial Services	Quarterly Results
7TEC	Information Technology	Quarterly Results
AAVAS	Financial Services	Quarterly Results
ABBOTINDIA	Healthcare	Quarterly Results
ABFRL	Consumer Services	Quarterly Results
ABIRAFN	Financial Services	Quarterly Results
ACLGATI	Services	Quarterly Results
ADARSH	Services	Quarterly Results
ADITYASP	Textiles	Quarterly Results
AEL	Capital Goods	Quarterly Results
AGI	Capital Goods	Quarterly Results;General
AKCAPIT	Financial Services	Interim Dividend;Quarterly Results
AKZOINDIA	Consumer Durables	Interim Dividend;Quarterly Results
ALAN SCOTT	Media Entertainment & Publication	Quarterly Results
AMARJOTHI	Textiles	Quarterly Results;General
APLAB	Capital Goods	Quarterly Results;General
APLLTD	Healthcare	Quarterly Results;General
ARCEEIN	Capital Goods	Quarterly Results
ARIHANTCAP	Financial Services	Quarterly Results;General
ASTRAL	Capital Goods	Interim Dividend;Quarterly Results
ATHCON	Realty	Half Yearly Results
ATNINTER	Services	Quarterly Results
BAJAJELEC	Consumer Durables	Quarterly Results
BAJGLOB	Services	Quarterly Results
BERVINL	Financial Services	Quarterly Results
BFLAFL	Financial Services	Quarterly Results
BGWTATO	Automobile and Auto Components	Quarterly Results
BLAL	Financial Services	Quarterly Results
BNRUDY	Services	Quarterly Results;General
BSELALGO	Financial Services	Quarterly Results
CAPLIPOINT	Healthcare	Quarterly Results
CARYSIL	Consumer Durables	Quarterly Results
CENTENKA	Textiles	Quarterly Results
CFF	Capital Goods	General
CHDCHEM	Chemicals	General







CHPLIND	Services	Quarterly Results;General
CITADEL	Realty	Quarterly Results
CLEAN	Chemicals	Quarterly Results
COCHINSHIP	Capital Goods	Interim Dividend;Quarterly Results
CONSTRONIC	Services	Quarterly Results
CUMMINSIND	Capital Goods	Quarterly Results
DCMSRIND	Fast Moving Consumer Goods	Quarterly Results
DHANROTO	Textiles	Quarterly Results
DISAQ	Capital Goods	Quarterly Results
DYNAVSIN	Services	Quarterly Results
EMAMILTD	Fast Moving Consumer Goods	Interim Dividend;Quarterly Results
EMAMIPAP	Forest Materials	Quarterly Results
EMCURE	Healthcare	Quarterly Results
EMMESSA	Chemicals	Quarterly Results
ENKEIWHEL	Automobile and Auto Components	Quarterly Results
EPIC	Financial Services	Quarterly Results
ESCORTS	Capital Goods	Quarterly Results
EUREKAFORB	Consumer Durables	Quarterly Results
EUROTEXIND	Textiles	Quarterly Results
EVANS	Services	Bonus issue;Half Yearly Results;General;Increase in Authorised Capital
GCSL	Financial Services	Interim Dividend;Half Yearly Results
GESHIP	Services	Interim Dividend;Quarterly Results
GMMPFAUDLR	Capital Goods	Interim Dividend;Quarterly Results
GOLDIAM	Consumer Durables	Quarterly Results
GRINFRA	Construction	Quarterly Results;General
GSPL	Oil Gas & Consumable Fuels	Quarterly Results
GUJALKALI	Chemicals	Quarterly Results
GUJPETR	Chemicals	Quarterly Results
GUJSTATFIN	Financial Services	Quarterly Results
HAPPYFORGE	Capital Goods	Quarterly Results
HAWKINCOOK	Consumer Durables	Quarterly Results
HCLTD	Services	Quarterly Results
HIL	Consumer Durables	Quarterly Results
HIMTEK	Automobile and Auto Components	Quarterly Results
HINFLUR	Chemicals	Quarterly Results;General
HISARMETAL	Capital Goods	Quarterly Results
ICIL	Textiles	Quarterly Results
IMAGICAA	Consumer Services	Quarterly Results
IMFA	Metals & Mining	Interim Dividend;Quarterly Results;General
INA	Power	Half Yearly Results







INDERGR	Financial Services	Quarterly Results
INDHOTEL	Consumer Services	Quarterly Results
INDIAGLYCO	Chemicals	Quarterly Results
INDICAP	Financial Services	Quarterly Results
INDIGOPNTS	Consumer Durables	Quarterly Results
INNOVACAP	Healthcare	Quarterly Results
IRCON	Construction	Quarterly Results
ITDCEM	Construction	Quarterly Results
JAGRAN	Media Entertainment & Publication	Quarterly Results
JEL	Services	Quarterly Results;General
JIYAECO	Utilities	Quarterly Results
JOSTS	Capital Goods	Quarterly Results;General
KALPACOMME	Services	Quarterly Results
KBSINDIA	Financial Services	Quarterly Results
KENNAMET	Capital Goods	Quarterly Results
KHOOBSURAT	Textiles	Quarterly Results
KMEW	Services	Half Yearly Results
KUBERJI	Financial Services	Quarterly Results
LGBFORGE	Automobile and Auto Components	Quarterly Results
LINDEINDIA	Chemicals	Quarterly Results
LUPIN	Healthcare	Quarterly Results;General
M&M	Automobile and Auto Components	Quarterly Results;General
MAGNAELQ	Capital Goods	Quarterly Results;General
MANCREDIT	Financial Services	Quarterly Results;General
MARSONS	Capital Goods	General
MATRIMONY	Consumer Services	Quarterly Results
MCPL	Consumer Durables	Preferential Issue of shares;Issue Of Warrants;General
MERCANTILE	Services	Quarterly Results
MIDWEST	Construction Materials	Preferential Issue of shares;General
MMTC	Services	Quarterly Results
MOLDTECH	Information Technology	Quarterly Results;General
MOLDTKPAC	Capital Goods	Quarterly Results;General
NAVNETEDUL	Media Entertainment & Publication	Interim Dividend;Quarterly Results
NCC	Construction	Quarterly Results
NELCAST	Capital Goods	Quarterly Results
NHPC	Power	Quarterly Results
NILE	Metals & Mining	Interim Dividend;Quarterly Results
NITINSPIN	Textiles	Quarterly Results
NRBBEARING	Automobile and Auto Components	Quarterly Results
OMINFRA	Construction	Quarterly Results





ORGANICREC	Utilities	Half Yearly Results
OSEASPR	Services	Quarterly Results
OSWALOR	Fast Moving Consumer Goods	Quarterly Results;General
OSWAYRN	Services	Quarterly Results
PAGEIND	Textiles	Interim Dividend;Quarterly Results
PERFEPA	Forest Materials	Quarterly Results
PRINCEPIPE	Capital Goods	Quarterly Results
RCL	Consumer Services	General
RESTILE	Consumer Durables	Quarterly Results
RHIM	Capital Goods	Quarterly Results
RICHUNV	Financial Services	Quarterly Results
ROLEXRINGS	Automobile and Auto Components	Quarterly Results
RPGLIFE	Healthcare	Quarterly Results
RSTL	Capital Goods	Half Yearly Results;General
RUBFILA	Capital Goods	Quarterly Results;General
RVNL	Construction	Quarterly Results
SAB	Construction	Quarterly Results
SAFE	Consumer Services	Half Yearly Results
SAIL	Metals & Mining	Quarterly Results
SANOFI	Healthcare	Quarterly Results
SHKARTP	Forest Materials	Quarterly Results
SHREERAMA	Capital Goods	Quarterly Results
SHRENTI	Services	Quarterly Results
SHREYANIND	Forest Materials	Quarterly Results
SHYAMMETL	Capital Goods	Quarterly Results
SIL	Realty	Quarterly Results
SMARTLINK	Information Technology	Quarterly Results
SRICC	Construction Materials	Quarterly Results
STANPACK	Capital Goods	Quarterly Results
STANROS	Financial Services	Quarterly Results
STELLANT	Financial Services	Quarterly Results
STHINPA	Forest Materials	Quarterly Results
STLSTRINF	Realty	Quarterly Results
STYLEBAAZA	Consumer Services	Quarterly Results
SUBROS	Automobile and Auto Components	Quarterly Results
SUPERSPIN	Textiles	Quarterly Results;General
TARSONS	Healthcare	Quarterly Results
TASHIND	Services	Quarterly Results
TECHCON	Services	Quarterly Results
TERASOFT	Information Technology	Quarterly Results;General





THACKER	Financial Services	Quarterly Results
THIRDFIN	Financial Services	Quarterly Results
TRANSCOR	Financial Services	Interim Dividend;Quarterly Results;Employees Stock Option Plan
TRENT	Consumer Services	Quarterly Results
ULTRAMAR	Chemicals	Quarterly Results
UNIPARTS	Automobile and Auto Components	Quarterly Results
VIJAYA	Healthcare	Quarterly Results
VIPULLTD	Realty	Quarterly Results
VOLLF	Financial Services	Quarterly Results
VRWODAR	Automobile and Auto Components	Quarterly Results;General
VSSL	Capital Goods	Quarterly Results
WABAG	Utilities	Quarterly Results
WHITHAL	Services	Quarterly Results
WINDMACHIN	Capital Goods	Quarterly Results;General
WINSOMTX	Textiles	Quarterly Results
YATHARTH	Healthcare	General;Quarterly Results
ZEELEARN	Consumer Services	Quarterly Results

## Corporate Action

Scrip Code	Scrip Name	Ex-Date	Actions
500660	GLAXO	07-Nov-24	Interim Dividend - Rs. - 12.0000
532467	HAZOR	07-Nov-24	Stock Split From Rs.10/- to Rs.1/-
532504	NAVINFLUOR	07-Nov-24	Interim Dividend - Rs. - 5.0000
543988	NUVAMA	07-Nov-24	Interim Dividend - Rs. - 63.0000
540725	SHAREINDIA	07-Nov-24	Interim Dividend - Rs. - 0.5000
511218	SHRIRAMFIN	07-Nov-24	Interim Dividend - Rs. - 22.0000
517385	SYMPHONY	07-Nov-24	Interim Dividend - Rs. - 2.0000
543232	CAMS	08-Nov-24	Interim Dividend - Rs. - 14.5000
543232	CAMS	08-Nov-24	Special Dividend - Rs. - 10.5000
523105	CROPSTER	08-Nov-24	Bonus issue 2:1
523105	CROPSTER	08-Nov-24	Stock Split From Rs.10/- to Rs.1/-
500096	DABUR	08-Nov-24	Interim Dividend - Rs. - 2.7500
522163	DIACABS	08-Nov-24	E.G.M.
526783	DRAGARWQ	08-Nov-24	Interim Dividend - Rs. - 2.5000
532947	IRB	08-Nov-24	Interim Dividend - Rs. - 0.1000





531784	KCLINFRA	08-Nov-24	Re-Issue of Forfeited Equity Shares
524202	LACTOSE	08-Nov-24	E.G.M.
544053	MOTISONS	08-Nov-24	Stock Split From Rs.10/- to Rs.1/-
532522	PETRONET	08-Nov-24	Interim Dividend - Rs. - 7.0000
532955	RECLTD	08-Nov-24	Interim Dividend - Rs. - 4.0000
532923	RGL	08-Nov-24	E.G.M.
517500	ROTO	08-Nov-24	Stock Split From Rs.2/- to Rs.1/-
543976	SHRAAITECH	08-Nov-24	E.G.M.
540212	TCIEXP	08-Nov-24	Interim Dividend - Rs. - 3.0000
505537	ZEEL	08-Nov-24	Final Dividend - Rs. - 1.0000
523367	DCMSHRIRAM	11-Nov-24	Interim Dividend - Rs. - 2.0000
533553	TDPOWERSYS	11-Nov-24	Interim Dividend - Rs. - 0.6000





07.11.2024

### Equity Research Open Recommendation

Initiated Date	Scrip Name	Product Type	Recommendation	CMP	Initiated Price	Max.Risk /Stop Loss	Max.Profit /Target
05.10.2023	ASIANPAINT	Quarterly technical ideas	Buy	2897	3215	2800	3540/3700
03.09.2024	PNBGILTS	Quarterly technical ideas	Buy	121	129	105	140/145/150
29.10.2024	BANKBARODA	Monthly technical ideas	Buy	263	253	246	265.65/278/293
31.10.2024	TEXRAIL	Monthly technical ideas	Buy	224	220.75	211.75	230/239/248
04.11.2024	AEGISLOG	Weekly technical ideas	Buy	805	818	793	840/851/867
06.11.2024	KOPRAN	Monthly technical ideas	Buy	320	320	305	336/353/371
06.11.2024	WINDMACHIN	Monthly technical ideas	Buy	216	214.8	205	225.6/237/249
06.11.2024	SJVN	Overnight Pick	Buy	115	115.3	113.55	116.65/117.90/118.95
06.11.2024	MSUMI	Overnight Pick	Buy	65	65.15	64.1	65.90/66.60/67.45

### Derivative Research Open Recommendation

Initiated Date	Scrip Name	Product Type	Recommendation	Strike	CMP	Initiated Price	Max.Risk /Stop Loss	Max.Profit /Target
28.10.2024	TCS	Derivative Strategy	Buy	NOV FUT	4151	4119	149.40 Points	149.40/200/250 Points
			Sell	4400 CE	10	15.6		
			Buy	4000 PE	26	46		
04.11.2024	ITC	Option swing trades	Buy	500 CE	3	6.35	1.3	11.2/16
06.11.2024	HAVELLS	Future swing trades	Buy	NOV FUT	1684	1679.8	1655	1705/1730/1755

### Derivative Research Close Recommendation

Initiated Date	Scrip Name	Product Type	Recommendation	Strike	Initiated Price	Exit	Gross Profit and Loss
-	-	-	-	-	-	-	-

### Equity Research Closed Recommendation

Initiated Date	Scrip Name	Product Type	Recommendation	Initiated Price	Exit	Gross Profit and Loss
05.11.2024	FSL	Overnight Pick	Buy	362	376	3867





## Research Team

### Head of Research

Mr. Saurabh Joshi

### Fundamental Team

Ms. Pravina Dali (Fundamental Research Analyst)

### Technical & Derivative Team

Mr. Dhruv Raut (Technical & Derivative Research Analyst)

Mr. Meet Joshi (Asst. Manager Research)

Mr. Manharsinh Jadeja (Technical & Derivative Research Analyst)

### Commodity & Currency Team

Mr. Rajesh Chovatiya (Commodity Asst. Manager Research)





## Research Analyst Disclaimer

### Term of Use:

Marwadi Shares and Finance Limited, (Hereinafter referred to as "MARWADI") is regulated by the Securities and Exchange Board of India ("SEBI") and is licensed to carry on the business of broking, depository services and related activities. The business of MARWADI and its Associates (list available on [www.marwadionline.com](http://www.marwadionline.com)) are organized in business of – Commodities, Financial Markets and Merchant Banking. This Report has been prepared by Marwadi Shares and Finance Limited in the capacity of a Research Analyst having SEBI Registration No. INH000002186 and distributed as per SEBI (Research Analysts) Regulations 2014.

You agree and understand that the information and material contained in this website implies and constitutes your consent to the terms and conditions mentioned below.

The content of the site and the interpretation of data are solely the personal views of the contributors. MARWADI reserves the right to make modifications and alterations to the content of the website. Users are advised to use the data for the purpose of information only and rely on their own judgment while making investment decisions. The investments discussed or recommended may not be suitable for all investors.

Trading is inherently risky and you agree to assume complete and full responsibility for the outcomes of all trading decisions that you make, including but not limited to loss of capital. None of the trading calls given by MARWADI should be construed as an offer to buy or sell any financial instruments, nor advice to do so. All comments and posts made by MARWADI and employees/owners are for information purposes only and under no circumstances should be used for actual trading. Under no circumstance s should any person make trading decisions based solely on the information discussed herein. It is informational in nature.

MARWADI, its management, and/or their employees take no responsibility for the veracity, validity and the correctness of the recommendations or other information or research. Although we attempt to research thoroughly on information provided herein, there are no guarantees in accuracy. The information presented on the site has been gathered from various sources believed to be providing correct information. MARWADI, its management, and/or employees are not responsible for errors, inaccuracies if any in the content provided on the site. Any prediction made on the direction of the stock market or on the direction of individual stocks may prove to be incorrect. Users/visitors are expected to refer to other investment resources to verify the accuracy of the data posted on this site on their own.

The content of the website cannot be copied, reproduced, republished, uploaded, posted, transmitted or distributed for any non-personal use without obtaining prior permission from MARWADI. We reserve the right to terminate the accounts of subscribers/customers, who violate the proprietary rights, in addition to necessary legal action

There are risks associated with utilizing internet and short messaging system (SMS) based information and research dissemination services. Subscribers are advised to understand that the services can fail due to failure of hardware, software, and Internet connection. While we ensure that the messages are delivered in time to the subscribers Mobile Network, the delivery of these messages to the customer's mobile phone/handset is the responsibility of the customer's Mobile Network. SMS may be delayed and/or not delivered to the customer's mobile phone/handset on certain days, owing to technical reasons that can only be addressed by the customer's Mobile Network, and MARWADI and its employees cannot be held responsible for the same in any case.

MARWADI and its owners/affiliates are not liable for damages caused by any performance, failure of performance, error, omission, interruption, deletion, defect, delay in transmission or operations, computer virus, communications line failure, and unauthorized access to the personal accounts. MARWADI is not responsible for any technical failure or malfunctioning of the software or delays of any kind. We are also not responsible for non-receipt of registration details or e-mails. Users shall bear all responsibility of keeping the password secure. MARWADI is not responsible for the loss or misuse of the password.

MARWADI is not responsible for the content of any of the linked sites. By providing access to other web-sites, MARWADI is neither recommending nor endorsing the content available in the linked websites.

You agree that the information gathered from your profile will be used to enhance your experience on the website. We will not rent or sell the profile to any third party. In case of a contest or a promotion scheme, we reserve the right to share the users profile with the sponsors. In the event of necessary credit checks and collection of payments, MARWADI can disclose such information to other authorities in good faith.

This website is for the exclusive purpose of transactions to be carried out within the territorial jurisdiction of India and all such transactions shall be governed by the laws in India. Notice is hereby given that Non Resident Indians (NRI's) and Foreign Nationals accessing this web site and opting to transact thereon shall do so after due verification at their end of their eligibility to do so. MARWADI undertakes no responsibility for such pre-eligibility of qualification on part of Non-Resident Indians (NRI's) or Foreign Nationals to transact on this website.

### GOVERNING LAW:

Transactions between you and MARWADI shall be governed by and construed in accordance with the laws of India. Any litigation regarding this agreement or any transaction between customer and MARWADI or any action at law or in equity arising out of or relating to these agreement or transaction shall be filed only in the Competent Courts of Rajkot and the customer hereby agrees, consents and submits to the jurisdiction of such courts for the purpose of litigating any such action.

### Exchanges Disclaimer:

No exchange\* shall in any manner be answerable, responsible or liable to any person or persons for any acts of omission or commission, errors, mistakes and/or violation, actual or perceived, by us or our partners, agents, associates etc, of any of the Rules, Regulations, Bye-laws of any of the exchanges, SEBI Act or any other laws in force from time to time.

None of the exchanges are liable for any information on this Website or for any services rendered by us, our employees, and our servants.


\* Exchanges here include all the Exchanges of which MARWADI is a Member currently or can become a

member in future. If you do not agree to any of the terms mentioned in this agreement, you should exit the site.

### STANDARD DISCLOSURES AS PER RESEARCH ANALYSTS REGULATIONS, 2014

#### DISCLAIMER/DISCLOSURES ANALYST CERTIFICATION

We, Saurabh Joshi (Head of Research) and Analysts, MARWADI Research Team, hereby certify that the views expressed in this report are purely our views taken in an unbiased manner out of information available to the public and believing it to be reliable. No part of our compensation is or was or in future will be linked to specific view/s or recommendation(s) expressed by us in this research report. All the views expressed herewith are our personal views on all the aspects covered in this report.







## Ratings Methodology

Analysts' ratings and the corresponding expected returns take into account our definitions of Large Caps (>₹ 300 Billion) and Mid/Small Caps (<₹ 300 Billion) or SEBI definition vide its circular SEBI/HO/IMD/DF3/CIR/P/2017/114 dated 6th October 2017, whichever is higher and as described in the Ratings Table below:

Ratings Guide (12 months)	Buy	Hold	Sell
Large Caps (>₹ 300Bn.)	15%	5%-10%	Below 5%
Mid/Small Caps (<₹ 300 Bn.)	20%	10%-15%	Below 10%

## MARWADI Investment Rating:

The ratings above have been prescribed on a potential returns basis with a timeline of up to 12 months. At times, the same may fall out of the price range due to market price movements and/or volatility in the short term. The same shall be reviewed from time to time by MARWADI. The addressee(s) decision to buy or sell a security should be based upon his/her personal investment objectives and should be made only after evaluating the stocks' expected performance and associated risks.

## Terms and conditions and other disclosures:

Marwadi Share and Finance Limited, (hereinafter referred to as "MARWADI") is engaged in the business of Stock Broking, and Depository Participant. This document has been prepared by the Research Division of MARWADI and is meant for use by the recipient only as information and is not for circulation. This document is not to be reported or copied or made available to others without prior permission of MARWADI. It should not be considered or taken as an offer to sell or a solicitation to buy or sell any security.

The information contained in this report has been obtained from sources that are considered to be reliable. However, MARWADI has not independently verified the accuracy or completeness of the same. Neither MARWADI nor any of its affiliates, its directors or its employees accepts any responsibility of whatsoever nature for the information, statements and opinion given, made available or expressed herein or for any omission therein.

Recipients of this report should be aware that past performance is not necessarily a guide to future performance and value of investments can go down as well. The suitability or otherwise of any investments will depend upon the recipient's particular circumstances and, in case of doubt, advice should be sought from an independent expert/advisor.

Either MARWADI or its affiliates or its directors or its employees or its representatives or its clients or their relatives may have position(s), make market, act as principal or engage in transactions of securities of companies referred to in this report and they may have used the research material prior to publication.

MARWADI submits that no material disciplinary action has been taken on us by any Regulatory Authority impacting Equity Research Analysis activities.

MARWADI or its research analysts or its associates or his relatives do not have any financial interest in the subject company. MARWADI or its research analysts or its associates or his relatives do not have actual/beneficial ownership of one per cent or more securities of the subject company at the end of the month immediately preceding the date of publication of the research report. MARWADI or its research analysts or its associates or his relatives do not have any material conflict of interest at the time of publication of the research report. MARWADI or its associates have not received any compensation from the subject company in the past twelve months.

MARWADI or its associates have not managed or co- managed public offering of securities for the subject company in the past twelve months or mandated by the subject company for any other assignment in the past twelve months. MARWADI or its associates have not received any compensation for brokerage services from the subject company in the past twelve months.

MARWADI or its associates have not received any compensation for products or services other than investment banking or merchant banking or brokerage services from the subject company in the past twelve months. MARWADI or its associates have not received any compensation or other benefits from the subject company or third party in connection with the research report.

MARWADI encourages independence in research report preparation and strives to minimize conflict in preparation of research report. MARWADI or its analysts did not receive any compensation or other benefits from the subject Company or third party in connection with the preparation of the research report. MARWADI or its Research Analysts do not have any material conflict of interest at the time of publication of this report.


MARWADI or its research analysts have not engaged in market making activity for the subject company. Our sales people, traders, and other professionals or affiliates may provide oral or written market commentary or trading strategies to our clients that reflect opinions that are contrary to the opinions expressed herein, and our proprietary trading and investing businesses may make investment decisions that are inconsistent with the recommendations expressed herein. In reviewing these materials, you should be aware that any or all the foregoing, among other things, may give rise to real or potential conflicts of interest.

MARWADI and its associates, their directors and employees may (a) from time to time, have a long or short position in, and buy or sell the securities of the subject company or (b) be engaged in any other transaction involving such securities and earn brokerage or other compensation or act as a market maker in the financial instruments of the subject company or act as an advisor or lender/borrower to the subject company or may have any other potential conflict of interests with respect to any recommendation and other related information and opinions.

MARWADI does not claim to be an invitation or an offer to buy or sell any financial instrument. Our Clients (Paid Or Unpaid), Any third party or anyone else have no rights to forward or share our calls or SMS or Reports or Any Information Provided by us to/with anyone which is received directly or indirectly by them. If found so then Serious Legal Actions can be taken. By accessing [www.marwadionline.com](http://www.marwadionline.com) or any of its associate/group sites, you have read, understood and agree to be legally bound by the terms of the following disclaimer and user agreement. The views and investment tips expressed by investment experts through sms or on [www.marwadionline.com](http://www.marwadionline.com) are their own, and not that of the website or its management. [www.marwadionline.com](http://www.marwadionline.com) advises users to check with certified experts before taking any investment decision.

Stock trading is inherently risky and you agree to assume complete and full responsibility for the outcomes of all trading decisions that you make, including but not limited to loss of capital. None of the stock trading calls made by [www.marwadionline.com](http://www.marwadionline.com) should be construed as an offer to buy or sell securities, nor advice to do so. All comments and posts made by [www.marwadionline.com](http://www.marwadionline.com), and employees/owners are for information purposes only and under no circumstances should be used for actual trading. Under no circumstances should any person at this site make trading decisions based solely on the information discussed herein. You agree to not make actual stock trades based on comments on the site, nor on any techniques presented nor discussed in this site or any other form of information presentation. All information is for educational and informational use only. You agree to consult with a registered investment advisor, prior to making any trading decision of any kind. You agree, by accessing this or any associated site, [www.marwadionline.com](http://www.marwadionline.com) bears no liability for any postings on the website or actions of associate site. We reserve the right to deny service to anyone. You, and not [www.marwadionline.com](http://www.marwadionline.com), assume the entire cost and risk of any trading you are suggested to undertake. You are solely responsible for making your own investment decisions. If you choose to engage in such transactions with or without seeking advice from a licensed and qualified financial advisor or entity, then such decision and any consequences flowing there from are your sole responsibility. The information and commentaries are not meant to be an endorsement or offering of any stock purchase. They are meant to be a guide only, which must be tempered by the investment experience and independent decision- making process of the subscriber. [www.marwadionline.com](http://www.marwadionline.com) or any employees are in no way liable for the use of the information by others in investing or trading in investment vehicles utilizing the principles disclosed herein. The materials and information in, and provided by, this site is not, and should not be construed as an offer to buy or sell any of the securities named in materials, services, or on-line postings.

We encourage all investors to use the information on the site as a resource only to further their own research on all featured companies, stocks, sectors, markets and information presented on the site.





**Copyright:**

This report is strictly confidential and is being furnished to you solely for your information. All material presented in this report, unless specifically indicated otherwise, is under copyright to MARWADI. None of the material, its content, or any copy of such material or content, may be altered in any way, transmitted, copied or reproduced (in whole or in part) or redistributed in any form to any other party, without the prior express written permission of MARWADI. All trademarks, service marks and logos used in this report are trademarks or service marks or registered trademarks or service marks of MARWADI or its affiliates, unless specifically mentioned otherwise.

**Statements on ownership and material conflicts of interest, compensation - MARWADI and Associates**

Sr. No.	Statement	Answers to the Best of the knowledge and belief of the MARWADI/ its Associates/ Research Analyst who is preparing this report
1	MARWADI/its Associates/ Research Analyst/ his Relative have any financial interest in the subject company? Nature of Interest (if applicable), is given against the company's name?.	NO
2	MARWADI/its Associates/ Research Analyst/ his Relative have actual/beneficial ownership of one per cent or more securities of the subject company, at the end of the month immediately preceding the date of publication of the research report or date of the public appearance?.	NO
3	MARWADI/its Associates/ Research Analyst/ his Relative have any other material conflict of interest at the time of publication of the research report or at the time of public appearance?.	NO
4	MARWADI/its Associates/ Research Analyst/ his Relative have received any compensation from the subject company in the past twelve months.	NO
5	MARWADI/its Associates/ Research Analyst/ his Relative have managed or co-managed public offering of securities for the subject company in the past twelve months.	NO
6	MARWADI/its Associates/ Research Analyst/ his Relative have received any compensation for investment banking or merchant banking or brokerage services from the subject company in the past twelve months.	NO
7	MARWADI/its Associates/ Research Analyst/ his Relative have received any compensation for products or services other than investment banking or merchant banking or brokerage services from the subject company in the past twelve months.	NO
8	MARWADI/its Associates/ Research Analyst/ his Relative have received any compensation or other benefits from the subject company or third party in connection with the research report.	NO
9	MARWADI/its Associates/ Research Analyst/ his Relative have served as an officer, director or employee of the subject company.	NO
10	MARWADI/its Associates/ Research Analyst/ his Relative have been engaged in market making activity for the subject company.	NO

Marwadi Shares and Finance Limited

**Head Office:**

Marwadi Financial Plaza, Nana Mava Main Road, Off 150 Feet Ring Road, Rajkot-360001, Gujarat(India)

**Registered Office:**

X-Change Plaza, Office No. 1201 to 1205, 12th Floor, Building No. 53E, Zone - 5 Road 5E, GIFT City, Gandhinagar – 382355, Gujarat

Phone: +91 281 6192000 / +91 281 7174000 | Email: inquiry@marwadionline.in | Website: www.marwadionline.com

Facebook /Twitter /Instagram/Linkedin: @Marwadiindia

*Disclaimer: 'Investment in securities market are subject to market risks, read all the related documents carefully before investing.'*

