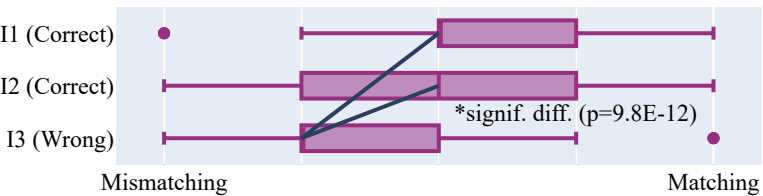
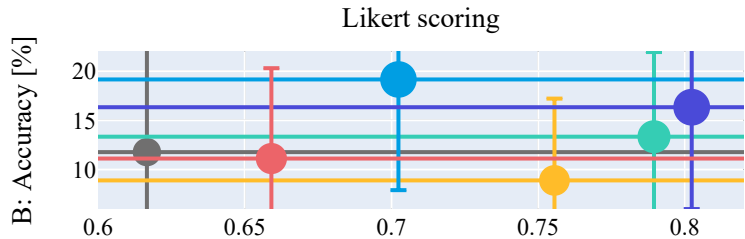
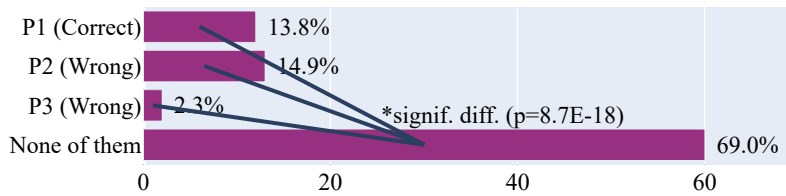


Task A: How well do the three images?



Task B: Which prompt best matches the image?



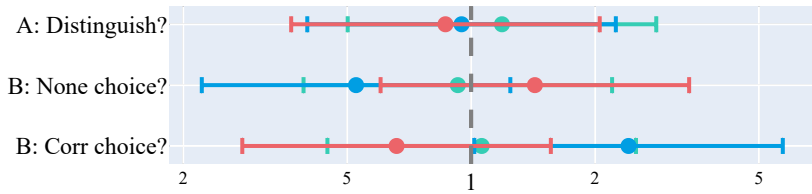
A: Mean discrimination

Group info

- Overall (N=101)
- Male (N=49)

- Devs & Experts (N=36)
- Over 32 years (N=50)

Number of participants



Odds ratio (log scale)

- Novices & Users (N=63)
- Female (N=48)
- Up to 32 years (N=49)

