

...



Relevant Posts, Happy Users

A presentation to Reddit APAC Senior Management

Leveraging machine learning techniques to improve content moderation and grow user base

By: Team DSI-23 - Kimberley Chen, Andrew Chia, Timothy Chan, Lee Shi Min

Agenda

01

**Introduction
and Problem Statement**

02

**Exploratory Data
Analysis**

03

**Modelling
and Evaluation**

04

**Conclusions and
Recommendation**





52 MILLION

52 Million Daily Users on Reddit in 2020

303.4 MILLION

303.4 Million posts on Reddit in 2020

49.2 BILLION

49.2 Billion Upvotes on Reddit in 2020

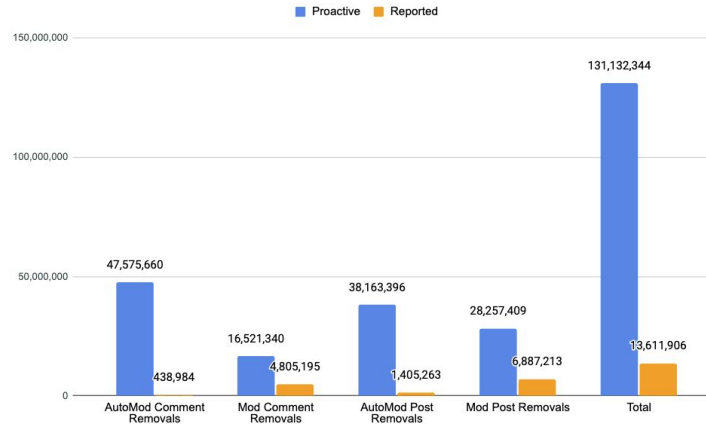


Content optimisation is a cornerstone...

- High impact on **user retention, engagement and growth**
- > 70,000 volunteer moderators are critical partners to ensure posts are safe, original, authentic
- AutoModerator tool introduced in 2019

... backed by extensive moderation efforts

More than 100
million posts
removed in 2020!



2 types of moderators:

Auto Moderator

AutoModerator is a system built into reddit that allows moderators to define "rules" to be automatically applied to posts in their subreddit.

Able to report or remove comments or submissions containing certain words or phrases

Human Moderator

Redditors who volunteer their time to help guide and create Reddit's many communities.

Able to report or remove comments or submissions containing certain words or phrases

Ban spammers or other redditors who may be breaking community rules from posting or commenting in their community.

Improving moderation efforts and content optimisation

Scope to further curate posts for relevance

Relevant posts keep users reading and engaged

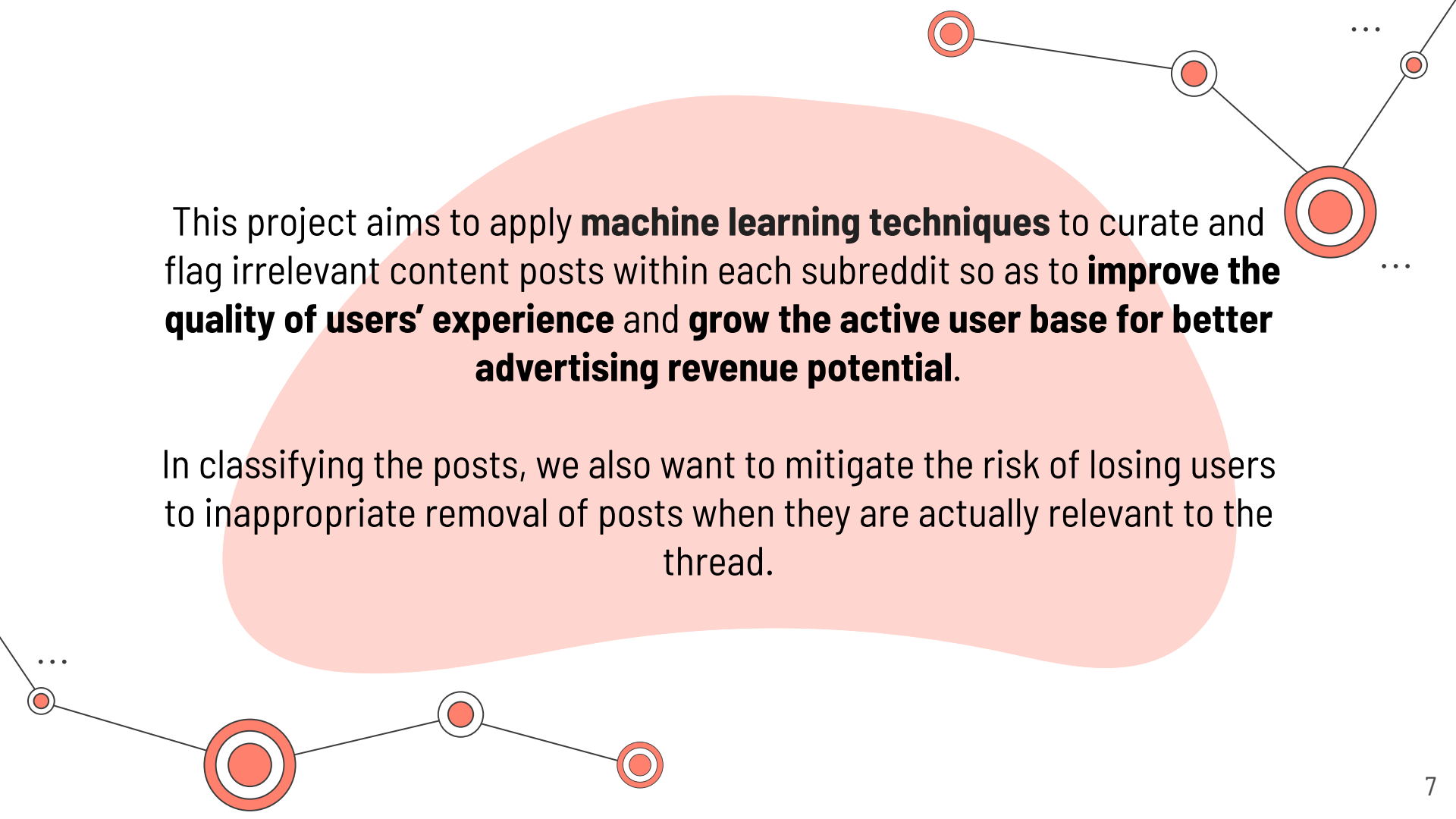


Easing moderation work

Leverage machine learning tools to help moderators complete key tasks with less time

More moderators stepping up to support communities

A more vibrant reddit community



This project aims to apply **machine learning techniques** to curate and flag irrelevant content posts within each subreddit so as to **improve the quality of users' experience** and **grow the active user base for better advertising revenue potential**.

In classifying the posts, we also want to mitigate the risk of losing users to inappropriate removal of posts when they are actually relevant to the thread.

2 Datasets that were used:

Stocks

2.9 million community members
Created on 27 June 2008

CryptoCurrency

3.3 million community members
Created on March 11 2013

Data Size:

1,700

Time Range:

July 21, Wednesday 2021 (GMT)

July 22, Thursday 2021 (GMT)

Data Size:

1,700

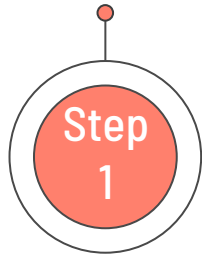
Time Range:

July 21, Wednesday 2021 (GMT)

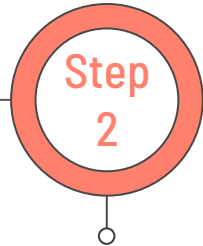
July 17, Saturday 2021 (GMT)

Outline of our Workflow

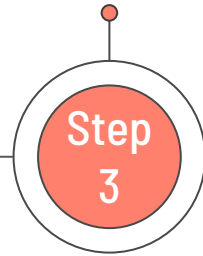
Web Scraping



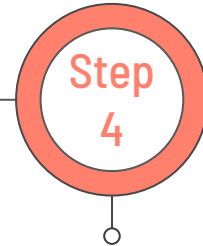
Cleaning of the Data



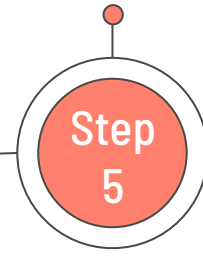
EDA



Modelling



Insights and Recommendations



Data Cleaning / Data Processing



Data Cleaning

- Filtering null values and [removed]
- Remove duplicate entries



Natural Language Processing Techniques

- Removing punctuations
- Tokenizing
- Remove stopwords
- Done lemmatization (more accurate compared to stemming)



Vectorization

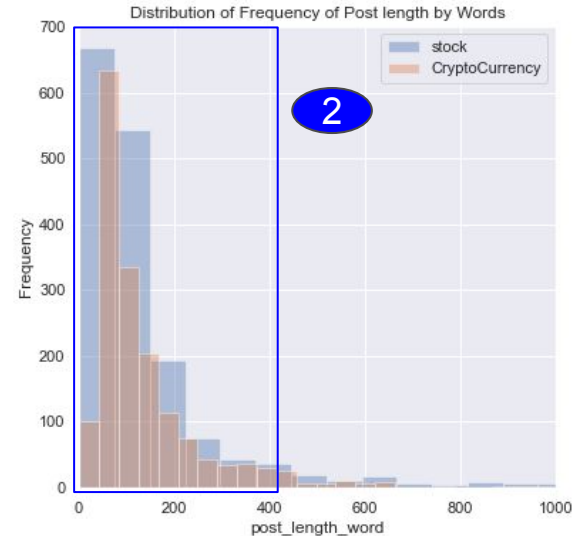
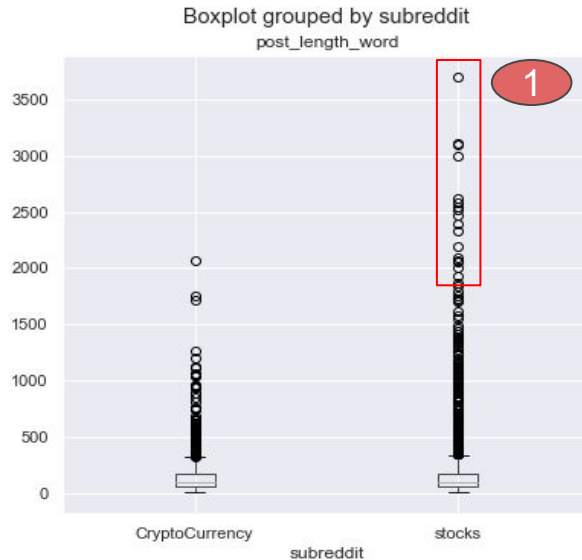
- Count Vectorization
- N-Gram Vectorization
- TF-IDF Vectorization

Exploratory Data Analysis

To understand more about 2 datasets
from **r/stocks** and **r/CryptoCurrency**

Length of subreddit posts by Word Count

- 1 Stocks subreddit have higher mean due to presence of more post >2000 words.
- 2 Based on distribution, most post from both subreddits have < 400 words.



Most related words to “stocks” & “Crypto”

By using Word Vectorization, following words are top 10 related words with ‘stocks’ and ‘crypto’

1 However, words belonging to Cryptocurrency category appears in words related to stocks.

Therefore, this highlights the potential challenge we will faced in classification modelling later.

Stocks

	Word	Word Vector Coefficient
0	dip	0.964579
1	buying	0.963334
2	sell	0.945972
3	btc	0.945943
4	buy	0.940262
5	selling	0.935968
6	eth	0.932741
7	hold	0.919836
8	spacs	0.919339
9	back	0.919201

1

Crypto

	Word	Word Vector Coefficient
0	investing	0.991024
1	hey	0.98157
2	everyone	0.980778
3	curious	0.980551
4	trying	0.9802
5	someone	0.979036
6	guy	0.978475
7	hope	0.976843
8	wondering	0.97567
9	best	0.974884

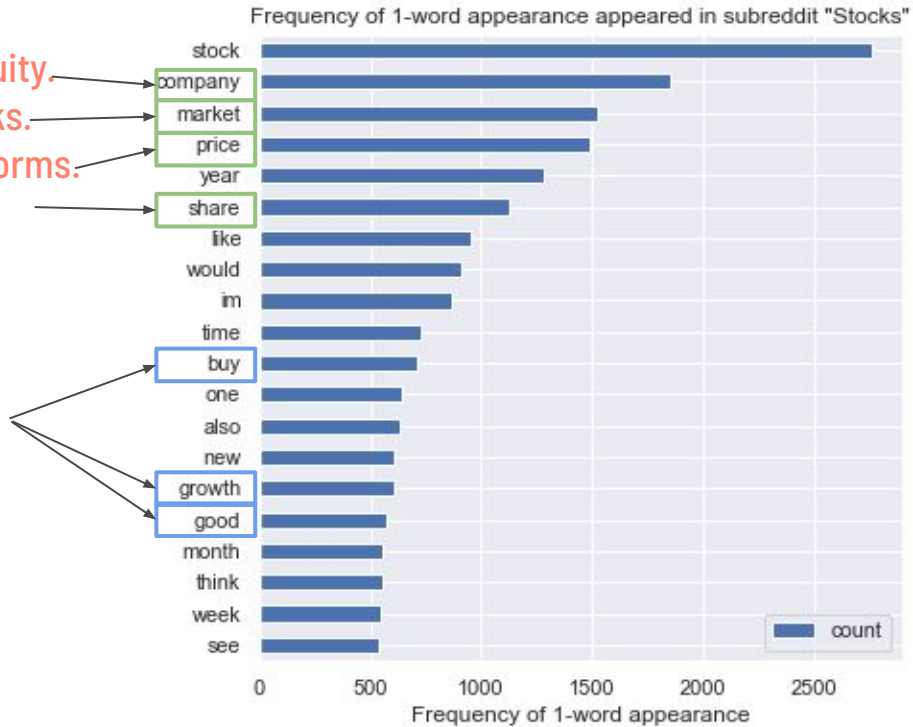
1-word appear frequently in 'Stocks'

Most words are not a surprise:

- **'company'**: Stocks is a company's equity.
- **'market'**: Place that we buy/sell stocks.
- **'price'**: Indicator on how a stock performs.
- **'share'**: Synonym to stock.

Some Insights

- There are some words that shows optimism towards the stock market
Words: **'buy'**, **'growth'**, **'good'**





...

1-word appear frequently in 'CryptoCurrency'



Most words are not a surprise:

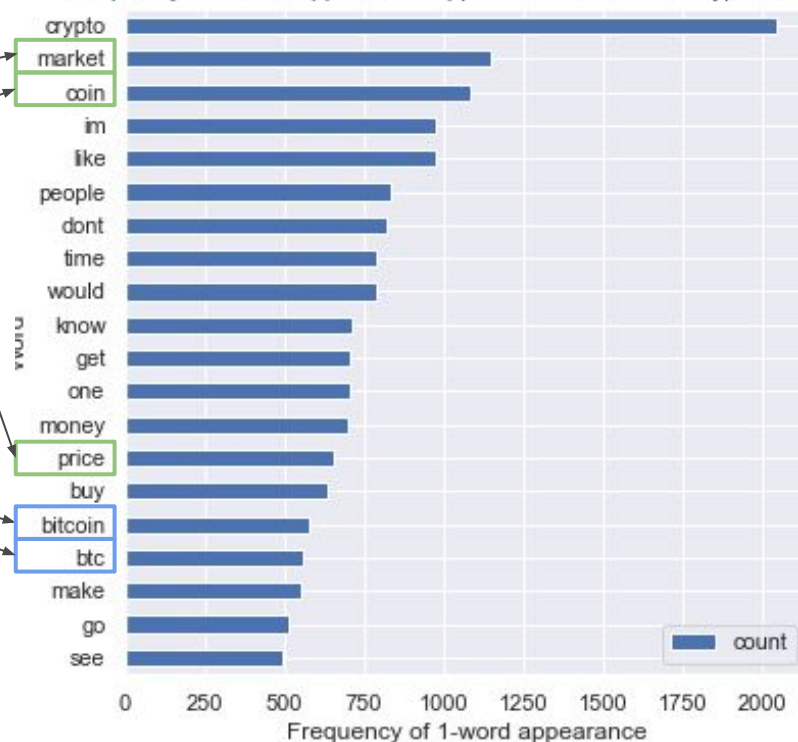
- **'market'**: Place that we buy/sell crypto.
- **'coin'**: Synonym to cryptocurrency.
- **'price'**: Indicator on how a cryptocurrency performs.

Some Insights

The most discussed cryptocurrency is Bitcoin

- Words: **'bitcoin'**, **'btc'**

Frequency of 1-word appearance appeared in subreddit "CryptoCurrency"

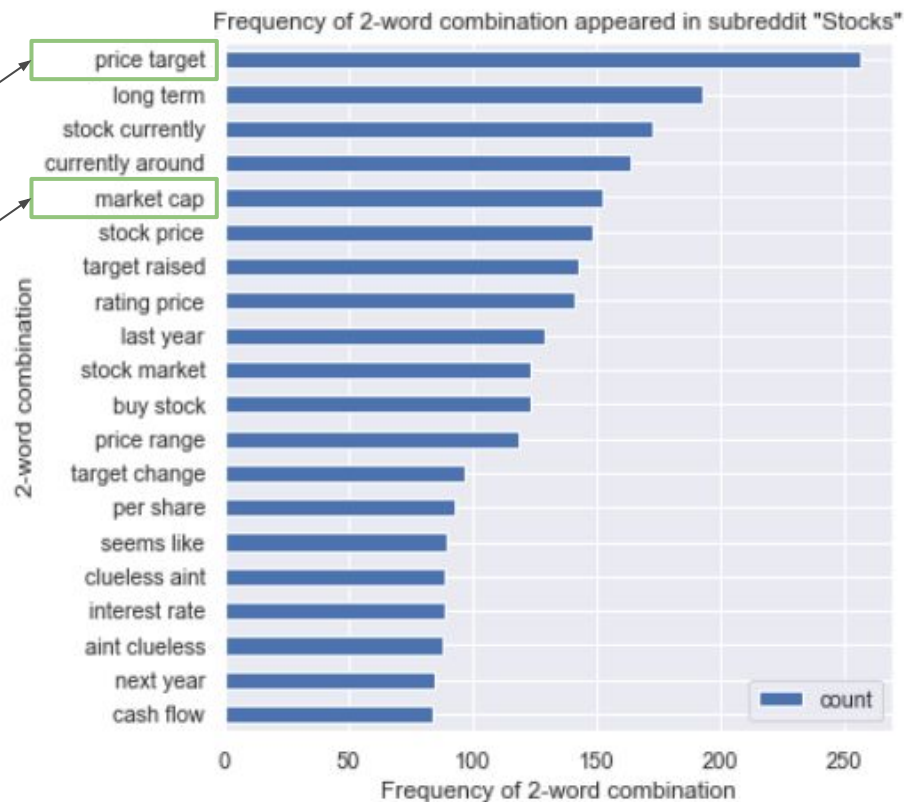


...

2-words appear frequently in 'Stocks'

Most words are not surprise:

- **'price target'**: while buying/selling stocks, people set a price target to rip the gain or to stop loss.
- **'market cap'**: total dollar market value of a company's outstanding shares of stock.



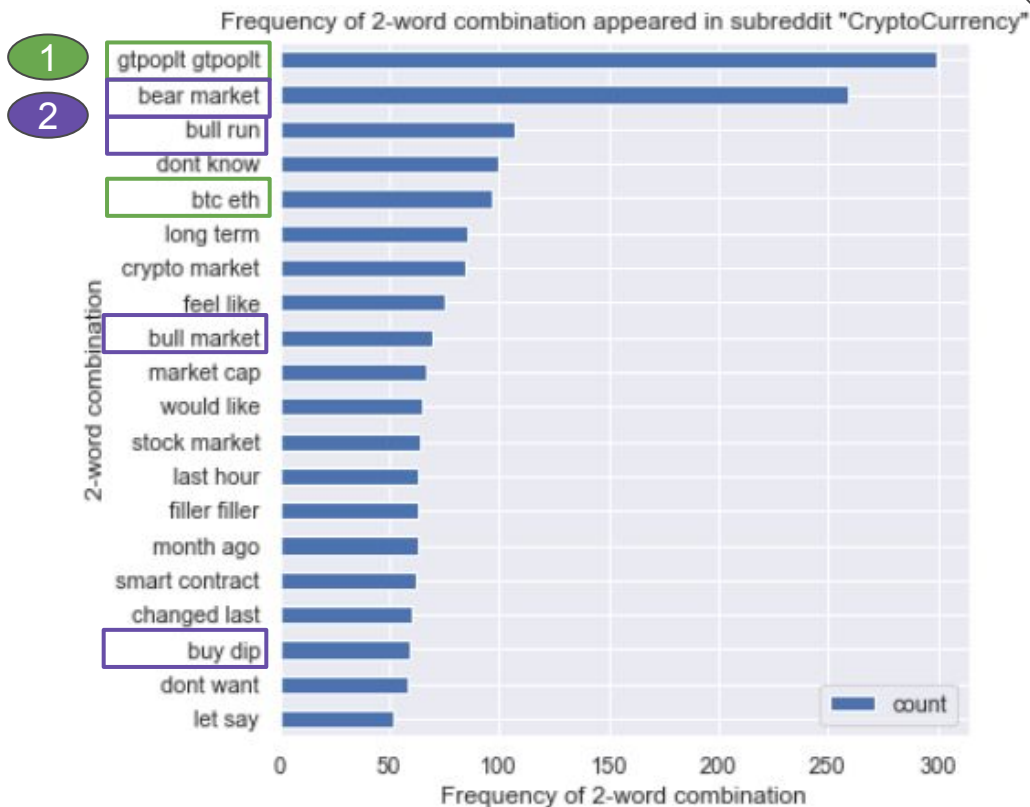


2-words appear frequently in 'CryptoCurrency'

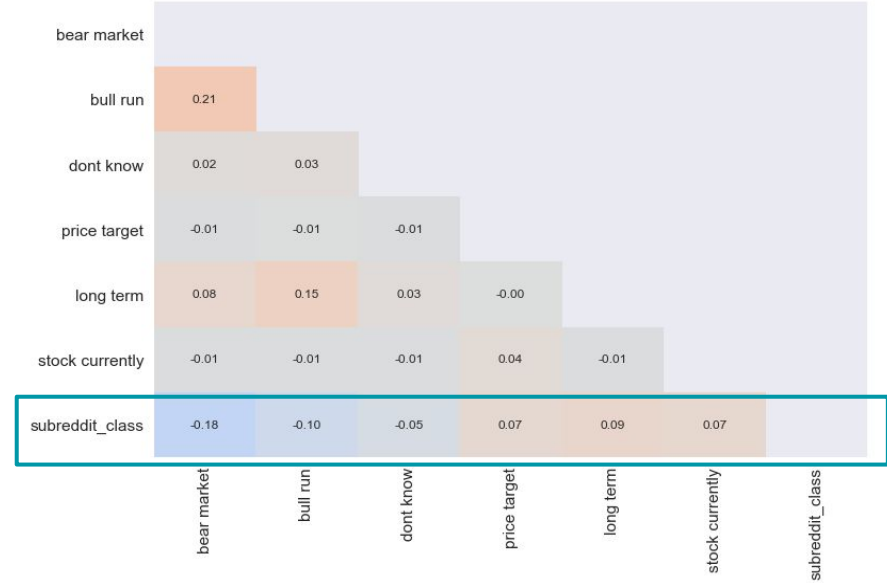
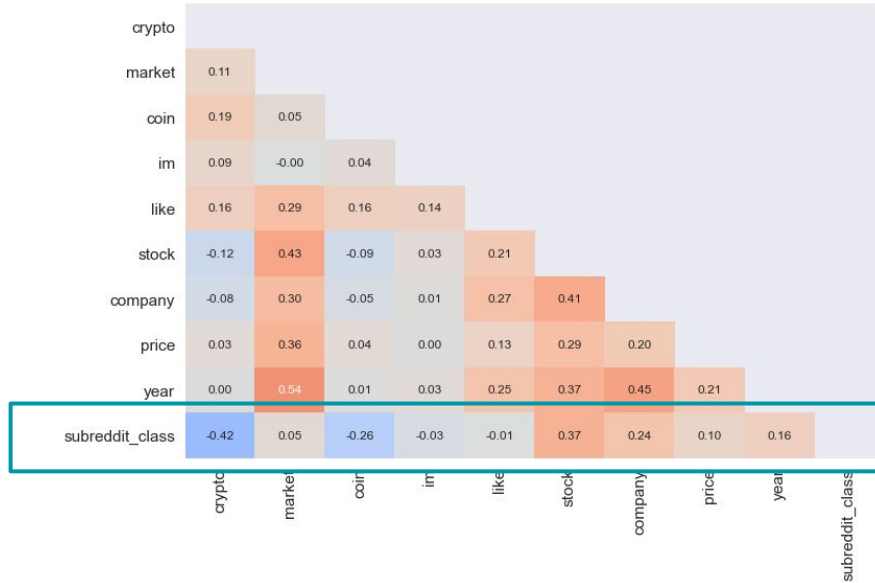
Some Insights

1 Some words indicating the more discussed cryptocurrency
"gtpoplt gtpoplt" - Gifto, PlanetPay
"btc eth" - Bitcoin, Ethereum

2 Mixed sentiments in crypto market due to high volatility
"bull run" + "bull market"
v.s.
"bear market" + "buy dip"



Heatmap for Feature Selection



- Single words show a higher correlation than word pairs to the outcome of subreddit class.
- Hence, only Count and TF-IDF vectorizers are used to convert the words to numeric values before model fitting.



Model Selection for Naïve Bayes



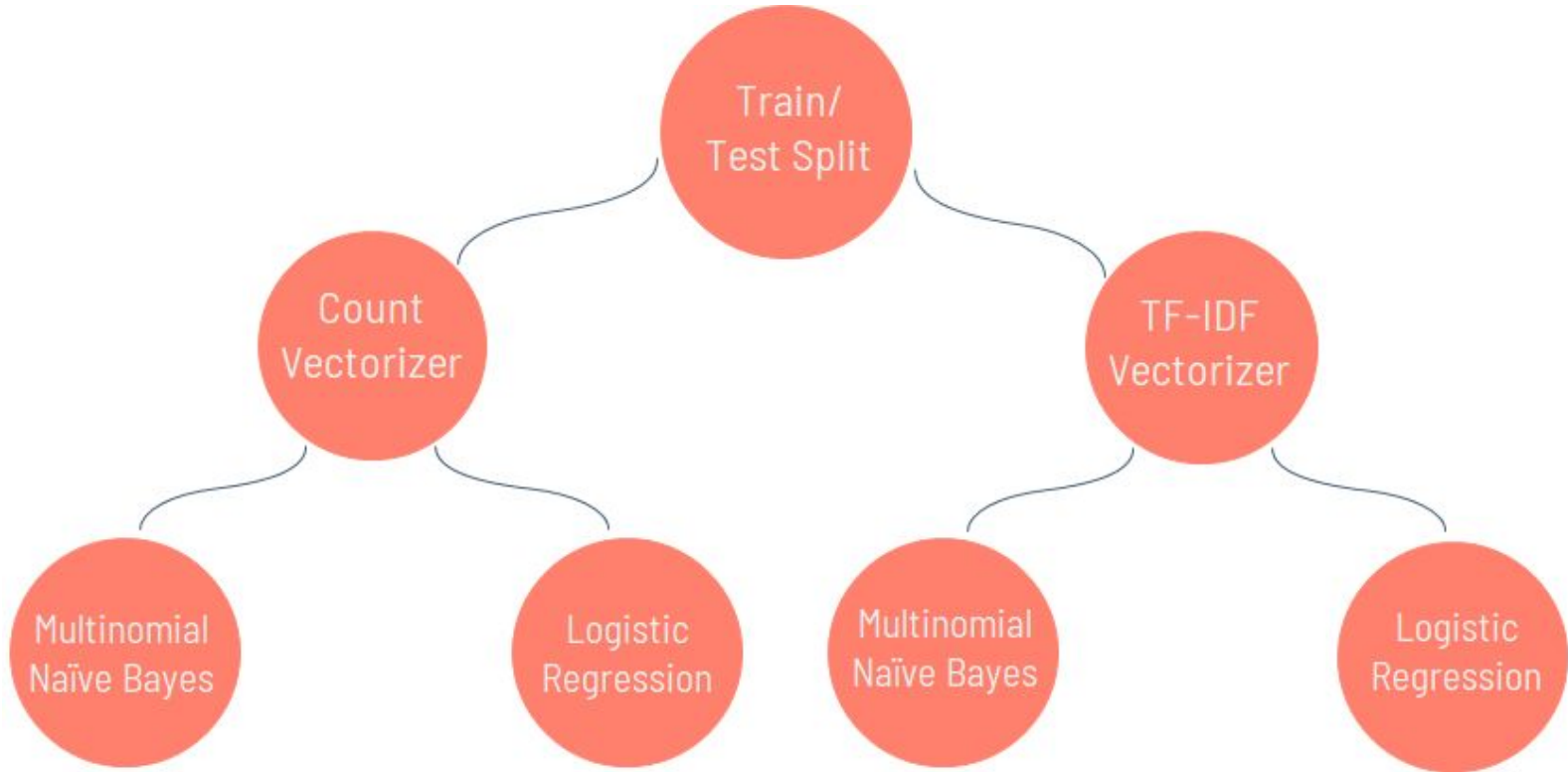
Count Vectorizer

TF-IDF Vectorizer

NB Model	Train Accuracy	Test Accuracy
Bernoulli Naïve Bayes	76.2%	72.1%
Multinomial Naïve Bayes	96.5%	93.0%
Gaussian Naïve Bayes	97.4%	80.4%

NB Model	Train Accuracy	Test Accuracy
Bernoulli Naïve Bayes	50.0%	50.0%
Multinomial Naïve Bayes	98.3%	95.0%
Gaussian Naïve Bayes	97.5%	78.7%

Model Preparation





Model Evaluation



Vectorizer	Classification Model	Accuracy	Sensitivity (Recall)
Count	Multinomial Naïve Bayes	93.0%	87.3%
Count	Logistic Regression	95.6%	95.7%
TF-IDF	Multinomial Naïve Bayes	95.0%	91.1%
TF-IDF	Logistic Regression	96.1%	97.3%

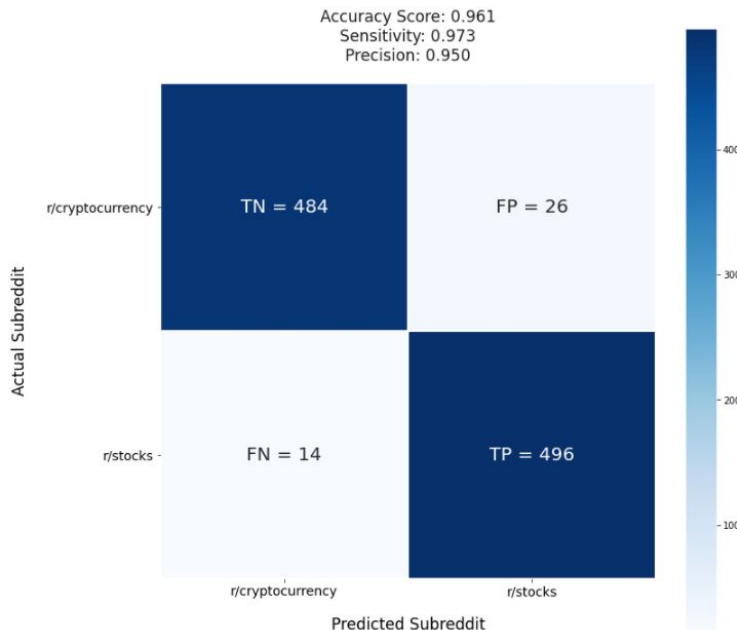
Our model performance is strong

01 Accurate classification > 96% of the time; 980 out of 1020 predictions

02 Sensitive classification ~97% relevant post detected

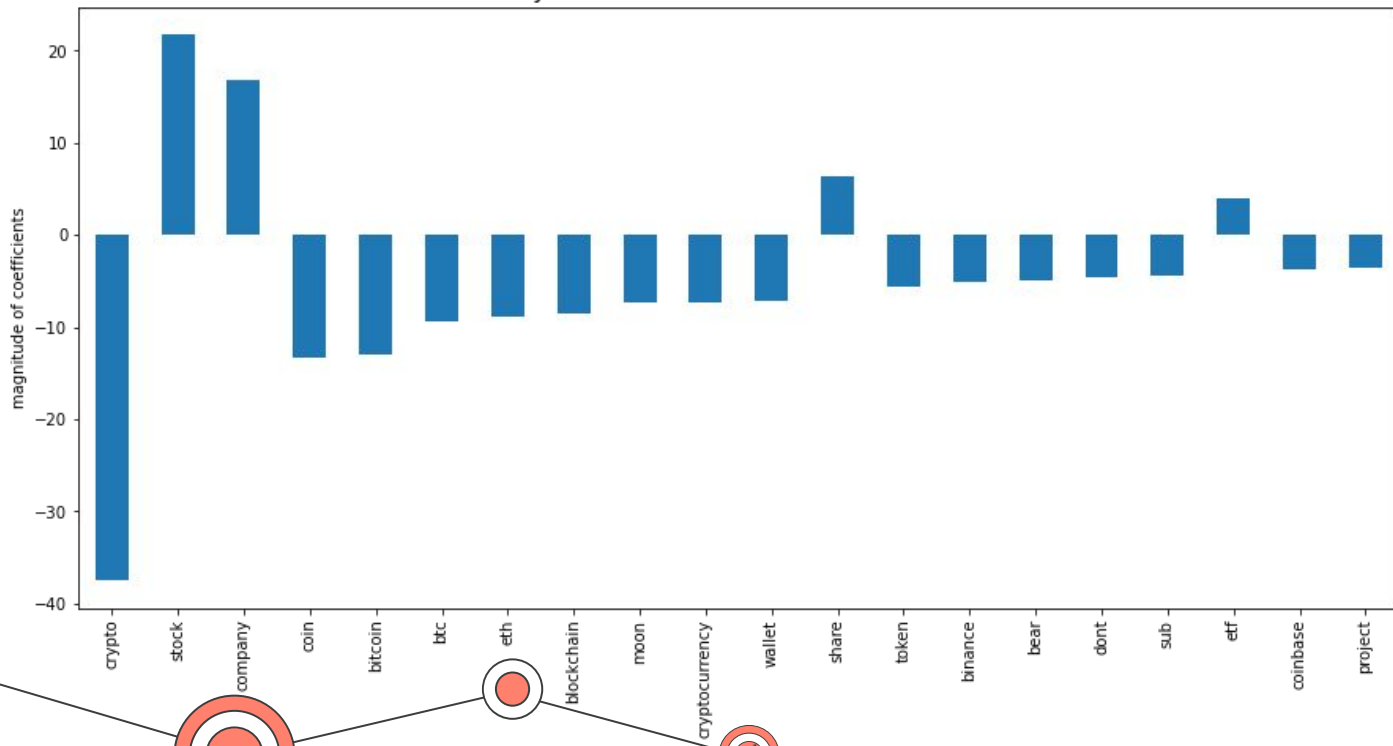
- Out of 510 relevant posts, only 14 will be mis-labelled (~3%)

Confusion Matrix for TF-IDF Logistic Regression Model



Some keywords are strong predictors of a post's relevance to r/stocks or r/CryptoCurrency

Keywords for the classification exercise



Keywords for r/stocks

Stock, company, share, etf



Keywords for r/CryptoCurrency

Crypto, coin, bitcoin, btc, eth



Recommendations



01

Deploy the model for testing with live data

Given the strong performance of the model (96% accuracy score and 97% sensitivity score), we can benefit from deploying the model for pilot testing on the reddit platform.

02

Flag posts classified as irrelevant for moderators' assessment

There is a risk of incurring user frustrations if relevant posts are removed as a result of the model misclassification. To minimize wrongful post(s) removal, we can use the model's recommendation to flag posts for moderators' consideration.

03

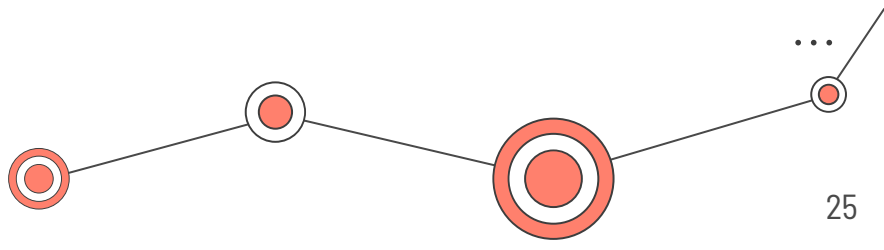
Share keywords insights with the moderators

This can help moderators set rules for content posting using the AutoModerator to ensure irrelevant topics will not be posted within the community.



Future Steps



1. **Collect data samples across a longer time (e.g. the past year) for training and model optimisation** to pre-empt risk that the topics of discussion and keywords may change across different times of the year
 2. **Train the data using irrelevant posts from more than one source**
 3. **Train and further optimise the model for production across more subreddit communities**
- 



Thanks!

Do you have any questions?

CREDITS: This presentation template was created by **Slidesgo**, including icons by **Flaticon**, infographics & images by **Freepik** and illustrations by **Stories**