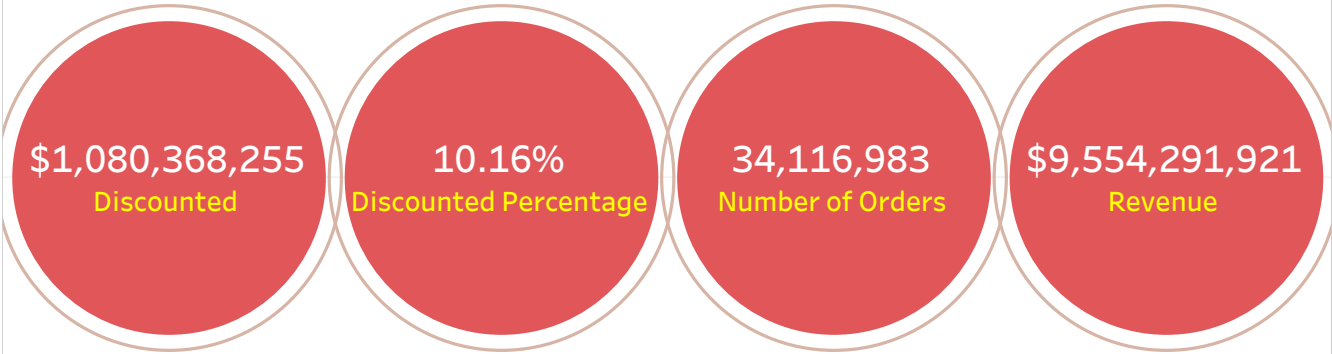
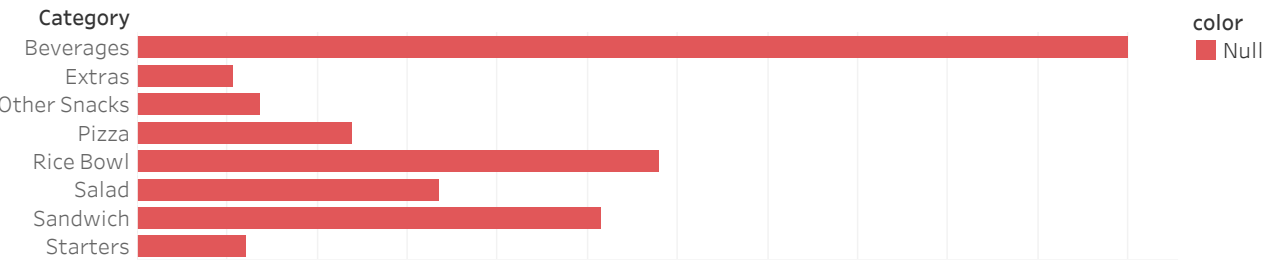


BAN



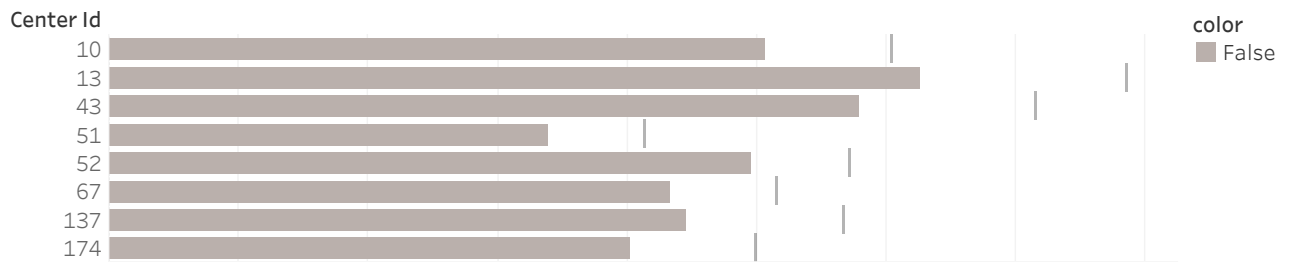
Sum(0) and sum(0) for each Discounted, Discounted Percentage , Number of Orders and Revenue. The marks are labeled by Discounted, Discounted Percentage , Number of Orders, Revenue, Discounted, Discounted Percentage , Number of Orders and Revenue. The data is filtered on filter year, which keeps True.

Category



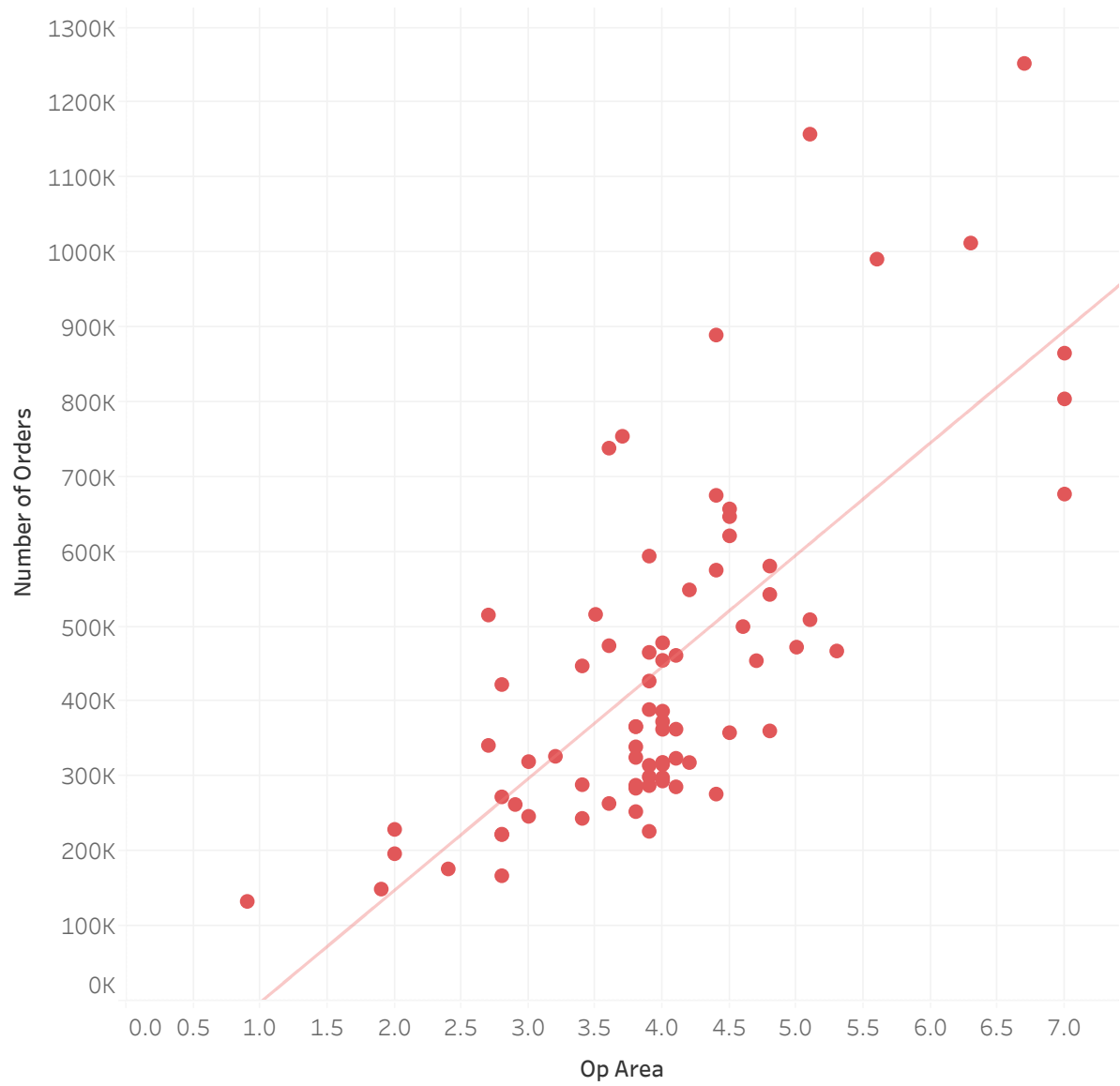
Sum of Current year orders for each Category. Color shows details about color. The data is filtered on filter year, which keeps True. The view is filtered on Category, which has multiple members selected.

Center id



Sum of Current year orders for each Center Id. Color shows details about color. The view is filtered on Center Id, which has multiple members selected.

RELATIONSHIP BETWEEN OPERATIONAL AREA & ORDERS



Sum of Op Area vs. sum of Number of Orders. Details are shown for Center Id. The data is filtered on filter year, which keeps True.

Email

	Emailer For Promotion	0	1
--	-----------------------	---	---

Number of Orders27,497,063

Numbers of IDs123,366

Emails_Orders/IDs223

Number of Orders, Numbers of IDs and Emails_Orders/IDs broken down by Emailer For Promotion. The data is filtered on filter year, which keeps True.

Email

	Emailer For Promotion
	1

Number of Orders	6,619,920
------------------	-----------

Numbers of IDs	11,164
----------------	--------

Emails_Orders/IDs	593
-------------------	-----

Number of Orders, Numbers of IDs and Emails_Orders/IDs broken down by Emailer For Promotion. The data is filtered on filter year, which keeps True.

Homepage

	Homepage Featured	
	0	1

Number of Orders	25,648,712
------------------	------------

Numbers of IDs	118,724
----------------	---------

Homepage_Orders/IDs	216
---------------------	-----

Number of Orders, Numbers of IDs and Homepage_Orders/IDs broken down by Homepage Featured. The data is filtered on filter year, which keeps True.

Homepage

	Homepage Featured	1
--	-------------------	---

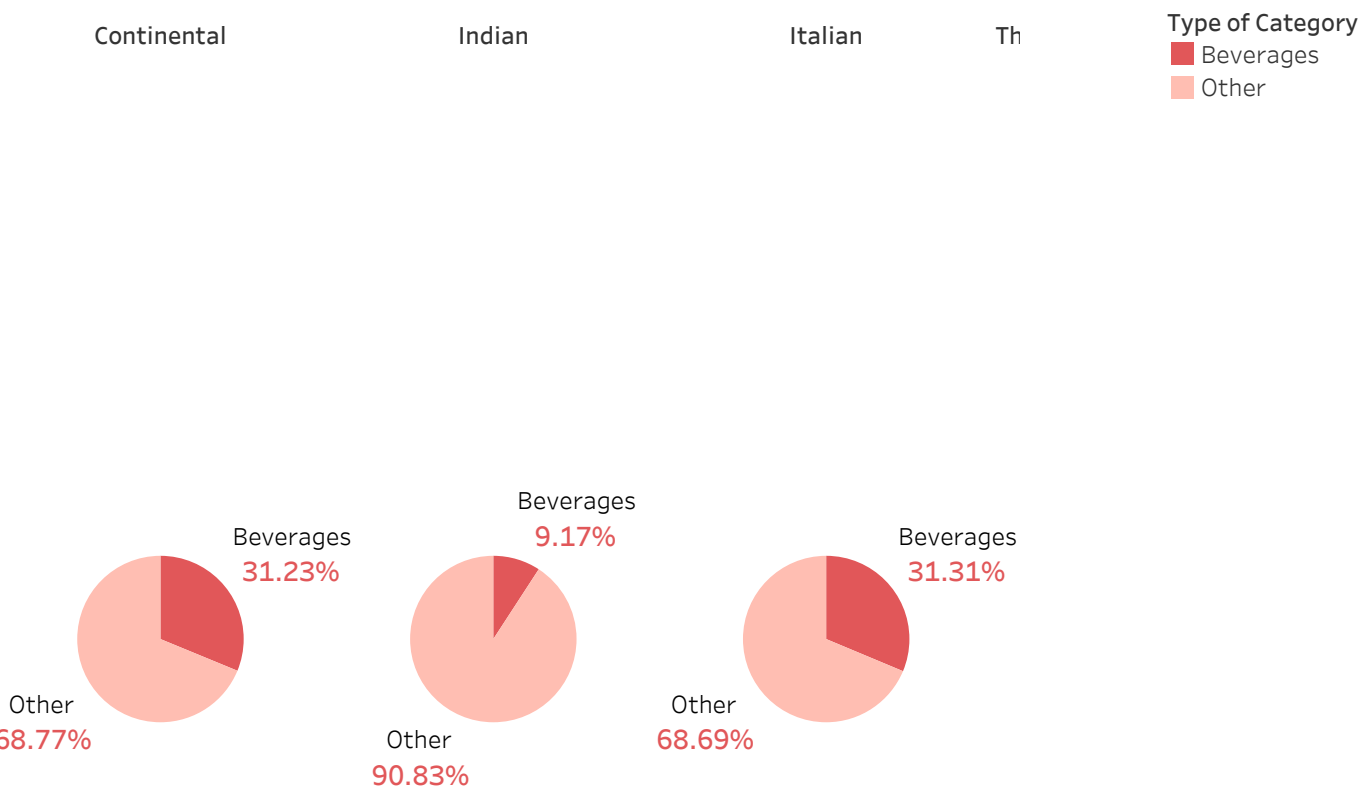
Number of Orders	8,468,271
------------------	-----------

Numbers of IDs	15,806
----------------	--------

Homepage_Orders/IDs	536
---------------------	-----

Number of Orders, Numbers of IDs and Homepage_Orders/IDs broken down by Homepage Featured. The data is filtered on filter year, which keeps True.

Beverages - others

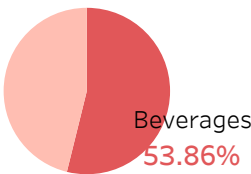


Calculation1 and Type of Category broken down by Cuisine. Color shows details about Type of Category. The marks are labeled by Calculation1 and Type of Category. The data is filtered on filter year, which keeps True.

Beverages - others

Thai

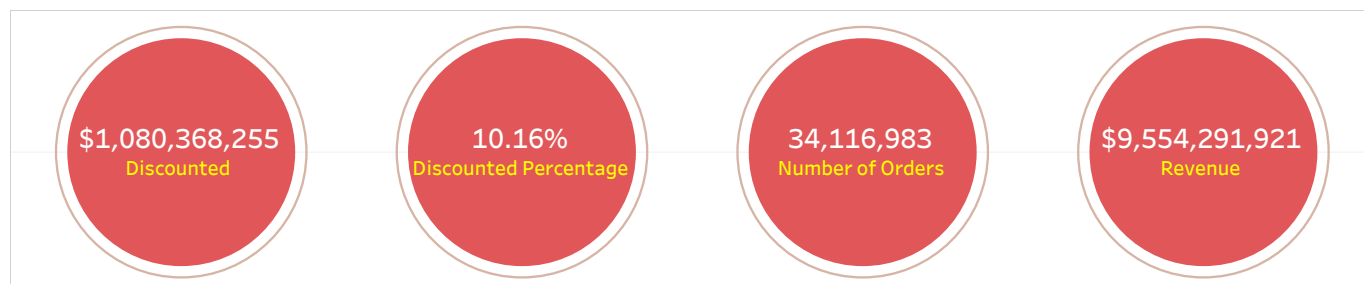
Type of Category
Beverages
Other



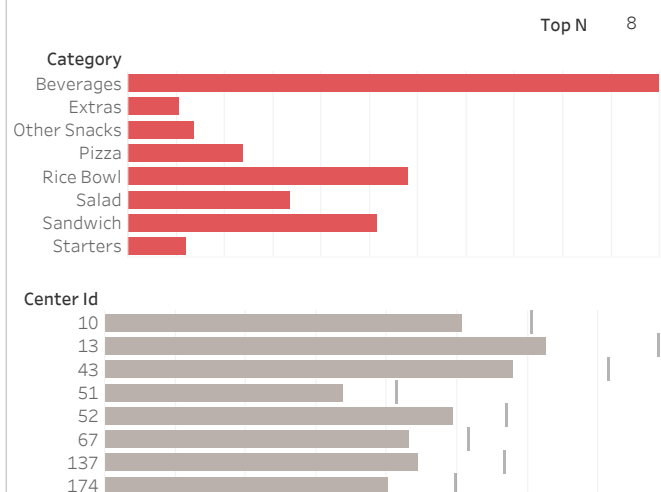
Calculation1 and Type of Category broken down by Cuisine. Color shows details about Type of Category. The marks are labeled by Calculation1 and Type of Category. The data is filtered on filter year, which keeps True.

2022 MEAL ORDERS

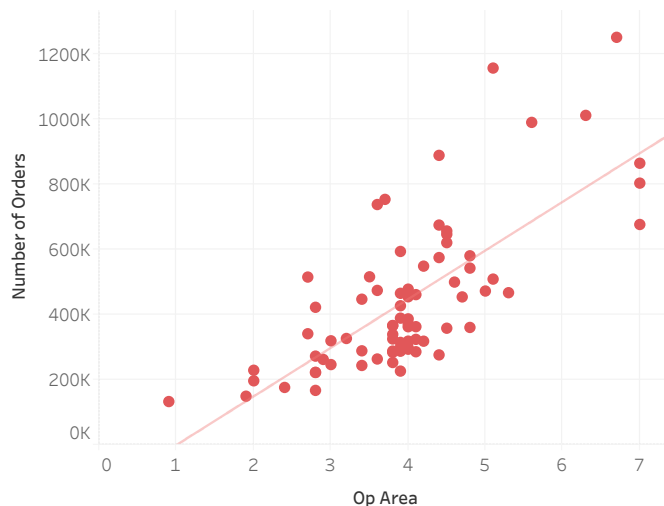
Select Year
2022



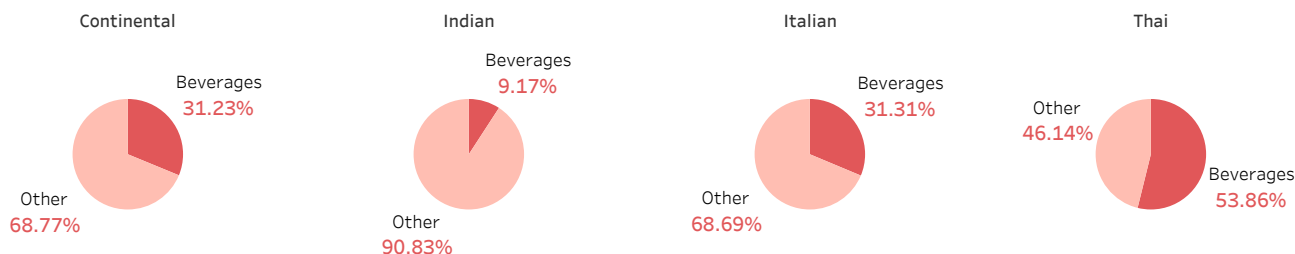
ORDERS BY CATEGORIES & CENTERS



RELATIONSHIP BETWEEN OPERATIONAL AREA & ORDERS



BEVERAGES BY CUISINE



EFFECTIVE MODE OF PROMOTION

	Emailer For Promotion			Homepage Featured	
	0	1		0	1
Number of Orders	27,497,063	6,619,920	Number of Orders	25,648,712	8,468,271
Numbers of IDs	123,366	11,164	Numbers of IDs	118,724	15,806
Emails_Orders/IDs	223	593	Homepage_Orders/IDs	216	536