





Type		Findings	Findings Increase	Percent Increase
 Bill Back		\$ 3,721,021.43		
2016		\$ 964,563.00		
2017		\$ 967,932.36	\$ 3,369.36	0%
2018		\$ 1,788,526.07	\$ 820,593.71	85%
 Off Invoice		\$ 17,500,181.04		
2016		\$ 4,242,206.75		
2017		\$ 4,824,115.61	\$ 581,908.86	14%
2018		\$ 8,433,858.68	\$ 3,609,743.07	75%
 Placement		\$ 39,114,422.11		
2016		\$ 11,065,456.38		
2017		\$ 17,134,079.02	\$ 6,068,622.64	55%
2018		\$ 10,914,886.71	\$ (6,219,192.31)	-36%
Grand Total		\$ 60,335,624.58	\$ 10,498,959.42	