

School of Physics and Engineering
ITMO University

updated: August 16, 2022

Title

Ivan Ivanov

Speciality 01.04.05
Optics (Physics and Mathematics)

PhD thesis

Supervisor: Ivan Ivanov, PhD

Saint-Petersburg, Russia
2022

Table of contents

Peðepar	6
Synopsis	9
Introduction	11
Chapter 1. Random	13
1.1 Refs	13
1.2 Units	13
Chapter 2. Second chapter	15
Chapter 3. Third chapter	16
Chapter 4. Forth chapter	17
Conclusion	18
List of abbreviations	19
Glossary	20
List of figures	21
List of tables	22
References	23
Acknowledgements	24
Appendix A. Something very important	25
Appendix B. (mandatory) Texts of author's key publications	26

Реферат

Общая характеристика диссертации

Актуальность.

Цель исследования.

Научные задачи.

Методы исследования.

Основные положения, выносимые на защиту.

1. Ваше первое положение на русском.
2. Ваше второе положение на русском.

Научная новизна.



Figure 1 — Knuth

Теоретическая значимость.

Практическая значимость.

Достоверность.

Аппробация работы.

Личный вклад автора.

Объём и структура работы. Диссертация состоит из введения, 4 глав, заключения и 2 приложений. Полный объём диссертации составляет 30 страниц, включая 3 рисунка и 1 таблицу. Список литературы содержит 2 наименования.

Основное содержание работы

В Главе 1...

Публикации автора по теме диссертации

Основные результаты по теме диссертации изложены в 2 публикациях. Из них 1 опубликовано в изданиях, индексируемых в базе цитирования Scopus.

В международных изданиях, индексируемых в базе данных Scopus:

1. Acoustic Radiation Force and Torque on Small Particles as Measures of the Canonical Momentum and Spin Densities / I. D. Toftul [et al.] // Phys. Rev. Lett. — 2019. — Oct. — Vol. 123, no. 18. — P. 183901. — URL: <https://doi.org/10.1103/PhysRevLett.123.183901>.

В международных изданиях, индексируемых в базе данных Web of Science:

1. Optical binding via surface plasmon polariton interference / N. Kostina [et al.] // Phys. Rev. B. — 2019. — Mar. — Vol. 99, no. 12. — P. 125416. — URL: <https://doi.org/10.1103/PhysRevB.99.125416>.

Список всех публикаций автора по теме диссертации:

1. Optical binding via surface plasmon polariton interference / N. Kostina [et al.] // Phys. Rev. B. — 2019. — Mar. — Vol. 99, no. 12. — P. 125416. — URL: <https://doi.org/10.1103/PhysRevB.99.125416>.
2. Acoustic Radiation Force and Torque on Small Particles as Measures of the Canonical Momentum and Spin Densities / I. D. Toftul [et al.] // Phys. Rev. Lett. — 2019. — Oct. — Vol. 123, no. 18. — P. 183901. — URL: <https://doi.org/10.1103/PhysRevLett.123.183901>.

Synopsis

General thesis summary

Relevance of the chosen topic.

Goal.

Objectives.

Research methods.

Assertions that are presented for defense.

The novelty of research.

The scientific and technical objective.

The research object.

The research subject.

The theoretical significance.

The practical significance.

The accuracy of the obtained results.

Implementation of research results.

Approbation of research results.

Personal contribution of the author.

Thesis structure and number of pages.

Main contents of the work

In Chapter 1...

Publications.

Key results of research are described in 2 publications. Among them 1 is published in a journal indexed by Scopus.

Publications in international journals indexed by Scopus:

1. Acoustic Radiation Force and Torque on Small Particles as Measures of the Canonical Momentum and Spin Densities / I. D. Toftul [et al.] // Phys. Rev. Lett. — 2019. — Oct. — Vol. 123, no. 18. — P. 183901. — URL: <https://doi.org/10.1103/PhysRevLett.123.183901>.

List of all relevant author's publications:

1. Optical binding via surface plasmon polariton interference / N. Kostina [et al.] // Phys. Rev. B. — 2019. — Mar. — Vol. 99, no. 12. — P. 125416. — URL: <https://doi.org/10.1103/PhysRevB.99.125416>.
2. Acoustic Radiation Force and Torque on Small Particles as Measures of the Canonical Momentum and Spin Densities / I. D. Toftul [et al.] // Phys. Rev. Lett. — 2019. — Oct. — Vol. 123, no. 18. — P. 183901. — URL: <https://doi.org/10.1103/PhysRevLett.123.183901>.

Introduction

Relevance of the topic.

Goal of research.

Research objectives.

The novelty of research.

Theoretical and practical meaning of research.

Assertions presented for defense.

1. Your first statement in English.
2. Your second statement in English.

Approbation.

Accuracy of obtained results.

Implementation of research results.

Publications. Relevant publications of the author:

1. Optical binding via surface plasmon polariton interference / N. Kostina [et al.] // Phys. Rev. B. — 2019. — Mar. — Vol. 99, no. 12. — P. 125416. — URL: <https://doi.org/10.1103/PhysRevB.99.125416>.
2. Acoustic Radiation Force and Torque on Small Particles as Measures of the Canonical Momentum and Spin Densities / I. D. Toftul [et al.] // Phys. Rev. Lett. — 2019. — Oct. — Vol. 123, no. 18. — P. 183901. — URL: <https://doi.org/10.1103/PhysRevLett.123.183901>.

Thesis structure and number of pages Thesis consists of the introduction, 4 chapters, conclusion and 2 appendixes. Thesis is 30 page long, including 3 figures and 1 table. Bibliography consists of 2 items.



Figure 2 — Knuth

Chapter 1. Random

1.1 Refs

[1]

1.2 Units

Числа форматируются при помощи команды `\num`: $5,3$; $2,3 \cdot 10^8$; $12\,345,678\,90$; $2,6 \cdot 10^4$; $1 \pm 2i$; $0,3 \cdot 10^{45}$; $5 \cdot 2^{64}$; $5 \cdot 2^{64}$; $1,654 \times 2,34 \times 3,430$; $12 \times 3/4$.

Обратите внимание, что ГОСТ запрещает использование знака «-» для обозначения отрицательных чисел за исключением формул, таблиц и рисунков. Вместо него следует использовать слово «минус».



Figure 1.1 — Knuth

Table 1 — Основные величины СИ

Название	Команда	Символ
Ампер	<code>\ampere</code>	A
Кандела	<code>\candela</code>	cd
Кельвин	<code>\kelvin</code>	K
Килограмм	<code>\kilogram</code>	kg
Метр	<code>\metre</code>	m
Моль	<code>\mole</code>	mol
Секунда	<code>\second</code>	s

Размерности можно записывать при помощи команд `\si` и `\SI`: $\text{F}^2 \cdot \text{lm} \cdot \text{cd}$; $\text{J} \cdot \text{mol}^{-1} \cdot \text{K}^{-1}$; $\text{J}/(\text{mol} \cdot \text{K})$; $\text{m} \cdot \text{s}^{-2}$; $(0,10 \pm 0,05) \text{ Np}$; $(1,2 - 3\text{i}) \cdot 10^5 \text{ J} \cdot \text{mol}^{-1} \cdot \text{K}^{-1}$; $1; 2; 3; 4 \text{ T}$; $50\text{--}100 \text{ V}$.

Chapter 2. Second chapter

Chapter 3. Third chapter

[2]

Chapter 4. Forth chapter

Conclusion

List of abbreviations

Glossary

TeX : Система компьютерной вёрстки, разработанная американским профессором информатики Дональдом Кнутом

панграмма : Короткий текст, использующий все или почти все буквы алфавита

List of figures

1	Knuth	6
2	Knuth	12
1.1	Knuth	13

List of tables

1	Основные величины СИ	14
---	--------------------------------	----

References

1. Bound states in the continuum in a two-channel Fano-Anderson model / B. Grez [et al.] // Phys. Rev. A. — 2022. — July. — Vol. 106, no. 1. — P. 013719. — URL: <https://doi.org/10.1103/PhysRevA.106.013719>.
2. Optical binding via surface plasmon polariton interference / N. Kostina [et al.] // Phys. Rev. B. — 2019. — Mar. — Vol. 99, no. 12. — P. 125416. — URL: <https://doi.org/10.1103/PhysRevB.99.125416>.

Acknowledgements

Appendix A

Something very important

$$\sin(x) \approx x$$

Appendix B

(mandatory) Texts of author's key publications

Acoustic Radiation Force and Torque on Small Particles as Measures of the Canonical Momentum and Spin Densities

I. D. Toftul,^{1,2} K. Y. Bliokh^{1,3}, M. I. Petrov,² and F. Nori^{1,4}

¹Theoretical Quantum Physics Laboratory, RIKEN Cluster for Pioneering Research, Wako-shi, Saitama 351-0198, Japan

²ITMO University, Birzhevaya liniya 14, St.-Petersburg 199034, Russia

³Nonlinear Physics Centre, RSPE, The Australian National University, Canberra ACT 0200, Australia

⁴Physics Department, University of Michigan, Ann Arbor, Michigan 48109-1040, USA



(Received 29 May 2019; published 28 October 2019)

We examine acoustic radiation force and torque on a small (subwavelength) absorbing isotropic particle immersed in a monochromatic (but generally inhomogeneous) sound-wave field. We show that by introducing the monopole and dipole polarizabilities of the particle, the problem can be treated in a way similar to the well-studied optical forces and torques on dipole Rayleigh particles. We derive simple analytical expressions for the acoustic force (including both the gradient and scattering forces) and torque. Importantly, these expressions reveal intimate relations to the fundamental field properties introduced recently for acoustic fields: the canonical momentum and spin angular momentum densities. We compare our analytical results with previous calculations and exact numerical simulations. We also consider an important example of a particle in an evanescent acoustic wave, which exhibits the mutually orthogonal scattering (radiation-pressure) force, gradient force, and torque from the transverse spin of the field.

DOI: 10.1103/PhysRevLett.123.183901

Introduction.—Optical and acoustic radiation forces and torques are of great importance from both practical and fundamental points of view. On the one hand, these mechanical manifestations of the radiation power underpin optical and acoustic manipulations of small particles [1–6], atomic cooling [7–9], optomechanics [10], acoustofluidics [11,12], etc. On the other hand, radiation forces and torques reveal the fundamental momentum and angular-momentum properties of the optical and sound wave fields [13–23].

Since Kepler’s observation of the comet tail and early theoretical works by Euler and Poynting [13,14], the studies of optical and acoustic momentum and forces were developed in parallel ways. Remarkably, despite numerous works calculating radiation forces and torques acting on various small particles in optics [24–30] and acoustics [31–41], the explicit proportionality of the force and torque to the local wave momentum and spin angular momentum densities was properly established in optics only recently [42–51]. The reason for this is that, in generic inhomogeneous wave fields, the force and torque on an isotropic small absorbing particle are proportional to the canonical momentum and spin densities rather than the Poynting (kinetic) momentum and angular momentum commonly used for many decades [45–48,50,52–54].

In acoustics, such explicit connection between the radiation force (torque) and momentum (spin) in generic inhomogeneous fields has not been described so far. Moreover, the concepts of the canonical momentum and spin angular momentum densities in sound wave fields have been introduced only in very recent works [55–58].

In this Letter, we provide a simple yet accurate theory of acoustic forces and torques on small (subwavelength)

absorbing isotropic particles in generic monochromatic acoustic fields. By employing methods well-established in optics and involving the monopole and dipole polarizabilities of the particle (determined by the leading terms in the Mie scattering problem), we derive simple analytical expressions for the acoustic forces and torque. Most importantly, these expressions indeed expose the intimate relation to the canonical momentum and spin densities in the acoustic field. We show that our results agree with specific previous calculations and exact numerical simulations. We illustrate our general theory with an explicit example of the forces and torque on a small particle in an evanescent acoustic wave.

Properties of acoustic fields.—We will deal with monochromatic but arbitrarily inhomogeneous acoustic fields of frequency ω in a homogeneous dense medium (fluid or gas). The complex pressure and velocity fields, $p(\mathbf{r})$ and $\mathbf{v}(\mathbf{r})$, obey the wave equations [59]

$$i\omega\beta p = \nabla \cdot \mathbf{v}, \quad i\omega\rho\mathbf{v} = \nabla p, \quad (1)$$

where the medium is characterized by the compressibility β , the mass density ρ , and the speed of sound $c = 1/\sqrt{\rho\beta}$.

We will characterize the dynamical properties of the acoustic wave field by its energy, canonical momentum, and spin angular momentum densities. The energy density reads [59]:

$$W = \frac{1}{4}(\beta|p|^2 + \rho|\mathbf{v}|^2) \equiv W^{(p)} + W^{(\mathbf{v})}. \quad (2)$$

The canonical momentum and spin densities of acoustic fields were introduced very recently [56–58]:

$$\mathbf{P} = \frac{1}{4\omega} \text{Im}[\beta p^* \nabla p + \rho \mathbf{v}^* \cdot (\nabla) \mathbf{v}] \equiv \mathbf{P}^{(p)} + \mathbf{P}^{(v)}, \quad (3)$$

$$\mathbf{S} = \frac{\rho}{2\omega} \text{Im}(\mathbf{v}^* \times \mathbf{v}), \quad (4)$$

where $[\mathbf{v}^* \cdot (\nabla) \mathbf{v}]_i \equiv \Sigma_j v_j^* \nabla_i v_j$ [42].

The energy (2) and momentum (3) densities are represented as symmetric sums of the pressure- and velocity-related contributions, indicated by the corresponding superscripts. This is similar to the symmetric electric- and magnetic-field contributions in electromagnetism [42,45–48,52,54,60]. In contrast, the spin density (4) has only the velocity contribution because the scalar pressure field cannot generate any local vector rotation.

Note that the canonical momentum determines the orbital angular momentum density $\mathbf{L} = \mathbf{r} \times \mathbf{P}$ [45,48,52,53,58], and that the more familiar kinetic momentum density (the acoustic analog of the Poynting momentum) is given by $\mathbf{\Pi} = \mathbf{P} + \frac{1}{4} \nabla \times \mathbf{S} = (1/2c^2) \text{Re}(p^* \mathbf{v})$ [58,59]. The equivalence of the canonical and kinetic momentum and angular momentum quantities appears for their integral values for localized acoustic fields: $\langle \mathbf{P} \rangle = \langle \mathbf{\Pi} \rangle$ and $\langle \mathbf{S} \rangle + \langle \mathbf{L} \rangle = \langle \mathbf{r} \times \mathbf{\Pi} \rangle$ [45,48,52,53,58], where the angular brackets stand for spatial integration. However, here we are interested in local rather than integral field properties, which are very different in the canonical and kinetic pictures; below we show that it is the canonical quantities (3) and (4) that correspond to the force and torque on small particles.

Interaction with a small particle.—The most straightforward way to detect the momentum and angular momentum of a wave field is to measure the force and torque it produces on a probe particle [13–22,43–46,48–51,56,61]. Therefore, we consider the interaction of a monochromatic acoustic wave with a small (subwavelength) spherical isotropic particle of the radius a , density ρ_1 and compressibility β_1 , with its center at $\mathbf{r} = \mathbf{r}_0$. We allow the particle to be absorbing; i.e., the parameters $\{\rho_1, \beta_1\}$ are generally complex.

The wave-particle interaction is directly related to the wave scattering problem. For small isotropic particles, the scattered field is conveniently represented by a multipole expansion [62–64], where the small parameter is $ka \ll 1$ ($k = \omega/c$ is the wave number). For electromagnetic waves, the leading term is the dipole one [1–4,24–26], because the monopole cannot radiate transversal waves. In contrast, for longitudinal acoustic waves, the leading terms are the monopole and dipole ones, and these generally have the same order in ka [11,31]. Therefore, a small particle in an acoustic wave field can be approximated by a monopole and dipole, which are induced by the incident field and are interacting with this field (so the interaction is quadratic with respect to the field).

The oscillating monopole and dipole modes of the particle are schematically shown in Fig. 1. The monopole mode is associated with the isotropic compression or expansion of the sphere, while the dipole mode represents

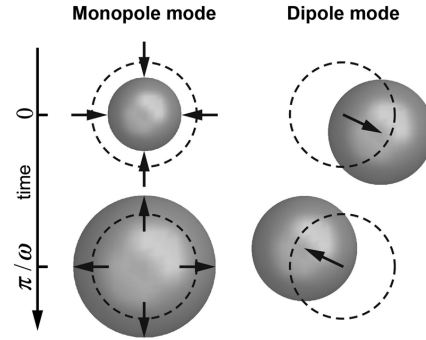


FIG. 1. The monopole and dipole oscillatory modes of a spherical particle. These modes are associated with an isotropic compression or expansion and a linear oscillatory motion of the particle, which are induced by the oscillating scalar pressure p and vector velocity \mathbf{v} fields, respectively.

oscillations of the particle position along certain direction. It is easy to see that these modes can be excited by the oscillating pressure p and velocity \mathbf{v} fields, respectively. Therefore, the induced monopole and dipole moments of the particle can be written as:

$$Q = -i\omega\beta\alpha_m p(\mathbf{r}_0), \quad \mathbf{D} = \alpha_d \mathbf{v}(\mathbf{r}_0), \quad (5)$$

where, following optical terminology, α_m and α_d are the monopole and dipole polarizabilities of the particle, and the prefactor $-i\omega\beta$ in the monopole term is introduced for the convenience in what follows and equal dimensionality of the polarizabilities. Comparing the leading terms of the multipole expansion of the acoustic Mie scattering problem with the standard expressions for the acoustic monopole and dipole radiation [63,64], we find the expressions for the polarizabilities (see the Supplemental Material [65]):

$$\alpha_m = -\frac{4\pi i}{k^3} a_0 \simeq \frac{4\pi}{3} a^3 (\bar{\beta} - 1),$$

$$\alpha_d = -\frac{4\pi i}{k^3} 3a_1 \simeq \frac{4\pi}{3} a^3 \frac{3(\bar{\rho} - 1)}{2\bar{\rho} + 1}. \quad (6)$$

Here, $\bar{\rho} = \rho_1/\rho$ and $\bar{\beta} = \beta_1/\beta$ are the relative density and compressibility of the particle, a_0 and a_1 are the first two Mie scattering coefficients, and we approximated these coefficients by the leading $(ka)^3$ term in $ka \ll 1$ (see the Supplemental Material [65]). Naturally, the monopole and dipole polarizabilities are related to the differences in the compressibilities and mass densities between the particle and the surrounding medium, respectively. These differences induce relative compression and shift of the particle as shown in Fig. 1.

Absorption rate, force, and torque.—The interaction of the induced monopole and dipole moments of the particle with the acoustic field can be described via the minimal-coupling model between the moments (5) (Q, \mathbf{D}) and the

fields (p, \mathbf{v}) . Introducing the proper dimensional coefficients, the complex interaction energy takes the form $W^{\text{int}} = \frac{1}{2}[(i/\omega)Q^*p - \rho\mathbf{D}^* \cdot \mathbf{v}]$. Notably, this energy is precisely equivalent to the energy of the electric dipole \mathbf{D} and charge Q in the electric field $\mathbf{E} = \rho\mathbf{v}$ and the corresponding electric potential $\Phi = i\omega^{-1}p$ ($\mathbf{E} = -\nabla\Phi$).

The interaction can be characterized by the rates of the energy, momentum, and angular momentum transfer between the field and the particle, which are quantified by the absorption rate, radiation force, and radiation torque, respectively [46]. First, the absorption rate is determined by the imaginary part of the interaction energy:

$$\mathcal{A} = \omega \text{Im}(W^{\text{int}}) = 2\omega [\text{Im}(\alpha_m)W^{(p)} + \text{Im}(\alpha_d)W^{(\mathbf{v})}]. \quad (7)$$

It is naturally proportional to the imaginary parts of the particle polarizabilities (6) (and, hence, of the parameters $\bar{\rho}$ and $\bar{\beta}$) and to the corresponding pressure- and velocity-related energy densities (2) of the field.

Second, the radiation force is associated with the gradient of the real part of the interaction energy and can be written as [3,4,26,28,29,46]:

$$\mathbf{F} = -\frac{1}{2}\text{Re}\left[\frac{i}{\omega}Q^*\nabla p - \rho\mathbf{D}^* \cdot (\nabla)\mathbf{v}\right] = \mathbf{F}^{\text{grad}} + \mathbf{F}^{\text{scat}}. \quad (8)$$

Here the gradient and scattering parts are related to the real and imaginary parts of the particle polarizabilities:

$$\mathbf{F}^{\text{grad}} = \text{Re}(\alpha_m)\nabla W^{(p)} + \text{Re}(\alpha_d)\nabla W^{(\mathbf{v})}, \quad (9)$$

$$\mathbf{F}^{\text{scat}} = 2\omega [\text{Im}(\alpha_m)\mathbf{P}^{(p)} + \text{Im}(\alpha_d)\mathbf{P}^{(\mathbf{v})}]. \quad (10)$$

These laconic expressions reveal the direct relation between the scattering force (which is associated with the absorption of phonons by the particle) and canonical momentum density (3) of the acoustic field. Importantly, by substituting the polarizabilities (6) into Eqs. (9) and (10), one can check that the gradient force exactly coincides with the force found in earlier calculations for lossless particles [11,31,36,41] ($\mathbf{F}^{\text{scat}} = 0$ in this approximation), while the scattering-force part is equivalent to that found in recent works [35,37] considering viscous fluids. Remarkably, Eqs. (8) and (9) are entirely similar to the expressions for optical radiation forces on small Rayleigh particles or atoms [3,4,24–26,28–30,42–48]. In this manner, the electric- and magnetic-dipole terms in optical equations [28,45–48] (related to the electric and magnetic fields \mathbf{E} and \mathbf{H}) correspond to the monopole and dipole terms in the acoustic equations (related to the pressure and velocity fields p and \mathbf{v}).

Using the above correspondence between the optical and acoustic interactions, we readily find the acoustic torque on a small particle. The isotropic monopole moment cannot induce any torque, and the torque originates solely from the

dipole moment \mathbf{D} of the particle. In analogy with an electric dipole in an electric field [44–46,48,49], we obtain:

$$\mathbf{T} = \frac{1}{2}\text{Re}[\rho\mathbf{D}^* \times \mathbf{v}] = \omega \text{Im}(\alpha_d)\mathbf{S}. \quad (11)$$

The very simple Eq. (11) reveals the direct connection between the spin angular momentum density (4) of the acoustic field and the radiation torque on a small absorptive particle. To the best of our knowledge, this equation has not been derived before. This general connection (entirely similar to the optical case) is very important, because it was implied without rigorous grounds in the very recent experiment measuring acoustic spin [56]. Furthermore, this connection can be seen by comparing very recent numerical simulations of the acoustic torque and analytical calculations of the spin density in the particular case of acoustic Bessel beams [40,58]. Having the simple expression (11), acoustic torques on subwavelength isotropic particles can be readily found analytically in an arbitrary acoustic field.

Equations (7)–(11) are the main results of our work. Even though some of these are equivalent to the previously known expressions (such as gradient force on lossless particles), here the acoustic absorption, forces, and torque are for the first time presented in a unified and physically clear form. All these quantities are determined by the fundamental energy, momentum, and angular-momentum properties (2)–(4) of the field, as well as by the monopole and dipole particle polarizabilities (5) and (6). Note that all the quantities (6)–(11) behave as $\propto (ka)^3$, i.e., proportionally to the volume of the particle. This makes perfect physical sense and allows one to discriminate between various calculations of radiation forces and torques [see, e.g., torques in [33,39] with dependences $\propto (ka)^2$ and $\propto (ka)^5$, respectively]. For larger or lossless [$\text{Im}(\alpha_{m,d}) = 0$] particles, one has to involve higher-order terms in ka (see below).

Example: Forces and torques in an evanescent acoustic field.—To illustrate the above general theory, we consider a single evanescent acoustic wave with the pressure and velocity fields given by [56,57]:

$$p = Ae^{ik_z z - \kappa x}, \quad \mathbf{v} = \frac{A}{\omega\rho} \begin{pmatrix} i\kappa \\ 0 \\ k_z \end{pmatrix} e^{ik_z z - \kappa x}. \quad (12)$$

Here, A is a constant amplitude, k_z is the longitudinal propagation constant, and κ is the vertical decay constant. This example is very simple yet generic. On the one hand, the evanescent wave can be treated as a plane wave with the complex wave vector $\mathbf{k} = k_z \hat{\mathbf{z}} + i\kappa \hat{\mathbf{x}}$ (the overbar denotes the unit vectors of the corresponding axes) [45,48] (see Fig. 2), which allows one to use the exactly solvable Mie scattering problem for numerical calculations of forces and torques [82]. On the other hand, the evanescent wave is inhomogeneous, and it carries the intensity gradient ∇W , canonical momentum \mathbf{P} , and spin \mathbf{S} , which exert the gradient force (9), scattering forces (10), and the radiation

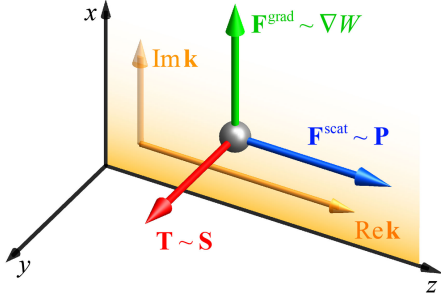


FIG. 2. A small spherical particle in the acoustic evanescent field (12), which can be treated as a plane wave with the complex wave vector $\mathbf{k} = k_z \hat{z} + i\kappa \hat{x}$. The gradient and scattering (radiation pressure) forces (9) and (10) are produced by the energy density gradient and canonical momentum (the real part of the wave vector), respectively. The torque (11) is produced by the transverse spin of the evanescent field [45,48,54,56,57].

torque (11) in the three mutually orthogonal directions [45,48,54,56,57] (see Fig. 2).

Figure 3 shows the dependences of these two forces and torque in the field (12) on the dimensionless particle radius ka for the cases of absorptive and lossless particles. We plot analytical results from Eqs. (9)–(11), valid only to leading order, $\propto (ka)^3$, and the exact numerical calculations using the Mie scattering solutions together with the momentum and angular momentum fluxes, similar to the Maxwell stress tensor approach in optics (see the Supplemental Material [65]). Note that the forces and torque are normalized by $F_0 = \pi\beta|A|^2 a^2/2$ and $T_0 = F_0/k$, so the analytical dependences (9)–(11) are linear in Fig. 3. For an absorptive particle, the analytical approximation agrees with the exact calculations for $ka \lesssim 0.3$.

To improve the accuracy of the analytical expressions (9)–(11), one can use the exact expressions for the Mie scattering coefficients a_0 and a_1 in Eq. (6) (see the Supplemental Material [65]). In this case, the monopole and dipole terms include all orders in ka , although the higher-order multipole terms are still neglected. The corresponding refined analytical dependences are shown in Fig. 3 by dashed curves, and these agree with the exact numerical calculation for $ka \lesssim 0.8$.

Note important peculiarities (also known in optics) of the scattering force and torque on lossless particles. First, the scattering (radiation-pressure) force vanishes only in the $(ka)^3$ order but is generally nonzero (see Fig. 3). The higher-order radiation-pressure force originates from the so-called “radiation friction” effect, which is described by small higher-order imaginary parts in the monopole and dipole polarizabilities [29,83,84], and also from the interference between the monopole and dipole fields [29]. Using the Mie coefficients a_0 and a_1 , we find that the higher-order imaginary parts of the polarizabilities can be written as $\tilde{\alpha}_m \simeq \alpha_m + (ik^3/4\pi)\alpha_m^2$ and $\tilde{\alpha}_d \simeq \alpha_d + (ik^3/12\pi)\alpha_d^2$, where

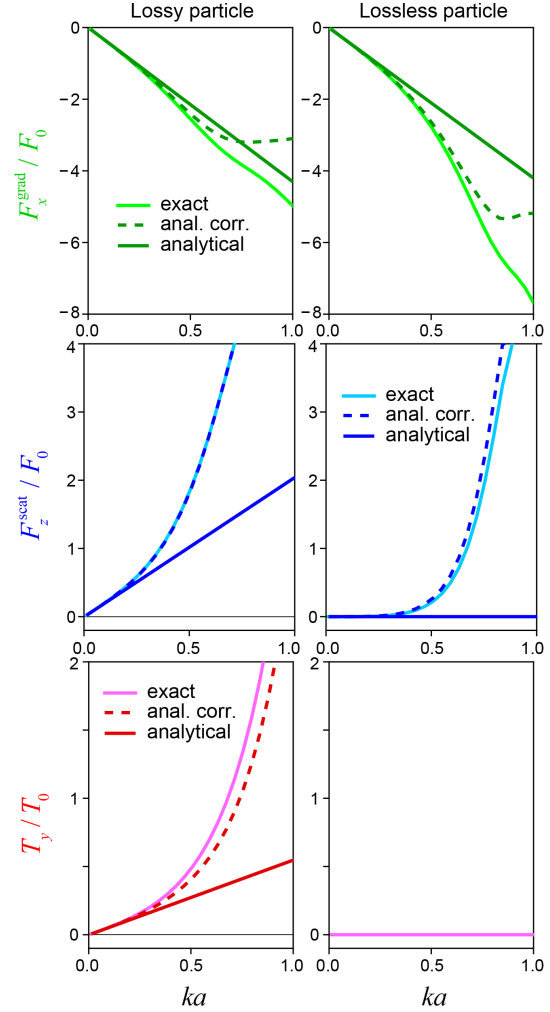


FIG. 3. Exact numerical and approximate analytical calculations of the gradient force, scattering (radiation-pressure) force, and torque on a spherical particle in the acoustic evanescent field (see Fig. 2). The field and particle parameters are these: $k_z/k = 1.34$, $\kappa/k = 0.89$, $\bar{\rho} = 2 + 0.5i$, $\bar{\beta} = 3 + 0.7i$ (the imaginary parts are omitted in the lossless-particle case). See discussion in the text.

$\alpha_{m,d}$ are the leading-order polarizabilities (6) (see the Supplemental Material [65]). Second, the radiation torque vanishes exactly for lossless spherical particles of any radius (Fig. 3). This is also similar to optics, where the radiation-friction effect produces the force but not the torque on the particle [27,49]. Thus, the simplest analytical approximations (6) and (11) coincide with the exact calculations in this case.

Conclusion.—We have presented a general theory of the interaction of a monochromatic acoustic wave field with a

small absorbing spherical particle. Our theory is based on the complex monopole and dipole polarizabilities of the particle, and it provides simple analytical expressions for the absorption rate, radiation forces (including the gradient and scattering forces), and radiation torque. Most importantly, these expressions reveal close connections with the fundamental local properties of the acoustic field: its energy, canonical momentum, and spin angular momentum densities [56–58]. Thus, one can now use acoustic forces and torques to measure the canonical momentum and spin densities of sound waves, and vice versa: use canonical momentum and spin to predict radiation forces and torques. Our work also unifies theoretical approaches to the acoustic and optical field-particle interactions and reveals close parallels between these. This provides a more fundamental understanding and new physical insights into these important problems.

We are grateful to Y. P. Bliokh, A. Y. Bekshaev, and Y. S. Kivshar for fruitful discussions. This work was partially supported by MURI Center for Dynamic Magneto-Optics via the Air Force Office of Scientific Research (AFOSR) (FA9550-14-1-0040), Army Research Office (ARO) (Grant No. W911NF-18-1-0358), Asian Office of Aerospace Research and Development (AOARD) (Grant No. FA2386-18-1-4045), Japan Science and Technology Agency (JST) (Q-LEAP program, and CREST Grant No. JPMJCR1676), Japan Society for the Promotion of Science (JSPS) (JSPS-RFBR Grant No. 17-52-50023 and JSPS-FWO Grant No. VS.059.18N), RIKEN-AIST Challenge Research Fund, the John Templeton Foundation, Russian Foundation for Basic Research (Project No. 19-32-90237), the Foundation for the Advancement of Theoretical Physics and Mathematics “BASIS,” and the Australian Research Council.

- [1] A. Ashkin, History of optical trapping and manipulation of small-neutral particle, atoms, and molecules, *IEEE J. Sel. Top. Quantum Electron.* **6**, 841 (2000).
- [2] D. G. Grier, A revolution in optical manipulation, *Nature* **424**, 810 (2003).
- [3] M. Dienerowitz, M. Mazilu, and K. Dholakia, Optical manipulation of nanoparticles: A review, *J. Nanophoton.* **2**, 021875 (2008).
- [4] S. Sukhov and A. Dogariu, Non-conservative optical forces, *Rep. Prog. Phys.* **80**, 112001 (2017).
- [5] T. Laurell, F. Petersson, and A. Nilsson, Chip integrated strategies for acoustic separation and manipulation of cells and particles, *Chem. Soc. Rev.* **36**, 492 (2007).
- [6] X. Ding, S.-C. S. Lin, B. Kiraly, H. Yue, S. Li, I.-K. Chiang, J. Shi, S. J. Benkovic, and T. J. Huang, On-chip manipulation of single microparticles, cells, and organisms using surface acoustic waves, *Proc. Natl. Acad. Sci. U.S.A.* **109**, 11105 (2012).
- [7] S. Stenholm, The semiclassical theory of laser cooling, *Rev. Mod. Phys.* **58**, 699 (1986).
- [8] S. Chu, The manipulation of neutral particles, *Rev. Mod. Phys.* **70**, 685 (1998).
- [9] W. D. Phillips, Laser cooling and trapping of neutral atoms, *Rev. Mod. Phys.* **70**, 721 (1998).
- [10] M. Aspelmeyer, T. J. Kippenberg, and F. Marquardt, Cavity optomechanics, *Rev. Mod. Phys.* **86**, 1391 (2014).
- [11] H. Bruus, Acoustofluidics 7: The acoustic radiation force on small particles, *Lab Chip* **12**, 1014 (2012).
- [12] X. Ding, P. Li, S.-C. S. Lin, Z. S. Stratton, N. Nama, F. Guo, D. Slotcavage, X. Mao, J. Shi, F. Costanzo, and T. J. Huang, Surface acoustic wave microfluidics, *Lab Chip* **13**, 3626 (2013).
- [13] R. V. Jones, Pressure of radiation, *Nature* **171**, 1089 (1953).
- [14] R. Loudon and C. Baxter, Contributions of John Henry Poynting to the understanding of radiation pressure, *Proc. R. Soc. A* **468**, 1825 (2012).
- [15] I. Brevik, Experiments in phenomenological electrodynamics and the electromagnetic energy-momentum tensor, *Phys. Rep.* **52**, 133 (1979).
- [16] R. N. C. Pfeifer, T. A. Nieminen, N. R. Heckenberg, and H. Rubinsztein-Dunlop, Momentum of an electromagnetic wave in dielectric media, *Rev. Mod. Phys.* **79**, 1197 (2007).
- [17] H. He, M. E. J. Friese, N. R. Heckenberg, and H. Rubinsztein-Dunlop, Direct Observation of Transfer of Angular Momentum to Absorptive Particles from a Laser Beam with a Phase Singularity, *Phys. Rev. Lett.* **75**, 826 (1995).
- [18] A. T. O’Neil, I. MacVicar, L. J. Allen, and M. J. Padgett, Intrinsic and Extrinsic Nature of the Orbital Angular Momentum of a Light Beam, *Phys. Rev. Lett.* **88**, 053601 (2002).
- [19] V. Garcés-Chávez, D. McGloin, M. J. Padgett, W. Dultz, H. Schmitzer, and K. Dholakia, Observation of the Transfer of the Local Angular Momentum Density of a Multiringed Light Beam to an Optically Trapped Particle, *Phys. Rev. Lett.* **91**, 093602 (2003).
- [20] K. Volke-Sepúlveda, A. O. Santillán, and R. R. Boullosa, Transfer of Angular Momentum to Matter from Acoustical Vortices in Free Space, *Phys. Rev. Lett.* **100**, 024302 (2008).
- [21] L. Zhang and P. L. Marston, Angular momentum flux of nonparaxial acoustic vortex beams and torques on axisymmetric objects, *Phys. Rev. E* **84**, 065601(R) (2011).
- [22] C. E. M. Demore, Z. Yang, A. Volovick, S. Cochran, M. P. MacDonald, and G. C. Spalding, Mechanical Evidence of the Orbital Angular Momentum to Energy Ratio of Vortex Beams, *Phys. Rev. Lett.* **108**, 194301 (2012).
- [23] A. Anhäuser, R. Wunenburger, and E. Brasselet, Acoustic Rotational Manipulation Using Orbital Angular Momentum Transfer, *Phys. Rev. Lett.* **109**, 034301 (2012).
- [24] G. A. Askar’yan, Effects of the gradient of a strong electromagnetic beam on electrons and atoms, *Sov. Phys. JETP* **15**, 1088 (1962).
- [25] J. P. Gordon, Radiation forces and momenta in dielectric media, *Phys. Rev. A* **8**, 14 (1973).
- [26] A. Ashkin and J. P. Gordon, Stability of radiation-pressure particle traps: An optical Earnshaw theorem, *Opt. Lett.* **8**, 511 (1983).
- [27] P. L. Marston and J. H. Crichton, Radiation torque on a sphere caused by a circularly-polarized electromagnetic wave, *Phys. Rev. A* **30**, 2508 (1984).

- [28] P. C. Chaumet and M. Nieto-Vesperinas, Time-averaged total force on a dipolar sphere in an electromagnetic field, *Opt. Lett.* **25**, 1065 (2000).
- [29] M. Nieto-Vesperinas, J. J. Sáenz, R. Gómez-Medina, and L. Chantada, Optical forces on small magnetodielectric particles, *Opt. Express* **18**, 11428 (2010).
- [30] D. B. Ruffner and D. G. Grier, Optical Forces and Torques in Nonuniform Beams of Light, *Phys. Rev. Lett.* **108**, 173602 (2012).
- [31] L. P. Gor'kov, On the forces acting on a small particle in an acoustical field in an ideal fluid, *Sov. Phys. Dokl.* **6**, 773 (1962).
- [32] T. Hasegawa, Comparison of two solutions for acoustic radiation pressure on a sphere, *J. Acoust. Soc. Am.* **61**, 1445 (1977).
- [33] F. H. Busse and T. G. Wang, Torque generated by orthogonal acoustic waves—Theory, *J. Acoust. Soc. Am.* **69**, 1634 (1981).
- [34] A. A. Doinikov, Acoustic radiation pressure on a compressible sphere in a viscous fluid, *J. Fluid Mech.* **267**, 1 (1994).
- [35] M. Settnes and H. Bruus, Forces acting on a small particle in an acoustical field in a viscous fluid, *Phys. Rev. E* **85**, 016327 (2012).
- [36] G. T. Silva and H. Bruus, Acoustic interaction forces between small particles in an ideal fluid, *Phys. Rev. E* **90**, 063007 (2014).
- [37] J. T. Karlsen and H. Bruus, Forces acting on a small particle in an acoustical field in a thermoviscous fluid, *Phys. Rev. E* **92**, 043010 (2015).
- [38] L. Zhang and P. L. Marston, Acoustic radiation torque on small objects in viscous fluids and connection with viscous dissipation, *J. Acoust. Soc. Am.* **136**, 2917 (2014).
- [39] G. T. Silva, Acoustic radiation force and torque on an absorbing compressible particle in an inviscid fluid, *J. Acoust. Soc. Am.* **136**, 2405 (2014).
- [40] L. Zhang, Reversals of Orbital Angular Momentum Transfer and Radiation Torque, *Phys. Rev. Applied* **10**, 034039 (2018).
- [41] X. D. Fan and L. Zhang, Trapping Force of Acoustical Bessel Beams on a Sphere and Stable Tractor Beams, *Phys. Rev. Applied* **11**, 014055 (2019).
- [42] M. V. Berry, Optical currents, *J. Opt. A* **11**, 094001 (2009).
- [43] K. Y. Bliokh, A. Y. Bekshaev, A. G. Kofman, and F. Nori, Photon trajectories, anomalous velocities and weak measurements: A classical interpretation, *New J. Phys.* **15**, 073022 (2013).
- [44] A. Canaguier-Durand, A. Cuche, C. Genet, and T. W. Ebbesen, Force and torque on an electric dipole by spinning light fields, *Phys. Rev. A* **88**, 033831 (2013).
- [45] K. Y. Bliokh, A. Y. Bekshaev, and F. Nori, Extraordinary momentum and spin in evanescent waves, *Nat. Commun.* **5**, 3300 (2014).
- [46] K. Y. Bliokh, Y. S. Kivshar, and F. Nori, Magnetoelectric Effects in Local Light-Matter Interactions, *Phys. Rev. Lett.* **113**, 033601 (2014).
- [47] A. Y. Bekshaev, K. Y. Bliokh, and F. Nori, Transverse Spin and Momentum in Two-Wave Interference, *Phys. Rev. X* **5**, 011039 (2015).
- [48] K. Y. Bliokh and F. Nori, Transverse and longitudinal angular momenta of light, *Phys. Rep.* **592**, 1 (2015).
- [49] M. Nieto-Vesperinas, Optical torque: Electromagnetic spin and orbital-angular-momentum conservation laws and their significance, *Phys. Rev. A* **92**, 043843 (2015).
- [50] E. Leader, The photon angular momentum controversy: Resolution of a conflict between laser optics and particle physics, *Phys. Lett. B* **756**, 303 (2016).
- [51] M. Antognozzi, C. R. Bermingham, R. L. Harniman, S. Simpson, J. Senior, R. Hayward, H. Hoerber, M. R. Dennis, A. Y. Bekshaev, K. Y. Bliokh, and F. Nori, Direct measurements of the extraordinary optical momentum and transverse spin-dependent force using a nano-cantilever, *Nat. Phys.* **12**, 731 (2016).
- [52] K. Y. Bliokh, A. Y. Bekshaev, and F. Nori, Dual electromagnetism: Helicity, spin, momentum and angular momentum, *New J. Phys.* **15**, 033026 (2013).
- [53] E. Leader and C. Lorce, The angular momentum controversy: What's it all about and does it matter?, *Phys. Rep.* **541**, 163 (2014).
- [54] A. Aiello, P. Banzer, M. Neugebauer, and G. Leuchs, From transverse angular momentum to photonic wheels, *Nat. Photonics* **9**, 789 (2015).
- [55] Y. Long, J. Ren, and H. Chen, Intrinsic spin of elastic waves, *Proc. Natl. Acad. Sci. U.S.A.* **115**, 9951 (2018).
- [56] C. Shi, R. Zhao, Y. Long, S. Yang, Y. Wang, H. Chen, J. Ren, and X. Zhang, Observation of acoustic spin, *Natl. Sci. Rev.*, **6**, 707 (2019).
- [57] K. Y. Bliokh and F. Nori, Transverse spin and surface waves in acoustic metamaterials, *Phys. Rev. B* **99**, 020301(R) (2019).
- [58] K. Y. Bliokh and F. Nori, Spin and orbital angular momenta of acoustic beams, *Phys. Rev. B* **99**, 174310 (2019).
- [59] L. D. Landau and E. M. Lifshitz, *Fluid Mechanics* (Butterworth-Heinemann, Oxford, 1987).
- [60] R. P. Cameron, S. M. Barnett, and A. M. Yao, Optical helicity, optical spin and related quantities in electromagnetic theory, *New J. Phys.* **14**, 053050 (2012).
- [61] L. Liu, A. Di Donato, V. Ginis, S. Kheifets, A. Amirzhan, and F. Capasso, Three-Dimensional Measurement of the Helicity-Dependent Forces on a Mie Particle, *Phys. Rev. Lett.* **120**, 223901 (2018).
- [62] C. F. Bohren and D. R. Huffman, *Absorption and Scattering of Light by Small Particles* (John Wiley & Sons, New York, 2008).
- [63] E. G. Williams, *Fourier Acoustics: Sound Radiation and Nearfield Acoustical Holography* (Elsevier, San Diego, 1999).
- [64] D. T. Blackstock, *Fundamentals of Physical Acoustics* (John Wiley & Sons, New York, 2001).
- [65] See Supplemental Material at <http://link.aps.org/supplemental/10.1103/PhysRevLett.123.183901> for the derivation of the monopole and dipole polarizabilities using the Mie theory and exact calculations of the acoustic force and torque, which includes Refs. [66–81].
- [66] K. Yosioka and Y. Kawasima, Acoustic radiation pressure on a compressible sphere, *Acta Acust. united Ac.* **5**, 167 (1955).
- [67] W. T. Doyle, Optical properties of a suspension of metal spheres, *Phys. Rev. B* **39**, 9852 (1989).
- [68] L. Jylhä, I. Kolmakov, S. Maslovski, and S. Tretyakov, Modeling of isotropic backward-wave materials composed of resonant spheres, *J. Appl. Phys.* **99**, 043102 (2006).

- [69] A. Moroz, Depolarization field of spheroidal particles, *J. Opt. Soc. Am. B* **26**, 517 (2009).
- [70] A. B. Evlyukhin, C. Reinhardt, A. Seidel, B. S. Luk'yanchuk, and B. N. Chichkov, Optical response features of Si-nanoparticle arrays, *Phys. Rev. B* **82**, 045404 (2010).
- [71] A. B. Evlyukhin, C. Reinhardt, U. Zywietz, and B. N. N. Chichkov, Collective resonances in metal nanoparticle arrays with dipole-quadrupole interactions, *Phys. Rev. B* **85**, 245411 (2012).
- [72] E. C. Le Ru, W. R. C. Somerville, and B. Augu��, Radiative correction in approximate treatments of electromagnetic scattering by point and body scatterers, *Phys. Rev. A* **87**, 012504 (2013).
- [73] P. J. Westervelt, The theory of steady forces caused by sound waves, *J. Acoust. Soc. Am.* **23**, 312 (1951).
- [74] A. J. Livett, E. W. Emery, and S. Leeman, Acoustic radiation pressure, *J. Sound Vib.* **76**, 1 (1981).
- [75] G. Maidanik, Torques due to acoustical radiation pressure, *J. Acoust. Soc. Am.* **30**, 620 (1958).
- [76] L. Zhang and P. L. Marston, Acoustic radiation torque and the conservation of angular momentum (L), *J. Acoust. Soc. Am.* **129**, 1679 (2011).
- [77] G. Maidanik, Acoustical radiation pressure due to incident plane progressive waves on spherical objects, *J. Acoust. Soc. Am.* **29**, 738 (1957).
- [78] F. G. Mitri and Z. E. A. Fellah, New expressions for the radiation force function of spherical targets in stationary and quasi-stationary waves, *Arch. Appl. Mech.* **77**, 1 (2007).
- [79] G. Gouesbet and G. Gr��han, *Generalized Lorenz-Mie Theories* (Springer, Berlin, 2011).
- [80] G. T. Silva, An expression for the radiation force exerted by an acoustic beam with arbitrary wavefront (L), *J. Acoust. Soc. Am.* **130**, 3541 (2011).
- [81] G. T. Silva, T. P. Lobo, and F. G. Mitri, Radiation torque produced by an arbitrary acoustic wave, *Europhys. Lett.* **97**, 54003 (2012).
- [82] A. Y. Bekshaev, K. Y. Bliokh, and F. Nori, Mie scattering and optical forces from evanescent fields: A complex-angle approach, *Opt. Express* **21**, 7082 (2013).
- [83] S. H. Simpson and S. Hanna, Orbital motion of optically trapped particles in Laguerre-Gaussian beams, *J. Opt. Soc. Am. A* **27**, 2061 (2010).
- [84] S. Albaladejo, R. Gomez-Medina, L. S. Froufe-Perez, H. Marinchio, R. Carminati, J. F. Torrado, G. Armelles, A. Garcia-Martin, and J. J. Saenz, Radiative corrections to the polarizability tensor of an electrically small anisotropic dielectric particle, *Opt. Express* **18**, 3556 (2010).