


Penguins!

By Toka Magdy



Introduction

We aim to explore the characteristics and distribution of penguin species in using data analysis and visualization techniques.



Table of contents

01

Project Objective

02

Data Set?

03

Data Cleaning ,
preprocessing

04

visuals?

05

Predictions ,results

Project Objective

- Understand difference between penguin species
- Identify Relationship between body measurements
- Explore variations across different islands



02- Contet of data

Data overview

species	"Adelie" , "Chinstrap" ,"Gentoo"
island	island where the penguin was found: (Torgensen , Dream , Biscoe)
Culmen depth	Bill depth , length (beak)
Culmen length	Length of the flipper (wing)
Flipper length	
Body mass	Body weigth
sex	Gender (male, female)
coments	Notes or remarks from the researchers



Data Cleaning & Preprocessing

notebook

03



Visuals & Insights

04



Penguin Population

Gentoo Penguin

Chinstrap Penguin

Total Penguins

Adelie Penguin

124

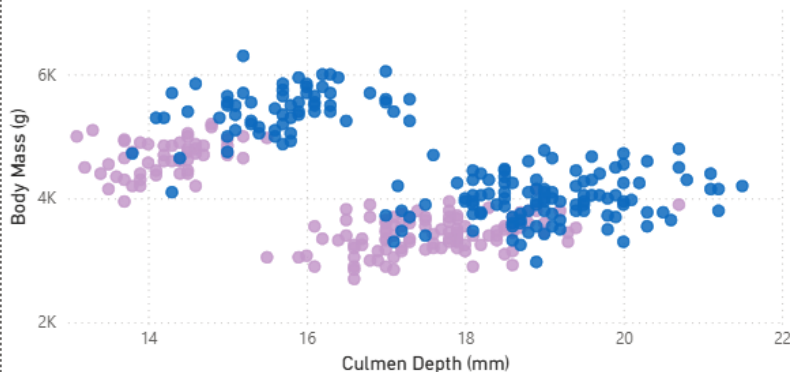
68

344

152

Culmen Depth & Body Mass by Sex,

Sex ● FEMALE ● MALE



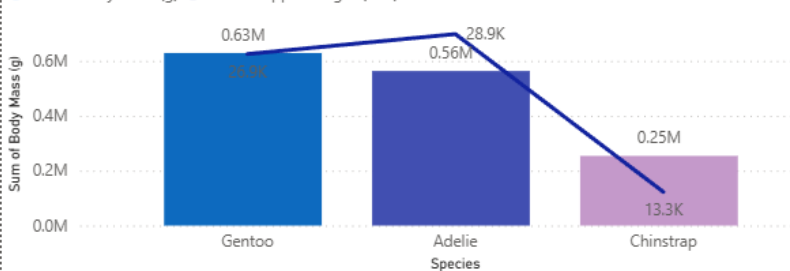
Body Mass & Flipper Length by Species,

Species ● Adelie ● Chinstrap ● Gentoo



Average Body Mass and Flipper Length by Species

● Sum of Body Mass (g) ● Sum of Flipper Length (mm)

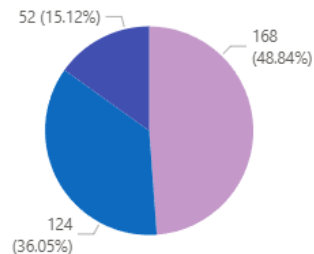


Count of Island by Island

Sex

☐ FEMALE

☐ MALE



Island

● Biscoe

● Dream

● Torgersen

Island

☐ Biscoe

☐ Dream

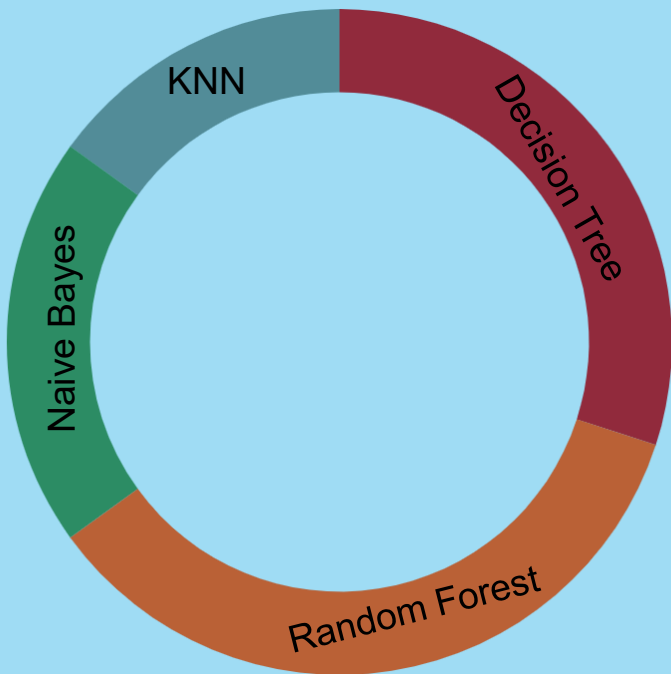
☐ Torgersen

Predictions ,results

05



prediction



Did you like the resources used in this template? Get them for free at our other websites:

Predict species:

- Decision Tree - Accuracy: 0.986
- Random Forest - Accuracy: 0.986
- Naive Bayes - Accuracy: 0.971
- KNN - Accuracy: 0.783

Predict sex

- Random Forest Classifier - Accuracy: 0.884

Thank you

