

86

+2.38%

5.63

PER
17.6

PBR
5.95

Chart

1

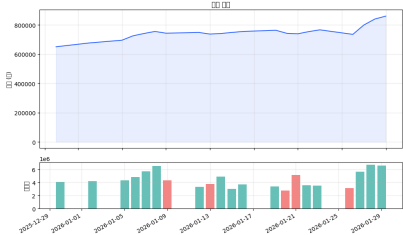
FnGuide

DART

Investing.com

1

1



RSI (14) 77.7
TRIX (15,9) 1.0185
MACD (12,26,9) 49507

| RSI | SELL | RSI 77.7 - |
|-----|------|------------|

16

-1.05%

5.75

PER
33.4

PBR
2.65

000000

000000

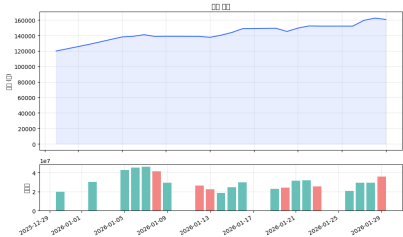
FnGuide

DART

Investing.com

000000

000000



RSI (14) 80.1
TRIX (15,9) 1.2073
MACD (12,26,9) 10896

| RSI | SELL | RSI 80.1 - |
|-----|------|------------|

53

+7.21%

2.86

PER
13.3

PBR
1.21

005380

005380

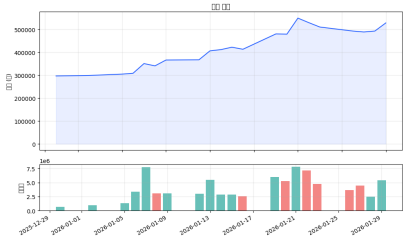
FnGuide

DART

Investing.com

005380

005380



RSI (14) 74.9

TRIX (15,9) 2.1456

MACD (12,26,9) 55187

| RSI | SELL | RSI 74.9 - |
|-----|------|------------|

1700

+2.02%

1.71

PER
-

PBR
14.42

00 0000

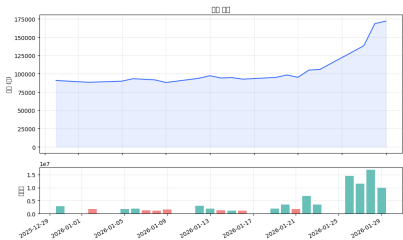
0000

FnGuide

DART 00

Investing.com

00 00



000 00

RSI (14) 86.6
TRIX (15,9) 0.7377
MACD (12,26,9) 14236

| 00 | 000 | 00 |
|-----|------|----------------------|
| RSI | SELL | RSI 86.6 - 000 00 00 |

00000000

2000

+11.81%

1.46

PER
81.0

PBR
29.39

00 0000

0000

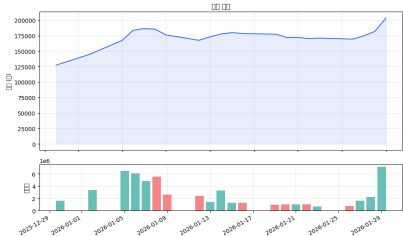
FnGuide

DART 00

Investing.com

00 00

000 00



RSI (14) 76.2
TRIX (15,9) 1.1535
MACD (12,26,9) 11415

| 00 | 000 | 00 |
|------|------|------------------------|
| RSI | SELL | RSI 76.2 - 000 00 00 |
| MACD | BUY | MACD 00000 - 000 00 00 |

9

+2.17%

9569

PER
-

PBR
7.81

034020

034020

FnGuide

DART

Investing.com

034020

034020



RSI (14)

62.7

TRIX (15,9)

0.6514

MACD (12,26,9)

3573

주식
25주

주식
+7.42%

주식
8283주

PER
687.5

PBR
14.34

주식 분석

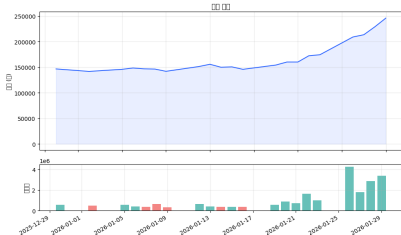
주식

FnGuide

DART

Investing.com

주식



주식

RSI (14) 85.2
TRIX (15,9) 0.5628
MACD (12,26,9) 17234

| 주식 | 주식 | 주식 |
|-----|------|--------------|
| RSI | SELL | RSI 85.2 - 주 |

035420 | KOSPI

📊📈📉📊📈📉

📊
29📈

+3.42%

📊
8065📈

PER
20.7

PBR
1.57

📊📈📉📊📈📉

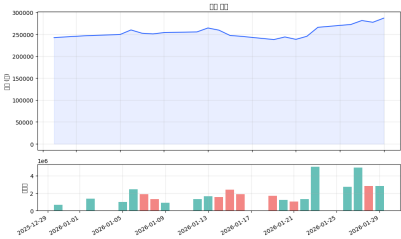
📊📈📉 FnGuide

DART 📊

Investing.com

📊 📈

📊 📈



| | |
|----------------|----------|
| RSI (14) | 68.6 📈 |
| TRIX (15,9) | 0.2061 📈 |
| MACD (12,26,9) | 7607 📈 |

4

+17.39%

8062

PER
23.4

PBR
1.87

006800

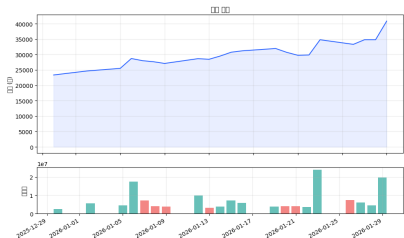
006800

FnGuide

DART

Investing.com

006800



006800

RSI (14) 80.2
TRIX (15,9) 1.3725
MACD (12,26,9) 3148

| RSI | SELL | RSI 80.2 - |
|-----|------|------------|

005935 | KOSPI

12월

12월

-1.95%

6188

PER
24.0

PBR
1.91

1월

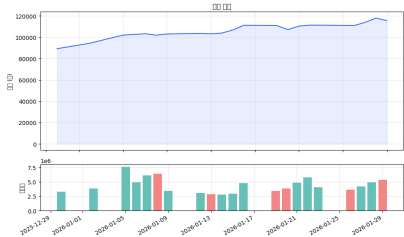
1월

FnGuide

DART

Investing.com

1월



1월

RSI (14) 74.8
TRIX (15,9) 1.0707
MACD (12,26,9) 6922

| 지표 | 현재 | 해설 |
|-----|------|------------------|
| RSI | SELL | RSI 74.8 - 과열 구간 |