

R Notebook

Small project using data visualization to provide evidence on why tennis matches take so long and how the surface, each player and tournament are significant factors

In general, players are only active (point in progress) for 15 minutes out of every hour on the court due to the given time inbetween each point

```
#install.packages("tidyverse")

#library(tidyverse)

# Install the ggplot2 package if not already installed
if (!requireNamespace("ggplot2", quietly = TRUE)) {
  install.packages("ggplot2")
}

# Load the ggplot2 package
library(ggplot2)
```

```
players_time <- read.csv("players_time.csv")
serve_times <- read.csv("serve_times.csv")
events_time <- read.csv("events_time.csv")
```

```
players_time
```

##	player	seconds_added_per_point
## 1	Dustin Brown	-6.37
## 2	Rohan Bopanna	-4.95
## 3	Chris Guccione	-4.63
## 4	Benoit Paire	-4.56
## 5	Lukas Dlouhy	-4.35
## 6	Brendan Evans	-4.25
## 7	Igor Sijsling	-4.19
## 8	Lukas Rosol	-4.13
## 9	Alexander Kudryavtsev	-4.05
## 10	Sam Querrey	-3.99
## 11	Carsten Ball	-3.99
## 12	Kristian Pless	-3.95
## 13	Alexandr Dolgoplov	-3.73
## 14	Peter Wessels	-3.61
## 15	Robert Kendrick	-3.57
## 16	Daniel Brands	-3.54
## 17	Bernard Tomic	-3.54

## 18	Zack Fleishman	-3.48
## 19	Ivo Minar	-3.38
## 20	James Blake	-3.36
## 21	Eric Prodon	-3.18
## 22	Goran Ivanisevic	-3.15
## 23	Florian Mayer	-3.15
## 24	Nick Kyrgios	-3.15
## 25	Samuel Groth	-2.84
## 26	Todd Reid	-2.84
## 27	Stephane Robert	-2.82
## 28	Juan Balcells	-2.80
## 29	Andrei Olhovskiy	-2.78
## 30	Alberto Berasategui	-2.77
## 31	Robby Ginepri	-2.73
## 32	Wayne Arthurs	-2.72
## 33	Frank Dancevic	-2.54
## 34	Kevin Kim	-2.53
## 35	Jan Hajek	-2.45
## 36	Roger Federer	-2.43
## 37	Taylor Dent	-2.43
## 38	Andrey Kuznetsov	-2.40
## 39	Jeff Morrison	-2.39
## 40	John Isner	-2.33
## 41	Marc Kevin Goellner	-2.31
## 42	Ricardas Berankis	-2.30
## 43	Michael Llodra	-2.27
## 44	Florent Serra	-2.25
## 45	Jiri Novak	-2.24
## 46	Andres Gomez	-2.21
## 47	Matthias Bachinger	-2.16
## 48	Ivo Karlovic	-2.12
## 49	Gary Muller	-2.09
## 50	Amer Delic	-2.09
## 51	Magnus Larsson	-2.08
## 52	Michal Tabara	-2.01
## 53	Nicolas Almagro	-2.01
## 54	Robin Haase	-1.97
## 55	Harel Levy	-1.95
## 56	Christophe Rochus	-1.94
## 57	Thierry Ascione	-1.94
## 58	Robin Soderling	-1.91
## 59	Mischa Zverev	-1.89
## 60	Jordi Burillo	-1.88
## 61	Philipp Petzschner	-1.88
## 62	Jarkko Nieminen	-1.76
## 63	Filip Dewulf	-1.74
## 64	Jan Kroslak	-1.74
## 65	Daniel Gimeno Traver	-1.64
## 66	Greg Rusedski	-1.59
## 67	Donald Young	-1.55
## 68	Bohdan Ulihrach	-1.55
## 69	Feliciano Lopez	-1.49
## 70	Filippo Volandri	-1.42
## 71	Gustavo Kuerten	-1.41

## 72	Stefan Koubek	-1.40
## 73	Fabio Fognini	-1.40
## 74	Richard Krajicek	-1.30
## 75	Jakob Hlasek	-1.26
## 76	Albert Montanes	-1.23
## 77	Juan Carlos Ferrero	1.21
## 78	Rainer Schuettler	1.32
## 79	Ronald Agenor	1.36
## 80	Sjeng Schalken	1.37
## 81	Marin Cilic	1.38
## 82	Todd Martin	1.41
## 83	Mikhail Youzhny	1.42
## 84	Jamie Morgan	1.46
## 85	Arnaud Boetsch	1.49
## 86	Bernd Karbacher	1.49
## 87	Nikolay Davydenko	1.52
## 88	Henrik Holm	1.52
## 89	Andrea Gaudenzi	1.57
## 90	Sargis Sargsian	1.57
## 91	Jean Rene Lisnard	1.58
## 92	Martin Damm	1.60
## 93	Guy Forget	1.61
## 94	Christian Bergstrom	1.62
## 95	Gaston Gaudio	1.63
## 96	Albert Costa	1.65
## 97	Alex Calatrava	1.67
## 98	Jerome Golmard	1.68
## 99	Todd Woodbridge	1.76
## 100	Patrick Rafter	1.78
## 101	Mark Woodforde	1.82
## 102	Janko Tipsarevic	1.83
## 103	Sebastien Grosjean	1.86
## 104	Stefano Pescosolido	1.87
## 105	Mariano Zabaleta	1.87
## 106	Lars Burgsmuller	1.87
## 107	Juan Monaco	1.89
## 108	Karol Kucera	1.95
## 109	Omar Camporese	1.96
## 110	Felix Mantilla	1.97
## 111	Pablo Andujar	2.00
## 112	Emilio Benfele Alvarez	2.00
## 113	Guillermo Garcia Lopez	2.04
## 114	Brett Steven	2.09
## 115	Nicklas Kulti	2.10
## 116	Juan Antonio Marin	2.11
## 117	Oscar Hernandez	2.12
## 118	Mario Ancic	2.13
## 119	Thierry Champion	2.13
## 120	Markus Zoecke	2.15
## 121	Anders Jarryd	2.15
## 122	Patrick Baur	2.16
## 123	Blaz Kavcic	2.17
## 124	Novak Djokovic	2.21
## 125	Diego Nargiso	2.23

## 126	Malivai Washington	2.24
## 127	Patrick McEnroe	2.25
## 128	Wayne Black	2.25
## 129	Magnus Norman	2.28
## 130	Leonardo Lavalle	2.31
## 131	Alex O'Brien	2.32
## 132	Claudio Pistolesi	2.34
## 133	Gianluca Pozzi	2.39
## 134	Tim Henman	2.43
## 135	Guillermo Coria	2.44
## 136	Fabrice Santoro	2.44
## 137	Lukasz Kubot	2.44
## 138	Alexander Mronz	2.45
## 139	Emilio Sanchez	2.45
## 140	Jaime Oncins	2.50
## 141	Andy Murray	2.53
## 142	Marcel Granollers	2.53
## 143	Horst Skoff	2.54
## 144	Sebastien De Chaunac	2.57
## 145	Daniel Orsanic	2.60
## 146	Ruben Ramirez Hidalgo	2.61
## 147	Danny Sapsford	2.62
## 148	Luiz Mattar	2.63
## 149	Paul Henri Mathieu	2.64
## 150	Eyal Ran	2.65
## 151	Flavio Saretta	2.69
## 152	Cedric Pioline	2.71
## 153	Marcos Aurelio Gorris	2.74
## 154	David Wheaton	2.78
## 155	Joao Souza	2.80
## 156	Marcelo Filippini	2.84
## 157	Francisco Clavet	2.85
## 158	Tomas Nydahl	2.85
## 159	Todd Witsken	2.85
## 160	Kenneth Carlsen	2.92
## 161	Christian Ruud	2.96
## 162	Daniel Koellerer	2.98
## 163	George Bastl	3.01
## 164	Brad Gilbert	3.05
## 165	Gilad Bloom	3.05
## 166	Horacio De La Pena	3.07
## 167	Claudio Mezzadri	3.07
## 168	Mark Koevermans	3.09
## 169	Arnaud Clement	3.11
## 170	Markus Naewie	3.13
## 171	Bart Wuyts	3.16
## 172	Borna Coric	3.18
## 173	Lleyton Hewitt	3.22
## 174	Juan Martin Del Potro	3.23
## 175	Pablo Arraya	3.26
## 176	Jim Grabb	3.27
## 177	Mats Wilander	3.30
## 178	Jordi Arrese	3.30
## 179	Guillermo Canas	3.31

## 180	Justin Gimelstob	3.32
## 181	Lionel Roux	3.36
## 182	Renzo Furlan	3.37
## 183	Illya Marchenko	3.40
## 184	Nicolas Kiefer	3.51
## 185	Christo Van Rensburg	3.55
## 186	Boris Becker	3.55
## 187	Martin Jaite	3.63
## 188	Marc Lopez	3.67
## 189	Martin Vassallo Arguello	3.69
## 190	Nicolas Lapentti	3.72
## 191	Pat Cash	3.73
## 192	Markus Hantschk	3.77
## 193	Attila Savolt	3.81
## 194	Shuzo Matsuoka	3.90
## 195	Jean Philippe Fleurian	3.92
## 196	Marcos Ondruska	3.93
## 197	Gilbert Schaller	3.93
## 198	Thierry Guardiola	3.97
## 199	Carlos Berlocq	4.08
## 200	Jan Frode Andersen	4.12
## 201	Roberto Jabali	4.35
## 202	Ivan Lendl	4.35
## 203	Jim Courier	4.51
## 204	Alex Corretja	4.64
## 205	Thomas Hogstedt	4.77
## 206	Hernan Gumy	4.86
## 207	Jimmy Connors	4.90
## 208	Andrei Cherkasov	4.92
## 209	Michael Chang	4.94
## 210	Joao Cunha Silva	5.10
## 211	Julian Knowle	5.15
## 212	John McEnroe	5.22
## 213	Lucas Arnold Ker	5.35
## 214	T.J. Middleton	5.60
## 215	Martin Stringari	5.68
## 216	Rafael Nadal	5.92
## 217	Nicolas Massu	6.21
## 218	Emanuel Couto	6.35

serve_times

##	server	seconds_before_next_point	day
## 1	Nicolas Almagro	22	28-May-15
## 2	Nicolas Almagro	19	28-May-15
## 3	Nicolas Almagro	23	28-May-15
## 4	Nicolas Almagro	24	28-May-15
## 5	Nicolas Almagro	19	28-May-15
## 6	Pablo Andujar	34	28-May-15
## 7	Bernard Tomic	21	28-May-15
## 8	Bernard Tomic	17	28-May-15
## 9	Bernard Tomic	17	28-May-15
## 10	Rafael Nadal	34	28-May-15
## 11	Rafael Nadal	29	28-May-15
## 12	Rafael Nadal	33	28-May-15

## 13	Rafael Nadal	23 28-May-15
## 14	Rafael Nadal	27 28-May-15
## 15	Pablo Andujar	26 28-May-15
## 16	Pablo Andujar	24 28-May-15
## 17	Pablo Andujar	32 28-May-15
## 18	Bernard Tomic	21 28-May-15
## 19	Bernard Tomic	15 28-May-15
## 20	Bernard Tomic	18 28-May-15
## 21	Bernard Tomic	37 28-May-15
## 22	Pablo Andujar	38 28-May-15
## 23	Pablo Andujar	31 28-May-15
## 24	Nicolas Almagro	22 28-May-15
## 25	Nicolas Almagro	24 28-May-15
## 26	Nicolas Almagro	22 28-May-15
## 27	Nicolas Almagro	20 28-May-15
## 28	Andrey Kuznetsov	16 28-May-15
## 29	Andrey Kuznetsov	19 28-May-15
## 30	Andrey Kuznetsov	20 28-May-15
## 31	Andrey Kuznetsov	15 28-May-15
## 32	Rafael Nadal	27 28-May-15
## 33	Andy Murray	29 28-May-15
## 34	Andy Murray	20 28-May-15
## 35	Borna Coric	28 28-May-15
## 36	Borna Coric	25 28-May-15
## 37	Borna Coric	29 28-May-15
## 38	Andy Murray	18 28-May-15
## 39	Andy Murray	20 28-May-15
## 40	Andy Murray	23 28-May-15
## 41	Andy Murray	22 28-May-15
## 42	Novak Djokovic	16 28-May-15
## 43	Novak Djokovic	13 28-May-15
## 44	Novak Djokovic	14 28-May-15
## 45	Novak Djokovic	21 28-May-15
## 46	Borna Coric	36 28-May-15
## 47	Borna Coric	21 28-May-15
## 48	Borna Coric	22 28-May-15
## 49	John Isner	27 28-May-15
## 50	Andy Murray	30 28-May-15
## 51	Andy Murray	24 28-May-15
## 52	Andy Murray	30 28-May-15
## 53	Andy Murray	21 28-May-15
## 54	John Isner	22 28-May-15
## 55	Borna Coric	26 28-May-15
## 56	Carlos Berlocq	34 28-May-15
## 57	Carlos Berlocq	28 28-May-15
## 58	Daniel Gimeno Traver	15 28-May-15
## 59	Daniel Gimeno Traver	17 28-May-15
## 60	Daniel Gimeno Traver	26 28-May-15
## 61	Daniel Gimeno Traver	27 28-May-15
## 62	Daniel Gimeno Traver	27 28-May-15
## 63	Daniel Gimeno Traver	15 28-May-15
## 64	Carlos Berlocq	20 28-May-15
## 65	Carlos Berlocq	30 28-May-15
## 66	Carlos Berlocq	28 28-May-15

## 67	Carlos Berlocq	28 29-May-15
## 68	Carlos Berlocq	31 29-May-15
## 69	Lukas Rosol	15 29-May-15
## 70	Lukas Rosol	16 29-May-15
## 71	Lukas Rosol	15 29-May-15
## 72	Lukas Rosol	22 29-May-15
## 73	Lukas Rosol	26 29-May-15
## 74	Lukas Rosol	13 29-May-15
## 75	Lukas Rosol	14 29-May-15
## 76	Carlos Berlocq	32 29-May-15
## 77	Roger Federer	15 29-May-15
## 78	Roger Federer	15 29-May-15
## 79	Roger Federer	14 29-May-15
## 80	Roger Federer	22 29-May-15
## 81	Roger Federer	17 29-May-15
## 82	Roger Federer	13 29-May-15
## 83	Roger Federer	17 29-May-15
## 84	Roger Federer	18 29-May-15
## 85	Roger Federer	15 29-May-15
## 86	Roger Federer	15 29-May-15
## 87	Roger Federer	18 29-May-15
## 88	Roger Federer	17 29-May-15
## 89	Roger Federer	12 29-May-15
## 90	Roger Federer	13 29-May-15
## 91	Roger Federer	16 29-May-15
## 92	Roger Federer	23 29-May-15
## 93	Benoit Paire	14 29-May-15
## 94	Benoit Paire	12 29-May-15
## 95	Benoit Paire	11 29-May-15
## 96	Benoit Paire	19 29-May-15
## 97	Benoit Paire	12 29-May-15
## 98	Benoit Paire	16 29-May-15
## 99	Benoit Paire	12 29-May-15
## 100	Benoit Paire	16 29-May-15
## 101	Benoit Paire	17 29-May-15
## 102	Nick Kyrgios	9 30-May-15
## 103	Nick Kyrgios	16 30-May-15
## 104	Nick Kyrgios	15 30-May-15
## 105	Nick Kyrgios	22 30-May-15
## 106	Nick Kyrgios	19 30-May-15
## 107	Nick Kyrgios	14 30-May-15
## 108	Nick Kyrgios	23 30-May-15
## 109	Nick Kyrgios	11 30-May-15
## 110	Nick Kyrgios	9 30-May-15
## 111	Nick Kyrgios	14 30-May-15
## 112	Nick Kyrgios	11 30-May-15
## 113	Nick Kyrgios	9 30-May-15
## 114	Nick Kyrgios	14 30-May-15
## 115	Nick Kyrgios	13 30-May-15
## 116	Nick Kyrgios	13 30-May-15
## 117	Nick Kyrgios	9 30-May-15
## 118	Nick Kyrgios	12 30-May-15
## 119	Nick Kyrgios	24 30-May-15
## 120	Nick Kyrgios	12 30-May-15

##	opponent	game_score	set	game
## 1	Rafael Nadal	15-30	1	0-0
## 2	Rafael Nadal	15-40	1	0-0
## 3	Rafael Nadal	30-40	1	0-0
## 4	Rafael Nadal	Deuce	1	0-0
## 5	Rafael Nadal	Ad-in	1	0-0
## 6	Philipp Kohlschreiber	40-30	5	2-4
## 7	Thanasi Kokkinakis	30-40	3	0-1
## 8	Thanasi Kokkinakis	Deuce	3	0-1
## 9	Thanasi Kokkinakis	Ad-in	3	0-1
## 10	Nicolas Almagro	15-30	1	0-1
## 11	Nicolas Almagro	30-30	1	0-1
## 12	Nicolas Almagro	30-40	1	0-1
## 13	Nicolas Almagro	Deuce	1	0-1
## 14	Nicolas Almagro	Ad-in	1	0-1
## 15	Philipp Kohlschreiber	15-30	5	4-4
## 16	Philipp Kohlschreiber	30-30	5	4-4
## 17	Philipp Kohlschreiber	40-30	5	4-4
## 18	Thanasi Kokkinakis	15-40	3	1-2
## 19	Thanasi Kokkinakis	30-40	3	1-2
## 20	Thanasi Kokkinakis	Deuce	3	1-2
## 21	Thanasi Kokkinakis	Ad-out	3	1-2
## 22	Philipp Kohlschreiber	Deuce	5	4-4
## 23	Philipp Kohlschreiber	Ad-in	5	4-4
## 24	Rafael Nadal	15-0	1	1-3
## 25	Rafael Nadal	30-0	1	1-3
## 26	Rafael Nadal	40-0	1	1-3
## 27	Rafael Nadal	30-40	2	3-5
## 28	Jurgen Melzer	15-0	3	2-2
## 29	Jurgen Melzer	30-0	3	2-2
## 30	Jurgen Melzer	30-15	3	2-2
## 31	Jurgen Melzer	40-15	3	2-2
## 32	Nicolas Almagro	40-0	3	5-1
## 33	Joao Sousa	30-0	1	2-1
## 34	Joao Sousa	40-0	1	2-1
## 35	Tommy Robredo	Ad-out	1	5-4
## 36	Tommy Robredo	Deuce	1	5-4
## 37	Tommy Robredo	Ad-out	1	5-4
## 38	Joao Sousa	40-0	3	0-1
## 39	Joao Sousa	40-15	3	0-1
## 40	Joao Sousa	40-30	3	0-1
## 41	Joao Sousa	Deuce	3	0-1
## 42	Gilles Muller	15-0	3	2-1
## 43	Gilles Muller	30-0	3	2-1
## 44	Gilles Muller	40-0	3	2-1
## 45	Gilles Muller	40-15	3	2-1
## 46	Tommy Robredo	0-30	3	2-2
## 47	Tommy Robredo	15-30	3	2-2
## 48	Tommy Robredo	30-30	3	2-2
## 49	Jeremy Chardy	40-30	2	4-3
## 50	Joao Sousa	30-40	3	1-2
## 51	Joao Sousa	Deuce	3	1-2
## 52	Joao Sousa	Ad-out	3	1-2
## 53	Joao Sousa	Deuce	3	1-2

## 54	Jeremy Chardy	40-0	2	5-4
## 55	Tommy Robredo	0-30	3	4-2
## 56	Richard Gasquet	15-30	2	0-1
## 57	Richard Gasquet	15-40	2	0-1
## 58	David Ferrer	40-0	2	1-3
## 59	David Ferrer	0-15	2	2-4
## 60	David Ferrer	0-30	2	2-4
## 61	David Ferrer	15-30	2	2-4
## 62	David Ferrer	15-40	2	2-4
## 63	David Ferrer	30-40	2	2-4
## 64	Richard Gasquet	15-15	3	0-0
## 65	Richard Gasquet	15-30	3	0-0
## 66	Richard Gasquet	15-40	3	0-0
## 67	Richard Gasquet	30-30	5	0-3
## 68	Richard Gasquet	40-30	5	0-3
## 69	Teymuraz Gabashvili	15-0	3	3-5
## 70	Teymuraz Gabashvili	15-15	3	3-5
## 71	Teymuraz Gabashvili	30-15	3	3-5
## 72	Teymuraz Gabashvili	30-30	3	3-5
## 73	Teymuraz Gabashvili	30-40	3	3-5
## 74	Teymuraz Gabashvili	Deuce	3	3-5
## 75	Teymuraz Gabashvili	Ad-in	3	3-5
## 76	Richard Gasquet	15-40	5	1-4
## 77	Damir Dzumhur	15-15	2	5-2
## 78	Damir Dzumhur	30-15	2	5-2
## 79	Damir Dzumhur	30-30	2	5-2
## 80	Damir Dzumhur	30-40	2	5-2
## 81	Damir Dzumhur	Deuce	2	5-2
## 82	Damir Dzumhur	Ad-in	2	5-2
## 83	Damir Dzumhur	Deuce	2	5-2
## 84	Damir Dzumhur	Ad-out	2	5-2
## 85	Damir Dzumhur	0-15	3	3-1
## 86	Damir Dzumhur	15-15	3	3-1
## 87	Damir Dzumhur	15-30	3	3-1
## 88	Damir Dzumhur	30-30	3	3-1
## 89	Damir Dzumhur	40-30	3	3-1
## 90	Damir Dzumhur	30-15	3	4-2
## 91	Damir Dzumhur	40-15	3	4-2
## 92	Damir Dzumhur	40-30	3	4-2
## 93	Tomas Berdych	30-0	1	0-5
## 94	Tomas Berdych	30-15	1	0-5
## 95	Tomas Berdych	40-15	1	0-5
## 96	Tomas Berdych	40-30	1	0-5
## 97	Tomas Berdych	Deuce	1	0-5
## 98	Tomas Berdych	Ad-in	1	0-5
## 99	Tomas Berdych	30-15	2	0-0
## 100	Tomas Berdych	40-15	2	0-0
## 101	Tomas Berdych	40-30	2	0-0
## 102	Andy Murray	0-15	3	2-2
## 103	Andy Murray	15-15	3	2-2
## 104	Andy Murray	15-30	3	2-2
## 105	Andy Murray	30-30	3	2-2
## 106	Andy Murray	40-30	3	2-2
## 107	Andy Murray	0-40	3	3-3

## 108	Andy Murray	15-40	3	3-3
## 109	Andy Murray	15-15	3	3-3
## 110	Andy Murray	15-30	3	3-3
## 111	Andy Murray	30-30	3	3-3
## 112	Andy Murray	40-30	3	3-3
## 113	Andy Murray	Deuce	3	3-3
## 114	Andy Murray	Ad-in	3	3-3
## 115	Andy Murray	Deuce	3	3-3
## 116	Andy Murray	Ad-out	3	3-3
## 117	Andy Murray	Deuce	3	3-3
## 118	Andy Murray	Ad-in	3	3-3
## 119	Andy Murray	Deuce	3	3-3
## 120	Andy Murray	Ad-out	3	3-3

events_time

##	tournament	surface	seconds_added_per_point	years
## 1	Wimbledon	Grass	-2.98	1991-2014
## 2	London Olympics	Grass	-2.62	2012
## 3	Manchester	Grass	-2.33	1991-1994
## 4	Eastbourne	Grass	-1.78	2009-2014
## 5	Birmingham	Carpet	-1.63	1991
## 6	Queen's Club	Grass	-1.50	1991-2014
## 7	Lyon	Hard	-1.35	2009
## 8	Las Vegas	Hard	-1.32	2006-2008
## 9	Stockholm Masters	Carpet	-0.90	1991-1994
## 10	Nottingham	Grass	-0.82	1995-2008
## 11	Orlando	Hard	-0.68	1991
## 12	Tokyo Indoor	Carpet	-0.64	1991-1995
## 13	Halle	Grass	-0.58	1993-2014
## 14	Bogota	Clay	-0.57	1994-2001
## 15	s-Hertogenbosch	Grass	-0.54	2008-2014
## 16	Beijing	Carpet	-0.54	1993-1996
## 17	Brussels	Carpet	-0.53	1991
## 18	Chicago	Carpet	-0.52	1991
## 19	Wellington	Hard	-0.44	1991-1992
## 20	Newport	Grass	-0.35	1991-2014
## 21	US Open	Hard	-0.17	1991-2014
## 22	Montpellier	Hard	-0.16	2010-2015
## 23	Bolzano	Carpet	-0.14	1992-1993
## 24	Australian Open	Hard	-0.11	1991-2015
## 25	Memphis	Hard	-0.02	1991-2015
## 26	Bogota	Hard	0.08	2013-2014
## 27	Rosmalen	Grass	0.17	1991-1997
## 28	London	Carpet	0.27	1998-1999
## 29	San Jose	Hard	0.28	1994-2013
## 30	Antwerp	Carpet	0.29	1992-1996
## 31	Stuttgart Masters	Carpet	0.30	1996-1997
## 32	Sydney Indoor	Hard	0.30	1991-1994
## 33	Paris Masters	Carpet	0.32	1991-2006
## 34	Auckland	Hard	0.38	1991-2015
## 35	Johannesburg	Hard	0.38	1992-2011
## 36	Gstaad	Clay	0.44	1991-2014
## 37	Durban	Hard	0.45	1993
## 38	Sydney	Hard	0.46	1999-2015

## 39	Copenhagen	Carpet	0.50	1991-1999
## 40	Basel	Carpet	0.51	1997-2006
## 41	Sydney Outdoor	Hard	0.52	1991-1998
## 42	Seoul	Hard	0.53	1991-1996
## 43	Milan	Carpet	0.55	1991-2005
## 44	Stuttgart Indoor	Carpet	0.57	1991-1995
## 45	Delray Beach	Hard	0.59	2000-2015
## 46	Philadelphia	Carpet	0.59	1991-1996
## 47	Metz	Hard	0.63	2003-2014
## 48	Tour Finals	Carpet	0.63	1991-1996
## 49	Moscow	Carpet	0.64	1991-2006
## 50	Kuala Lumpur	Carpet	0.66	1994-1995
## 51	New Haven	Hard	0.71	1991-2010
## 52	Basel	Hard	0.73	1991-2014
## 53	Scottsdale	Hard	0.79	1992-2005
## 54	Roland Garros	Clay	0.79	1991-2014
## 55	St. Petersburg	Carpet	0.80	1995-2007
## 56	Berlin	Carpet	0.80	1991
## 57	Tokyo Outdoor	Hard	0.81	1991-1995
## 58	Paris Masters	Hard	0.82	2007-2014
## 59	Adelaide	Hard	0.85	1991-2008
## 60	Lyon	Carpet	0.86	1991-2008
## 61	Stockholm	Hard	0.86	1995-2014
## 62	St Petersburg	Carpet	0.87	1999
## 63	Zaragoza	Carpet	0.91	1993-1994
## 64	Zagreb	Carpet	0.92	1996-2007
## 65	Winston-Salem	Hard	0.93	2011-2014
## 66	Ostrava	Carpet	0.93	1994-1998
## 67	Marseille	Hard	0.97	1996-2015
## 68	Brighton	Hard	1.00	2000
## 69	Bangkok	Hard	1.01	2003-2013
## 70	Zagreb	Hard	1.02	2008-2015
## 71	Moscow	Hard	1.10	2007-2014
## 72	Cincinnati Masters	Hard	1.14	1991-2014
## 73	San Francisco	Carpet	1.15	1991
## 74	Mexico City	Clay	1.15	1993-2000
## 75	London	Hard	1.16	2000
## 76	Stuttgart Masters	Hard	1.17	1998-2001
## 77	New Delhi	Hard	1.21	1996
## 78	Shanghai Masters	Hard	1.21	2009-2014
## 79	Tokyo	Hard	1.21	1996-2014
## 80	Osaka	Hard	1.23	1993-1994
## 81	Long Island	Hard	1.23	1991-2004
## 82	Essen Masters	Carpet	1.25	1995
## 83	Rotterdam	Hard	1.25	2000-2015
## 84	Buzios	Hard	1.26	1991-1992
## 85	Washington	Hard	1.30	1991-2014
## 86	Shanghai	Carpet	1.30	1996-1998
## 87	Singapore	Carpet	1.33	1996-1998
## 88	Los Angeles	Hard	1.38	1991-2012
## 89	Sao Paulo	Hard	1.40	1991-1992
## 90	Copenhagen	Hard	1.43	2000-2003
## 91	Split	Carpet	1.46	1998
## 92	Marseille	Carpet	1.46	1993-1995

## 93	San Francisco	Hard	1.46	1992-1993
## 94	Indianapolis	Hard	1.47	1991-2009
## 95	Rotterdam	Carpet	1.47	1991-1999
## 96	Vienna	Carpet	1.53	1991-1998
## 97	Canada Masters	Hard	1.54	1991-2014
## 98	St. Petersburg	Hard	1.56	2000-2013
## 99	Tashkent	Hard	1.58	1997-2002
## 100	Dubai	Hard	1.58	1993-2015
## 101	Bordeaux	Hard	1.62	1991-1995
## 102	Brisbane	Hard	1.63	1991-2015
## 103	Valencia	Hard	1.63	2009-2014
## 104	Stuttgart	Clay	1.65	2001-2014
## 105	Brasilia	Carpet	1.66	1991
## 106	Madrid Masters	Hard	1.69	2002-2008
## 107	Philadelphia	Hard	1.70	1997-1998
## 108	Beijing	Hard	1.71	1997-2014
## 109	Indian Wells Masters	Hard	1.72	1991-2015
## 110	Toulouse	Hard	1.74	1991-2000
## 111	Santiago	Clay	1.82	1993-2013
## 112	Hong Kong	Hard	1.83	1991-2002
## 113	Schenectady	Hard	1.84	1991-1994
## 114	Vienna	Hard	1.84	1999-2014
## 115	Miami Masters	Hard	1.90	1991-2015
## 116	Power Horse Cup	Clay	1.93	2013
## 117	Boston	Hard	1.98	1997-1999
## 118	Kuala Lumpur	Hard	2.03	2009-2014
## 119	Tel Aviv	Hard	2.07	1991-1996
## 120	Sun City	Hard	2.09	1994
## 121	Chennai	Hard	2.09	1997-2015
## 122	Charlotte	Clay	2.11	1991-1993
## 123	Atlanta	Clay	2.11	1992-2001
## 124	Shenzhen	Hard	2.17	2014
## 125	Stuttgart Outdoor	Clay	2.19	1991-2000
## 126	Ho Chi Minh City	Carpet	2.20	2005
## 127	Curitiba CH	Clay	2.25	2010
## 128	Ecuador Open Quito	Clay	2.27	2015
## 129	Kitzbuhel	Clay	2.30	1991-2014
## 130	Munich	Clay	2.31	1991-2014
## 131	Tour Finals	Hard	2.33	1997-2014
## 132	Shanghai	Hard	2.38	1999-2004
## 133	Doha	Hard	2.39	1993-2015
## 134	Sopot - WS	Clay	2.40	2001
## 135	Amsterdam	Clay	2.47	1995-2001
## 136	Nice	Clay	2.53	1991-2014
## 137	Madrid Masters	Clay	2.55	2009-2014
## 138	Atlanta	Hard	2.55	2010-2014
## 139	Houston	Clay	2.56	2001-2015
## 140	St. Poelten	Clay	2.56	1994-2005
## 141	Belgrade	Clay	2.58	2009-2012
## 142	Tampa	Clay	2.61	1991-1993
## 143	Poertschach	Clay	2.65	2006-2008
## 144	Hamburg	Clay	2.70	2009-2014
## 145	Delray Beach	Clay	2.74	1999
## 146	Sopot	Clay	2.80	2002-2007

## 147	Antwerp	Hard	2.82	1997-1998
## 148	Hilversum	Clay	2.86	1991-1994
## 149	Sao Paulo	Clay	2.86	1993-2015
## 150	Bournemouth	Clay	2.88	1996-1999
## 151	Guaruja	Hard	2.88	1991-1992
## 152	Montevideo	Clay	2.89	1994-1995
## 153	Bastad	Clay	2.91	1991-2014
## 154	Valencia	Clay	2.92	1995-2008
## 155	Amersfoort	Clay	2.93	2002-2008
## 156	Hamburg Masters	Clay	2.94	1991-2008
## 157	Singapore	Hard	2.96	1991-1999
## 158	Barcelona	Clay	3.06	1991-2015
## 159	Masters Cup	Hard	3.06	2000-2008
## 160	Dusseldorf	Clay	3.10	1995-2014
## 161	Orlando	Clay	3.13	1997-2000
## 162	Casablanca	Clay	3.17	1992-2015
## 163	Oahu	Hard	3.19	1994
## 164	Beijing Olympics	Hard	3.21	2008
## 165	Marbella	Clay	3.21	1996-1997
## 166	Athens	Clay	3.25	1991-1994
## 167	Estoril	Clay	3.26	1991-2014
## 168	Coral Springs	Clay	3.26	1993-1998
## 169	Bermuda	Clay	3.27	1995-1996
## 170	Monte Carlo Masters	Clay	3.31	1991-2015
## 171	Mallorca	Clay	3.32	1998-2002
## 172	Umag	Clay	3.39	1991-2014
## 173	Pinehurst	Clay	3.45	1994-1996
## 174	San Marino	Clay	3.45	1991-2000
## 175	Jakarta	Hard	3.45	1993-1996
## 176	Geneva	Clay	3.47	1991
## 177	Mumbai	Hard	3.50	2006-2007
## 178	Acapulco	Clay	3.53	2001-2013
## 179	Warsaw	Clay	3.58	2008
## 180	Madrid	Clay	3.61	1991-1994
## 181	Buenos Aires	Clay	3.62	1993-2015
## 182	Masters Cup	Carpet	3.64	2005
## 183	Cologne	Clay	3.67	1992
## 184	Acapulco	Hard	3.71	2014-2015
## 185	Costa Do Sauipe	Hard	3.72	2001-2003
## 186	Taipei	Carpet	3.90	1992
## 187	Vina del Mar	Clay	3.94	2001-2014
## 188	Palermo	Clay	3.98	1991-2006
## 189	Rome Masters	Clay	4.09	1991-2014
## 190	Bordeaux	Clay	4.11	1992
## 191	Bucharest	Clay	4.14	1993-2015
## 192	Kuala Lumpur-2	Hard	4.18	1993
## 193	Kuala Lumpur-1	Hard	4.20	1993
## 194	Prague	Clay	4.29	1991-1999
## 195	Rio de Janeiro	Clay	4.40	2014
## 196	Birmingham	Clay	4.49	1994
## 197	Oporto	Clay	4.69	1995-1996
## 198	Genova	Clay	4.71	1991-1993
## 199	Bologna	Clay	4.74	1991-1998
## 200	Merano	Clay	4.93	1999

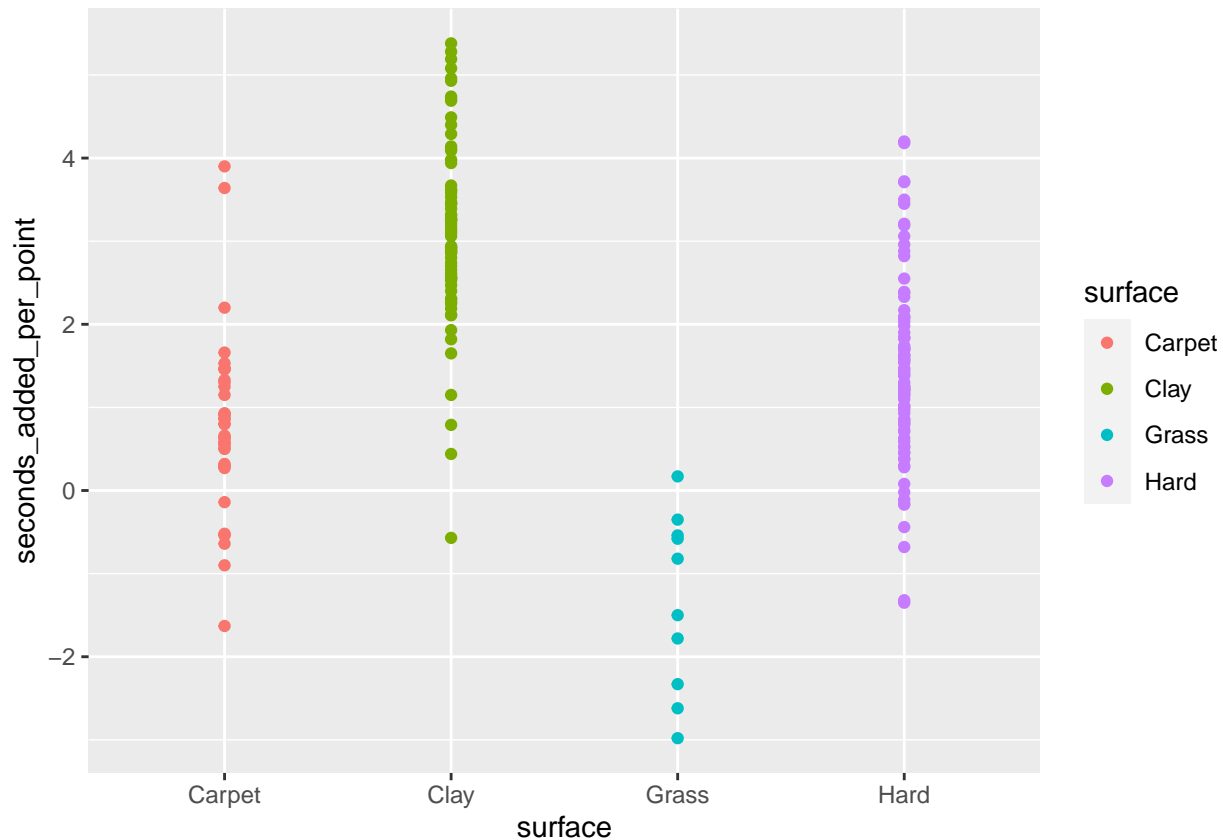
```
## 201      Viña del Mar    Clay          4.96      2009
## 202      Florence      Clay          5.08 1991-1994
## 203      Costa Do Sauipe Clay          5.19 2004-2011
## 204      Maceio        Clay          5.28      1992
## 205      Rio Open      Clay          5.38      2015
```

HOW EACH SURFACE CORRELATES TO HOW LONG A TENNIS MATCH LASTS

Scatter Plot with Smooth Line

```
ggplot(data = events_time, aes(x = surface, y = seconds_added_per_point)) +
  geom_point(mapping = aes(colour = surface)) +
  geom_smooth()
```

```
## `geom_smooth()` using method = 'loess' and formula = 'y ~ x'
```



Summary Statistic Plot

```
ggplot(data = events_time) +
  stat_summary(mapping = aes(x = surface, y = seconds_added_per_point),
    fun.ymin = min,
    fun.ymax = max,
    fun.y = median)
```

```
## Warning: The `fun.y` argument of `stat_summary()` is deprecated as of ggplot2 3.3.0.
```

```
## i Please use the `fun` argument instead.
```

```
## This warning is displayed once every 8 hours.
```

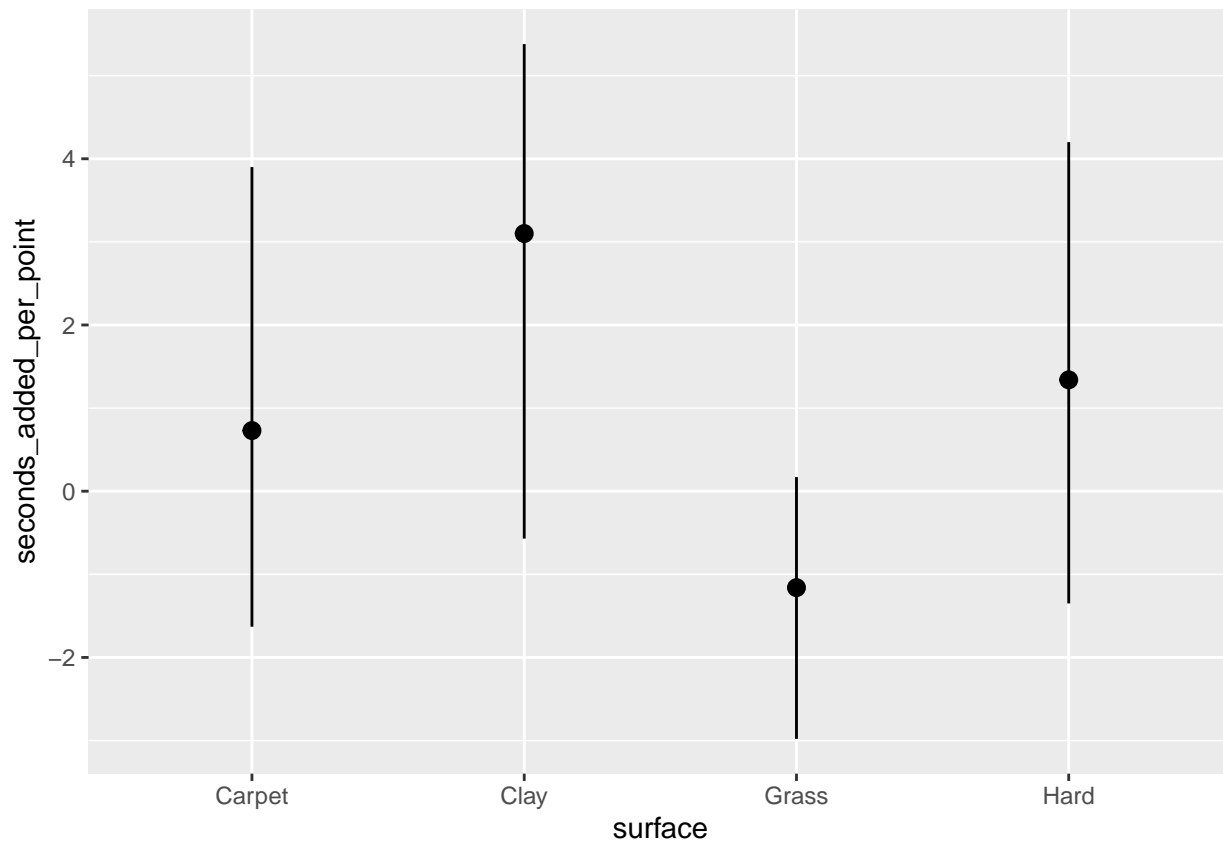
```
## Call `lifecycle::last_lifecycle_warnings()` to see where this warning was
```

```
## generated.
```

```
## Warning: The `fun.ymin` argument of `stat_summary()` is deprecated as of ggplot2 3.3.0.
```

```
## i Please use the `fun.min` argument instead.
## This warning is displayed once every 8 hours.
## Call `lifecycle::last_lifecycle_warnings()` to see where this warning was
## generated.

## Warning: The `fun.ymax` argument of `stat_summary()` is deprecated as of ggplot2 3.3.0.
## i Please use the `fun.max` argument instead.
## This warning is displayed once every 8 hours.
## Call `lifecycle::last_lifecycle_warnings()` to see where this warning was
## generated.
```



```
# Analysis of Variance (ANOVA)
result <- aov(seconds_added_per_point ~ surface, data = events_time)
```

```
# Perform the ANOVA test
summary(result)
```

```
##           Df Sum Sq Mean Sq F value Pr(>F)
## surface      3  276.6   92.21   75.41 <2e-16 ***
## Residuals  201   245.8    1.22
## ---
## Signif. codes:  0 '***' 0.001 '**' 0.01 '*' 0.05 '.' 0.1 ' ' 1
```

As we can see above, the court surface is significant at 1% and 5% significance level.

tennis balls travel slower on clay court surfaces in comparison to grass and this hypothesis is proved correctly in both graphs above.

serve_times

##	server	seconds_before_next_point	day
## 1	Nicolas Almagro	22	28-May-15
## 2	Nicolas Almagro	19	28-May-15
## 3	Nicolas Almagro	23	28-May-15
## 4	Nicolas Almagro	24	28-May-15
## 5	Nicolas Almagro	19	28-May-15
## 6	Pablo Andujar	34	28-May-15
## 7	Bernard Tomic	21	28-May-15
## 8	Bernard Tomic	17	28-May-15
## 9	Bernard Tomic	17	28-May-15
## 10	Rafael Nadal	34	28-May-15
## 11	Rafael Nadal	29	28-May-15
## 12	Rafael Nadal	33	28-May-15
## 13	Rafael Nadal	23	28-May-15
## 14	Rafael Nadal	27	28-May-15
## 15	Pablo Andujar	26	28-May-15
## 16	Pablo Andujar	24	28-May-15
## 17	Pablo Andujar	32	28-May-15
## 18	Bernard Tomic	21	28-May-15
## 19	Bernard Tomic	15	28-May-15
## 20	Bernard Tomic	18	28-May-15
## 21	Bernard Tomic	37	28-May-15
## 22	Pablo Andujar	38	28-May-15
## 23	Pablo Andujar	31	28-May-15
## 24	Nicolas Almagro	22	28-May-15
## 25	Nicolas Almagro	24	28-May-15
## 26	Nicolas Almagro	22	28-May-15
## 27	Nicolas Almagro	20	28-May-15
## 28	Andrey Kuznetsov	16	28-May-15
## 29	Andrey Kuznetsov	19	28-May-15
## 30	Andrey Kuznetsov	20	28-May-15
## 31	Andrey Kuznetsov	15	28-May-15
## 32	Rafael Nadal	27	28-May-15
## 33	Andy Murray	29	28-May-15
## 34	Andy Murray	20	28-May-15
## 35	Borna Coric	28	28-May-15
## 36	Borna Coric	25	28-May-15
## 37	Borna Coric	29	28-May-15
## 38	Andy Murray	18	28-May-15
## 39	Andy Murray	20	28-May-15
## 40	Andy Murray	23	28-May-15
## 41	Andy Murray	22	28-May-15
## 42	Novak Djokovic	16	28-May-15
## 43	Novak Djokovic	13	28-May-15
## 44	Novak Djokovic	14	28-May-15

## 45	Novak Djokovic	21 28-May-15
## 46	Borna Coric	36 28-May-15
## 47	Borna Coric	21 28-May-15
## 48	Borna Coric	22 28-May-15
## 49	John Isner	27 28-May-15
## 50	Andy Murray	30 28-May-15
## 51	Andy Murray	24 28-May-15
## 52	Andy Murray	30 28-May-15
## 53	Andy Murray	21 28-May-15
## 54	John Isner	22 28-May-15
## 55	Borna Coric	26 28-May-15
## 56	Carlos Berlocq	34 28-May-15
## 57	Carlos Berlocq	28 28-May-15
## 58	Daniel Gimeno Traver	15 28-May-15
## 59	Daniel Gimeno Traver	17 28-May-15
## 60	Daniel Gimeno Traver	26 28-May-15
## 61	Daniel Gimeno Traver	27 28-May-15
## 62	Daniel Gimeno Traver	27 28-May-15
## 63	Daniel Gimeno Traver	15 28-May-15
## 64	Carlos Berlocq	20 28-May-15
## 65	Carlos Berlocq	30 28-May-15
## 66	Carlos Berlocq	28 28-May-15
## 67	Carlos Berlocq	28 29-May-15
## 68	Carlos Berlocq	31 29-May-15
## 69	Lukas Rosol	15 29-May-15
## 70	Lukas Rosol	16 29-May-15
## 71	Lukas Rosol	15 29-May-15
## 72	Lukas Rosol	22 29-May-15
## 73	Lukas Rosol	26 29-May-15
## 74	Lukas Rosol	13 29-May-15
## 75	Lukas Rosol	14 29-May-15
## 76	Carlos Berlocq	32 29-May-15
## 77	Roger Federer	15 29-May-15
## 78	Roger Federer	15 29-May-15
## 79	Roger Federer	14 29-May-15
## 80	Roger Federer	22 29-May-15
## 81	Roger Federer	17 29-May-15
## 82	Roger Federer	13 29-May-15
## 83	Roger Federer	17 29-May-15
## 84	Roger Federer	18 29-May-15
## 85	Roger Federer	15 29-May-15
## 86	Roger Federer	15 29-May-15
## 87	Roger Federer	18 29-May-15
## 88	Roger Federer	17 29-May-15
## 89	Roger Federer	12 29-May-15
## 90	Roger Federer	13 29-May-15
## 91	Roger Federer	16 29-May-15
## 92	Roger Federer	23 29-May-15
## 93	Benoit Paire	14 29-May-15
## 94	Benoit Paire	12 29-May-15
## 95	Benoit Paire	11 29-May-15
## 96	Benoit Paire	19 29-May-15
## 97	Benoit Paire	12 29-May-15
## 98	Benoit Paire	16 29-May-15

## 99	Benoit Paire	12	29-May-15
## 100	Benoit Paire	16	29-May-15
## 101	Benoit Paire	17	29-May-15
## 102	Nick Kyrgios	9	30-May-15
## 103	Nick Kyrgios	16	30-May-15
## 104	Nick Kyrgios	15	30-May-15
## 105	Nick Kyrgios	22	30-May-15
## 106	Nick Kyrgios	19	30-May-15
## 107	Nick Kyrgios	14	30-May-15
## 108	Nick Kyrgios	23	30-May-15
## 109	Nick Kyrgios	11	30-May-15
## 110	Nick Kyrgios	9	30-May-15
## 111	Nick Kyrgios	14	30-May-15
## 112	Nick Kyrgios	11	30-May-15
## 113	Nick Kyrgios	9	30-May-15
## 114	Nick Kyrgios	14	30-May-15
## 115	Nick Kyrgios	13	30-May-15
## 116	Nick Kyrgios	13	30-May-15
## 117	Nick Kyrgios	9	30-May-15
## 118	Nick Kyrgios	12	30-May-15
## 119	Nick Kyrgios	24	30-May-15
## 120	Nick Kyrgios	12	30-May-15
##	opponent	game_score	set game
## 1	Rafael Nadal	15-30	1 0-0
## 2	Rafael Nadal	15-40	1 0-0
## 3	Rafael Nadal	30-40	1 0-0
## 4	Rafael Nadal	Deuce	1 0-0
## 5	Rafael Nadal	Ad-in	1 0-0
## 6	Philipp Kohlschreiber	40-30	5 2-4
## 7	Thanasi Kokkinakis	30-40	3 0-1
## 8	Thanasi Kokkinakis	Deuce	3 0-1
## 9	Thanasi Kokkinakis	Ad-in	3 0-1
## 10	Nicolas Almagro	15-30	1 0-1
## 11	Nicolas Almagro	30-30	1 0-1
## 12	Nicolas Almagro	30-40	1 0-1
## 13	Nicolas Almagro	Deuce	1 0-1
## 14	Nicolas Almagro	Ad-in	1 0-1
## 15	Philipp Kohlschreiber	15-30	5 4-4
## 16	Philipp Kohlschreiber	30-30	5 4-4
## 17	Philipp Kohlschreiber	40-30	5 4-4
## 18	Thanasi Kokkinakis	15-40	3 1-2
## 19	Thanasi Kokkinakis	30-40	3 1-2
## 20	Thanasi Kokkinakis	Deuce	3 1-2
## 21	Thanasi Kokkinakis	Ad-out	3 1-2
## 22	Philipp Kohlschreiber	Deuce	5 4-4
## 23	Philipp Kohlschreiber	Ad-in	5 4-4
## 24	Rafael Nadal	15-0	1 1-3
## 25	Rafael Nadal	30-0	1 1-3
## 26	Rafael Nadal	40-0	1 1-3
## 27	Rafael Nadal	30-40	2 3-5
## 28	Jurgen Melzer	15-0	3 2-2
## 29	Jurgen Melzer	30-0	3 2-2
## 30	Jurgen Melzer	30-15	3 2-2
## 31	Jurgen Melzer	40-15	3 2-2

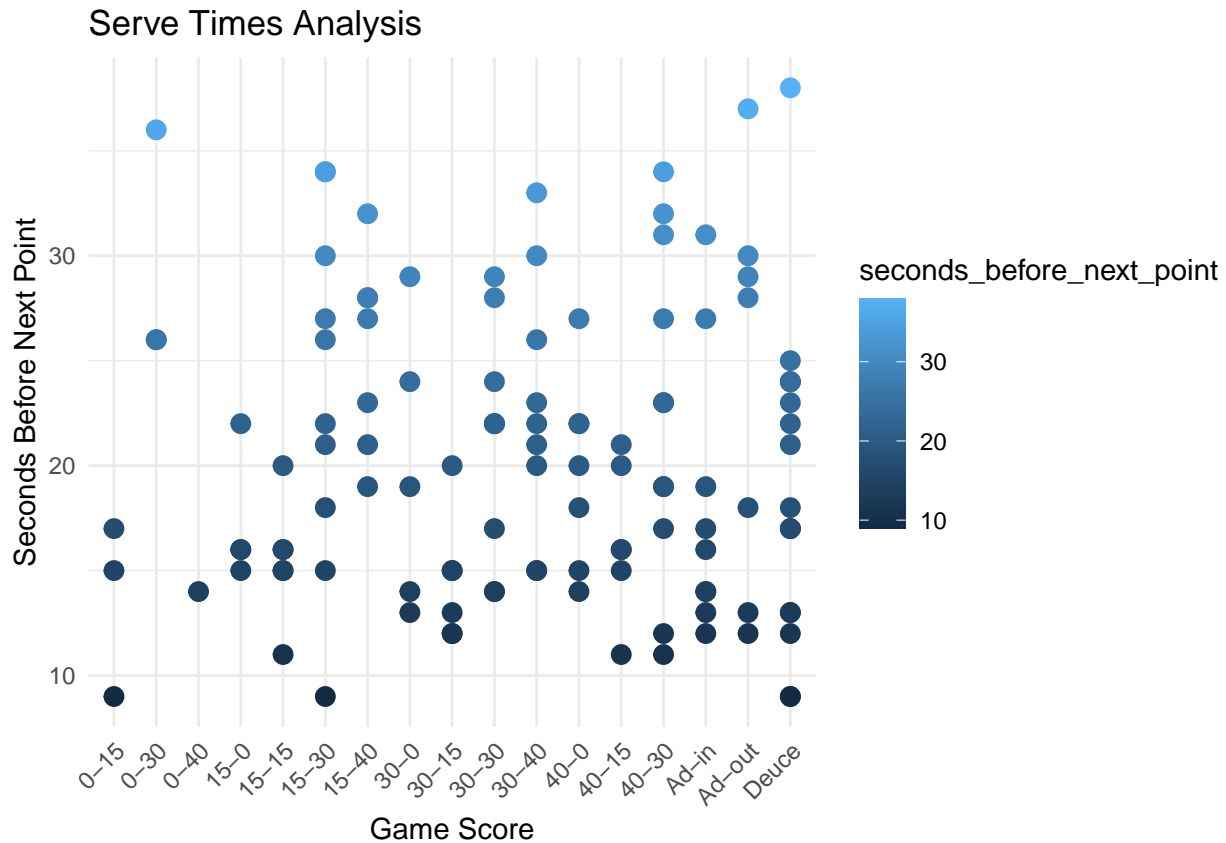
## 32	Nicolas Almagro	40-0	3	5-1
## 33	Joao Sousa	30-0	1	2-1
## 34	Joao Sousa	40-0	1	2-1
## 35	Tommy Robredo	Ad-out	1	5-4
## 36	Tommy Robredo	Deuce	1	5-4
## 37	Tommy Robredo	Ad-out	1	5-4
## 38	Joao Sousa	40-0	3	0-1
## 39	Joao Sousa	40-15	3	0-1
## 40	Joao Sousa	40-30	3	0-1
## 41	Joao Sousa	Deuce	3	0-1
## 42	Gilles Muller	15-0	3	2-1
## 43	Gilles Muller	30-0	3	2-1
## 44	Gilles Muller	40-0	3	2-1
## 45	Gilles Muller	40-15	3	2-1
## 46	Tommy Robredo	0-30	3	2-2
## 47	Tommy Robredo	15-30	3	2-2
## 48	Tommy Robredo	30-30	3	2-2
## 49	Jeremy Chardy	40-30	2	4-3
## 50	Joao Sousa	30-40	3	1-2
## 51	Joao Sousa	Deuce	3	1-2
## 52	Joao Sousa	Ad-out	3	1-2
## 53	Joao Sousa	Deuce	3	1-2
## 54	Jeremy Chardy	40-0	2	5-4
## 55	Tommy Robredo	0-30	3	4-2
## 56	Richard Gasquet	15-30	2	0-1
## 57	Richard Gasquet	15-40	2	0-1
## 58	David Ferrer	40-0	2	1-3
## 59	David Ferrer	0-15	2	2-4
## 60	David Ferrer	0-30	2	2-4
## 61	David Ferrer	15-30	2	2-4
## 62	David Ferrer	15-40	2	2-4
## 63	David Ferrer	30-40	2	2-4
## 64	Richard Gasquet	15-15	3	0-0
## 65	Richard Gasquet	15-30	3	0-0
## 66	Richard Gasquet	15-40	3	0-0
## 67	Richard Gasquet	30-30	5	0-3
## 68	Richard Gasquet	40-30	5	0-3
## 69	Teymuraz Gabashvili	15-0	3	3-5
## 70	Teymuraz Gabashvili	15-15	3	3-5
## 71	Teymuraz Gabashvili	30-15	3	3-5
## 72	Teymuraz Gabashvili	30-30	3	3-5
## 73	Teymuraz Gabashvili	30-40	3	3-5
## 74	Teymuraz Gabashvili	Deuce	3	3-5
## 75	Teymuraz Gabashvili	Ad-in	3	3-5
## 76	Richard Gasquet	15-40	5	1-4
## 77	Damir Dzumhur	15-15	2	5-2
## 78	Damir Dzumhur	30-15	2	5-2
## 79	Damir Dzumhur	30-30	2	5-2
## 80	Damir Dzumhur	30-40	2	5-2
## 81	Damir Dzumhur	Deuce	2	5-2
## 82	Damir Dzumhur	Ad-in	2	5-2
## 83	Damir Dzumhur	Deuce	2	5-2
## 84	Damir Dzumhur	Ad-out	2	5-2
## 85	Damir Dzumhur	0-15	3	3-1

```
## 86      Damir Dzumhur      15-15    3  3-1
## 87      Damir Dzumhur      15-30    3  3-1
## 88      Damir Dzumhur      30-30    3  3-1
## 89      Damir Dzumhur      40-30    3  3-1
## 90      Damir Dzumhur      30-15    3  4-2
## 91      Damir Dzumhur      40-15    3  4-2
## 92      Damir Dzumhur      40-30    3  4-2
## 93      Tomas Berdych       30-0     1  0-5
## 94      Tomas Berdych      30-15    1  0-5
## 95      Tomas Berdych      40-15    1  0-5
## 96      Tomas Berdych      40-30    1  0-5
## 97      Tomas Berdych      Deuce    1  0-5
## 98      Tomas Berdych      Ad-in    1  0-5
## 99      Tomas Berdych      30-15    2  0-0
## 100     Tomas Berdych      40-15    2  0-0
## 101     Tomas Berdych      40-30    2  0-0
## 102      Andy Murray        0-15    3  2-2
## 103      Andy Murray      15-15    3  2-2
## 104      Andy Murray      15-30    3  2-2
## 105      Andy Murray      30-30    3  2-2
## 106      Andy Murray      40-30    3  2-2
## 107      Andy Murray        0-40    3  3-3
## 108      Andy Murray      15-40    3  3-3
## 109      Andy Murray      15-15    3  3-3
## 110      Andy Murray      15-30    3  3-3
## 111      Andy Murray      30-30    3  3-3
## 112      Andy Murray      40-30    3  3-3
## 113      Andy Murray      Deuce    3  3-3
## 114      Andy Murray      Ad-in    3  3-3
## 115      Andy Murray      Deuce    3  3-3
## 116      Andy Murray      Ad-out    3  3-3
## 117      Andy Murray      Deuce    3  3-3
## 118      Andy Murray      Ad-in    3  3-3
## 119      Andy Murray      Deuce    3  3-3
## 120      Andy Murray      Ad-out    3  3-3
```

```
library(ggplot2)
```

```
ggplot(data = serve_times, aes(x = factor(game_score), y = seconds_before_next_point)) +
  geom_point(aes(colour = seconds_before_next_point), size = 3) +
  geom_smooth(method = "lm", se = FALSE, color = "blue") +
  labs(title = "Serve Times Analysis",
       x = "Game Score",
       y = "Seconds Before Next Point") +
  theme_minimal() +
  theme(axis.text.x = element_text(angle = 45, hjust = 1)) # Rotate x-axis labels for better readability
```

```
## `geom_smooth()` using formula = 'y ~ x'
```



Further evidence for why tennis matches take so long can be shown above by the score in the match being a significant factor. #

As we see above, when each game has just started, the average number of seconds before the next point is drastically lower than further down the line because players are affected by fatigue and pressure from the scoreline

This evidence is subject to each player having different routines and styles however, a link can be made in that when players are in winning positions, they take less time between each point and on pressure points, tend to take longer

events_time

##	tournament	surface	seconds_added_per_point	years
## 1	Wimbledon	Grass	-2.98	1991-2014
## 2	London Olympics	Grass	-2.62	2012
## 3	Manchester	Grass	-2.33	1991-1994
## 4	Eastbourne	Grass	-1.78	2009-2014
## 5	Birmingham	Carpet	-1.63	1991
## 6	Queen's Club	Grass	-1.50	1991-2014
## 7	Lyon	Hard	-1.35	2009

## 8	Las Vegas	Hard	-1.32	2006-2008
## 9	Stockholm Masters	Carpet	-0.90	1991-1994
## 10	Nottingham	Grass	-0.82	1995-2008
## 11	Orlando	Hard	-0.68	1991
## 12	Tokyo Indoor	Carpet	-0.64	1991-1995
## 13	Halle	Grass	-0.58	1993-2014
## 14	Bogota	Clay	-0.57	1994-2001
## 15	s-Hertogenbosch	Grass	-0.54	2008-2014
## 16	Beijing	Carpet	-0.54	1993-1996
## 17	Brussels	Carpet	-0.53	1991
## 18	Chicago	Carpet	-0.52	1991
## 19	Wellington	Hard	-0.44	1991-1992
## 20	Newport	Grass	-0.35	1991-2014
## 21	US Open	Hard	-0.17	1991-2014
## 22	Montpellier	Hard	-0.16	2010-2015
## 23	Bolzano	Carpet	-0.14	1992-1993
## 24	Australian Open	Hard	-0.11	1991-2015
## 25	Memphis	Hard	-0.02	1991-2015
## 26	Bogota	Hard	0.08	2013-2014
## 27	Rosmalen	Grass	0.17	1991-1997
## 28	London	Carpet	0.27	1998-1999
## 29	San Jose	Hard	0.28	1994-2013
## 30	Antwerp	Carpet	0.29	1992-1996
## 31	Stuttgart Masters	Carpet	0.30	1996-1997
## 32	Sydney Indoor	Hard	0.30	1991-1994
## 33	Paris Masters	Carpet	0.32	1991-2006
## 34	Auckland	Hard	0.38	1991-2015
## 35	Johannesburg	Hard	0.38	1992-2011
## 36	Gstaad	Clay	0.44	1991-2014
## 37	Durban	Hard	0.45	1993
## 38	Sydney	Hard	0.46	1999-2015
## 39	Copenhagen	Carpet	0.50	1991-1999
## 40	Basel	Carpet	0.51	1997-2006
## 41	Sydney Outdoor	Hard	0.52	1991-1998
## 42	Seoul	Hard	0.53	1991-1996
## 43	Milan	Carpet	0.55	1991-2005
## 44	Stuttgart Indoor	Carpet	0.57	1991-1995
## 45	Delray Beach	Hard	0.59	2000-2015
## 46	Philadelphia	Carpet	0.59	1991-1996
## 47	Metz	Hard	0.63	2003-2014
## 48	Tour Finals	Carpet	0.63	1991-1996
## 49	Moscow	Carpet	0.64	1991-2006
## 50	Kuala Lumpur	Carpet	0.66	1994-1995
## 51	New Haven	Hard	0.71	1991-2010
## 52	Basel	Hard	0.73	1991-2014
## 53	Scottsdale	Hard	0.79	1992-2005
## 54	Roland Garros	Clay	0.79	1991-2014
## 55	St. Petersburg	Carpet	0.80	1995-2007
## 56	Berlin	Carpet	0.80	1991
## 57	Tokyo Outdoor	Hard	0.81	1991-1995
## 58	Paris Masters	Hard	0.82	2007-2014
## 59	Adelaide	Hard	0.85	1991-2008
## 60	Lyon	Carpet	0.86	1991-2008
## 61	Stockholm	Hard	0.86	1995-2014

## 62	St Petersburg	Carpet	0.87	1999
## 63	Zaragoza	Carpet	0.91	1993-1994
## 64	Zagreb	Carpet	0.92	1996-2007
## 65	Winston-Salem	Hard	0.93	2011-2014
## 66	Ostrava	Carpet	0.93	1994-1998
## 67	Marseille	Hard	0.97	1996-2015
## 68	Brighton	Hard	1.00	2000
## 69	Bangkok	Hard	1.01	2003-2013
## 70	Zagreb	Hard	1.02	2008-2015
## 71	Moscow	Hard	1.10	2007-2014
## 72	Cincinnati Masters	Hard	1.14	1991-2014
## 73	San Francisco	Carpet	1.15	1991
## 74	Mexico City	Clay	1.15	1993-2000
## 75	London	Hard	1.16	2000
## 76	Stuttgart Masters	Hard	1.17	1998-2001
## 77	New Delhi	Hard	1.21	1996
## 78	Shanghai Masters	Hard	1.21	2009-2014
## 79	Tokyo	Hard	1.21	1996-2014
## 80	Osaka	Hard	1.23	1993-1994
## 81	Long Island	Hard	1.23	1991-2004
## 82	Essen Masters	Carpet	1.25	1995
## 83	Rotterdam	Hard	1.25	2000-2015
## 84	Buzios	Hard	1.26	1991-1992
## 85	Washington	Hard	1.30	1991-2014
## 86	Shanghai	Carpet	1.30	1996-1998
## 87	Singapore	Carpet	1.33	1996-1998
## 88	Los Angeles	Hard	1.38	1991-2012
## 89	Sao Paulo	Hard	1.40	1991-1992
## 90	Copenhagen	Hard	1.43	2000-2003
## 91	Split	Carpet	1.46	1998
## 92	Marseille	Carpet	1.46	1993-1995
## 93	San Francisco	Hard	1.46	1992-1993
## 94	Indianapolis	Hard	1.47	1991-2009
## 95	Rotterdam	Carpet	1.47	1991-1999
## 96	Vienna	Carpet	1.53	1991-1998
## 97	Canada Masters	Hard	1.54	1991-2014
## 98	St. Petersburg	Hard	1.56	2000-2013
## 99	Tashkent	Hard	1.58	1997-2002
## 100	Dubai	Hard	1.58	1993-2015
## 101	Bordeaux	Hard	1.62	1991-1995
## 102	Brisbane	Hard	1.63	1991-2015
## 103	Valencia	Hard	1.63	2009-2014
## 104	Stuttgart	Clay	1.65	2001-2014
## 105	Brasilia	Carpet	1.66	1991
## 106	Madrid Masters	Hard	1.69	2002-2008
## 107	Philadelphia	Hard	1.70	1997-1998
## 108	Beijing	Hard	1.71	1997-2014
## 109	Indian Wells Masters	Hard	1.72	1991-2015
## 110	Toulouse	Hard	1.74	1991-2000
## 111	Santiago	Clay	1.82	1993-2013
## 112	Hong Kong	Hard	1.83	1991-2002
## 113	Schenectady	Hard	1.84	1991-1994
## 114	Vienna	Hard	1.84	1999-2014
## 115	Miami Masters	Hard	1.90	1991-2015

## 116	Power Horse Cup	Clay	1.93	2013
## 117	Boston	Hard	1.98	1997-1999
## 118	Kuala Lumpur	Hard	2.03	2009-2014
## 119	Tel Aviv	Hard	2.07	1991-1996
## 120	Sun City	Hard	2.09	1994
## 121	Chennai	Hard	2.09	1997-2015
## 122	Charlotte	Clay	2.11	1991-1993
## 123	Atlanta	Clay	2.11	1992-2001
## 124	Shenzhen	Hard	2.17	2014
## 125	Stuttgart Outdoor	Clay	2.19	1991-2000
## 126	Ho Chi Minh City	Carpet	2.20	2005
## 127	Curitiba CH	Clay	2.25	2010
## 128	Ecuador Open Quito	Clay	2.27	2015
## 129	Kitzbuhel	Clay	2.30	1991-2014
## 130	Munich	Clay	2.31	1991-2014
## 131	Tour Finals	Hard	2.33	1997-2014
## 132	Shanghai	Hard	2.38	1999-2004
## 133	Doha	Hard	2.39	1993-2015
## 134	Sopot - WS	Clay	2.40	2001
## 135	Amsterdam	Clay	2.47	1995-2001
## 136	Nice	Clay	2.53	1991-2014
## 137	Madrid Masters	Clay	2.55	2009-2014
## 138	Atlanta	Hard	2.55	2010-2014
## 139	Houston	Clay	2.56	2001-2015
## 140	St. Poelten	Clay	2.56	1994-2005
## 141	Belgrade	Clay	2.58	2009-2012
## 142	Tampa	Clay	2.61	1991-1993
## 143	Poertschach	Clay	2.65	2006-2008
## 144	Hamburg	Clay	2.70	2009-2014
## 145	Delray Beach	Clay	2.74	1999
## 146	Sopot	Clay	2.80	2002-2007
## 147	Antwerp	Hard	2.82	1997-1998
## 148	Hilversum	Clay	2.86	1991-1994
## 149	Sao Paulo	Clay	2.86	1993-2015
## 150	Bournemouth	Clay	2.88	1996-1999
## 151	Guaruja	Hard	2.88	1991-1992
## 152	Montevideo	Clay	2.89	1994-1995
## 153	Bastad	Clay	2.91	1991-2014
## 154	Valencia	Clay	2.92	1995-2008
## 155	Amersfoort	Clay	2.93	2002-2008
## 156	Hamburg Masters	Clay	2.94	1991-2008
## 157	Singapore	Hard	2.96	1991-1999
## 158	Barcelona	Clay	3.06	1991-2015
## 159	Masters Cup	Hard	3.06	2000-2008
## 160	Dusseldorf	Clay	3.10	1995-2014
## 161	Orlando	Clay	3.13	1997-2000
## 162	Casablanca	Clay	3.17	1992-2015
## 163	Oahu	Hard	3.19	1994
## 164	Beijing Olympics	Hard	3.21	2008
## 165	Marbella	Clay	3.21	1996-1997
## 166	Athens	Clay	3.25	1991-1994
## 167	Estoril	Clay	3.26	1991-2014
## 168	Coral Springs	Clay	3.26	1993-1998
## 169	Bermuda	Clay	3.27	1995-1996

## 170	Monte Carlo Masters	Clay	3.31	1991-2015
## 171	Mallorca	Clay	3.32	1998-2002
## 172	Umag	Clay	3.39	1991-2014
## 173	Pinehurst	Clay	3.45	1994-1996
## 174	San Marino	Clay	3.45	1991-2000
## 175	Jakarta	Hard	3.45	1993-1996
## 176	Geneva	Clay	3.47	1991
## 177	Mumbai	Hard	3.50	2006-2007
## 178	Acapulco	Clay	3.53	2001-2013
## 179	Warsaw	Clay	3.58	2008
## 180	Madrid	Clay	3.61	1991-1994
## 181	Buenos Aires	Clay	3.62	1993-2015
## 182	Masters Cup	Carpet	3.64	2005
## 183	Cologne	Clay	3.67	1992
## 184	Acapulco	Hard	3.71	2014-2015
## 185	Costa Do Sauipe	Hard	3.72	2001-2003
## 186	Taipei	Carpet	3.90	1992
## 187	Vina del Mar	Clay	3.94	2001-2014
## 188	Palermo	Clay	3.98	1991-2006
## 189	Rome Masters	Clay	4.09	1991-2014
## 190	Bordeaux	Clay	4.11	1992
## 191	Bucharest	Clay	4.14	1993-2015
## 192	Kuala Lumpur-2	Hard	4.18	1993
## 193	Kuala Lumpur-1	Hard	4.20	1993
## 194	Prague	Clay	4.29	1991-1999
## 195	Rio de Janeiro	Clay	4.40	2014
## 196	Birmingham	Clay	4.49	1994
## 197	Oporto	Clay	4.69	1995-1996
## 198	Genova	Clay	4.71	1991-1993
## 199	Bologna	Clay	4.74	1991-1998
## 200	Merano	Clay	4.93	1999
## 201	Viña del Mar	Clay	4.96	2009
## 202	Florence	Clay	5.08	1991-1994
## 203	Costa Do Sauipe	Clay	5.19	2004-2011
## 204	Maceio	Clay	5.28	1992
## 205	Rio Open	Clay	5.38	2015

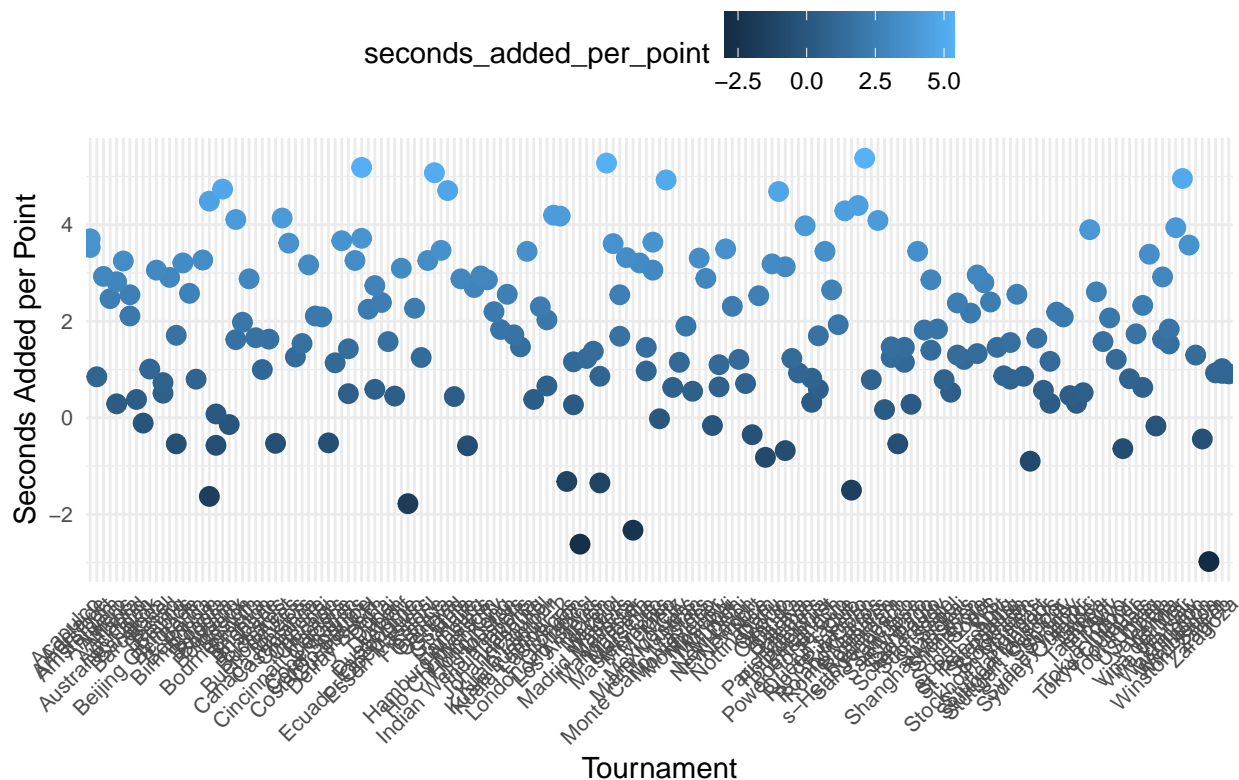
```

ggplot(data = events_time, aes(x = factor(tournament), y = seconds_added_per_point)) +
  geom_point(aes(colour = seconds_added_per_point), size = 3, position = position_dodge(width = 0.7)) +
  geom_smooth(method = "lm", se = FALSE, color = "blue") +
  labs(title = "Tournament Times Analysis",
        x = "Tournament",
        y = "Seconds Added per Point") +
  theme_minimal() +
  theme(axis.text.x = element_text(angle = 45, hjust = 1),
        axis.text = element_text(size = 8), # Adjust text size for better clarity
        legend.position = "top") # Move legend to the top for

## `geom_smooth()` using formula = 'y ~ x'

```

Tournament Times Analysis



LET'S NOW ONLY TAKE THE 10 HIGHEST TOURNAMENTS FOR POINTS ADDED SO WE SEE WHICH LOCATIONS THESE WERE

```
library(ggplot2)
library(dplyr)

##
## Attaching package: 'dplyr'
##
## The following objects are masked from 'package:stats':
##
##   filter, lag
##
## The following objects are masked from 'package:base':
##
##   intersect, setdiff, setequal, union

library(forcats)

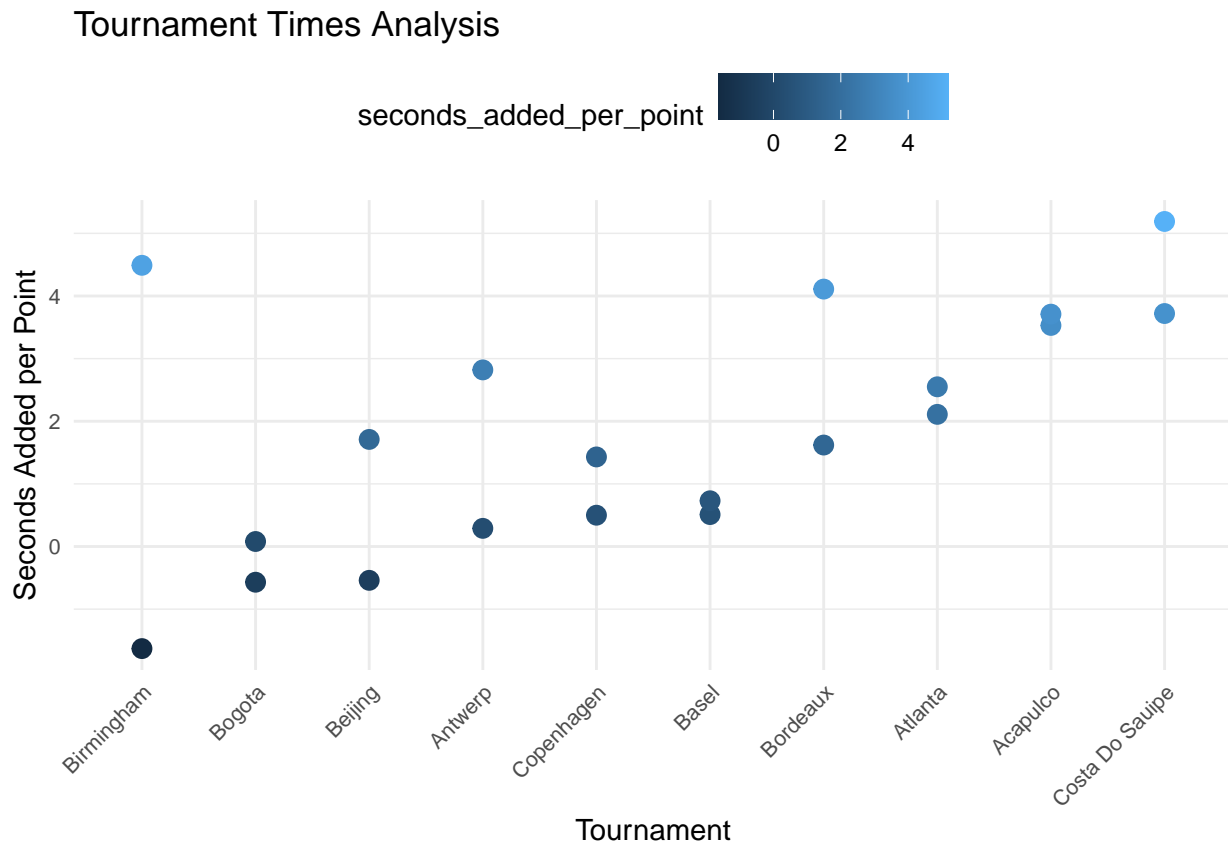
# Reorder 'tournament' based on frequency and select top 10
top_tournaments <- events_time %>%
  count(tournament, sort = TRUE) %>%
  slice_head(n = 10) %>%
  pull(tournament)

# Subset the data for the top 10 tournaments
events_time_subset <- events_time[events_time$tournament %in% top_tournaments, ]

# Plot with the top 10 tournaments
```

```
ggplot(data = events_time_subset,
       aes(x = fct_inorder(tournament), y = seconds_added_per_point)) +
  geom_point(aes(colour = seconds_added_per_point), size = 3, position = position_dodge(width = 0.7)) +
  geom_smooth(method = "lm", se = FALSE, color = "blue") +
  labs(title = "Tournament Times Analysis",
       x = "Tournament",
       y = "Seconds Added per Point") +
  theme_minimal() +
  theme(axis.text.x = element_text(angle = 45, hjust = 1),
        axis.text = element_text(size = 8),
        legend.position = "top")
```

`geom_smooth()` using formula = 'y ~ x'



Most of these tournaments above are clay and so we now have further evidence to suggest that the surface does affect the amount of time a tennis match takes