

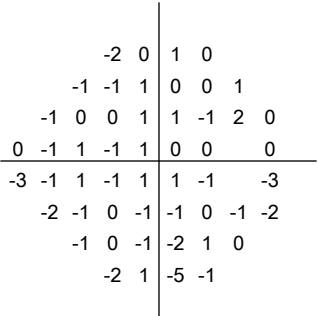
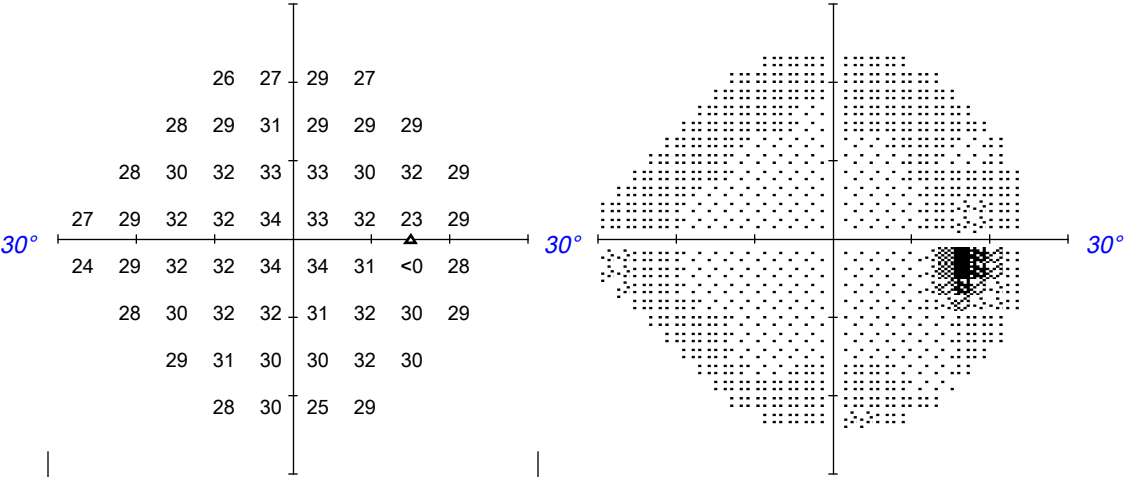
Patient: **WRIGHT, TOM**
Date of Birth: **Aug 01, 1973**
Gender: **Male**
Patient ID: **47982**



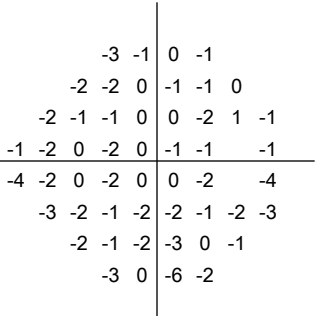
OD Single Field Analysis

Central 24-2 Threshold Test

Fixation Monitor:	Gaze/Blind Spot	Stimulus:	III, White	Date:	Aug 27, 2024
Fixation Target:	Central	Background:	31.5 asb	Time:	12:42 PM
Fixation Losses:	0/14	Strategy:	SITA Standard	Age:	51
False POS Errors:	0%	Pupil Diameter:			
False NEG Errors:	0%	Visual Acuity:			
Test Duration:	05:09	Rx:			
Fovea:	Off				



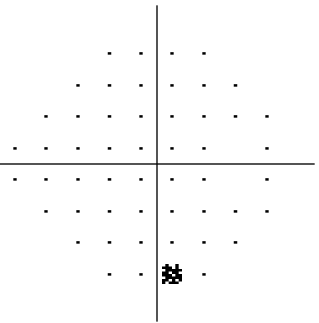
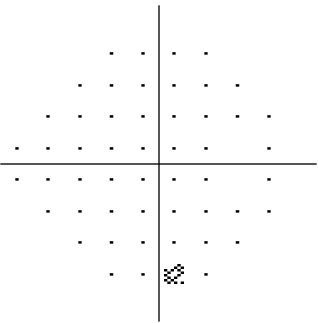
Total Deviation



Pattern Deviation

GHT: **Borderline**

VFI24-2: **100%**
MD24-2: **-0.36 dB**
PSD24-2: **1.26 dB**



:: P < 5%
P < 2%
P < 1%
P < 0.5%



Comments

Signature

