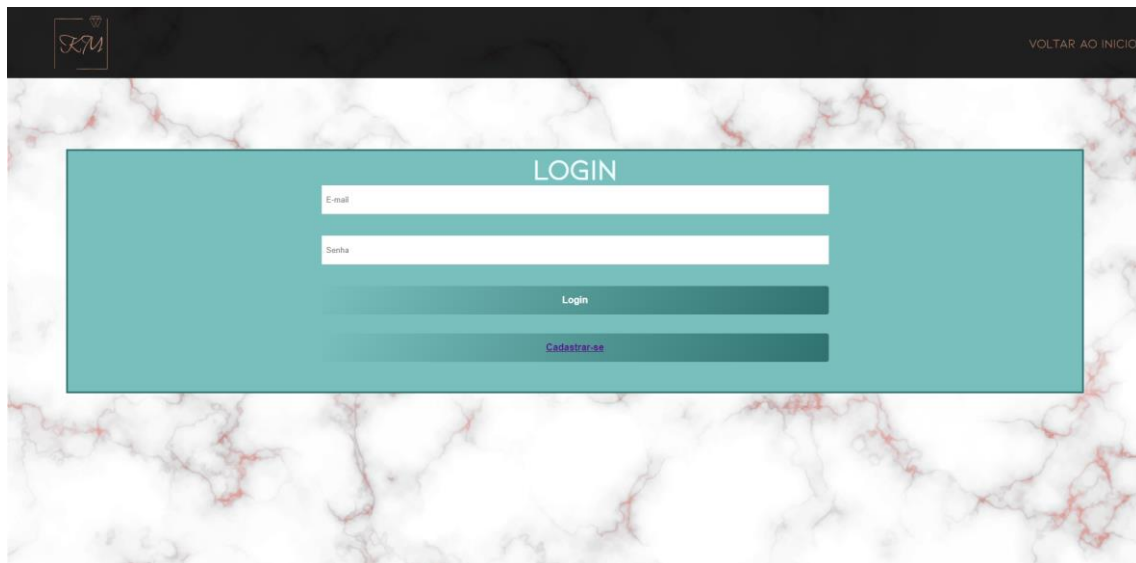


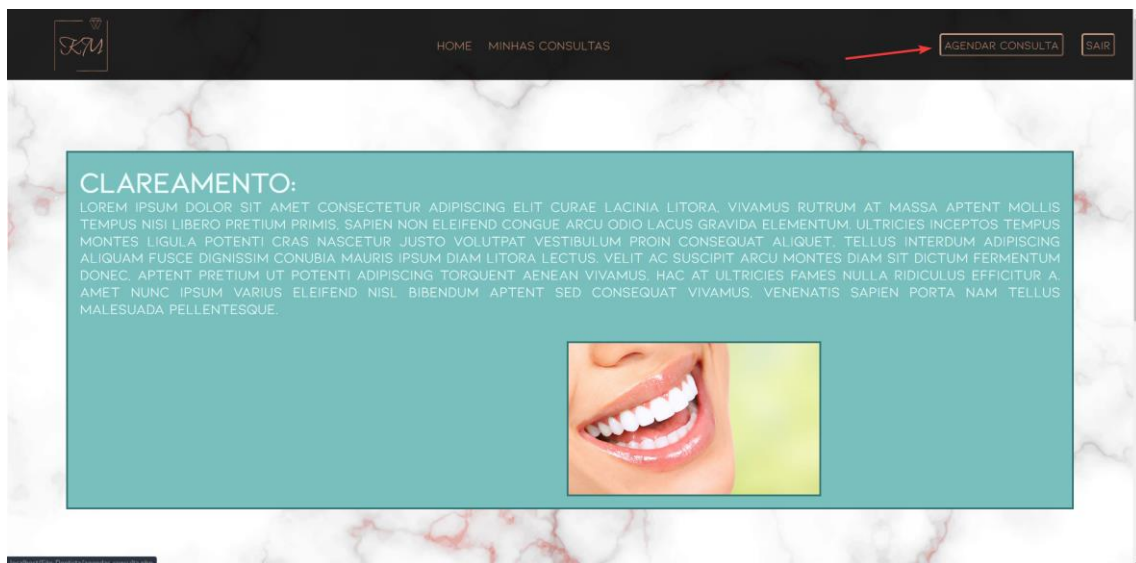
Como agendar uma consulta?

O usuário deve efetuar o login com sua conta, ou então se cadastrar, ao criar uma conta efetuar o login:

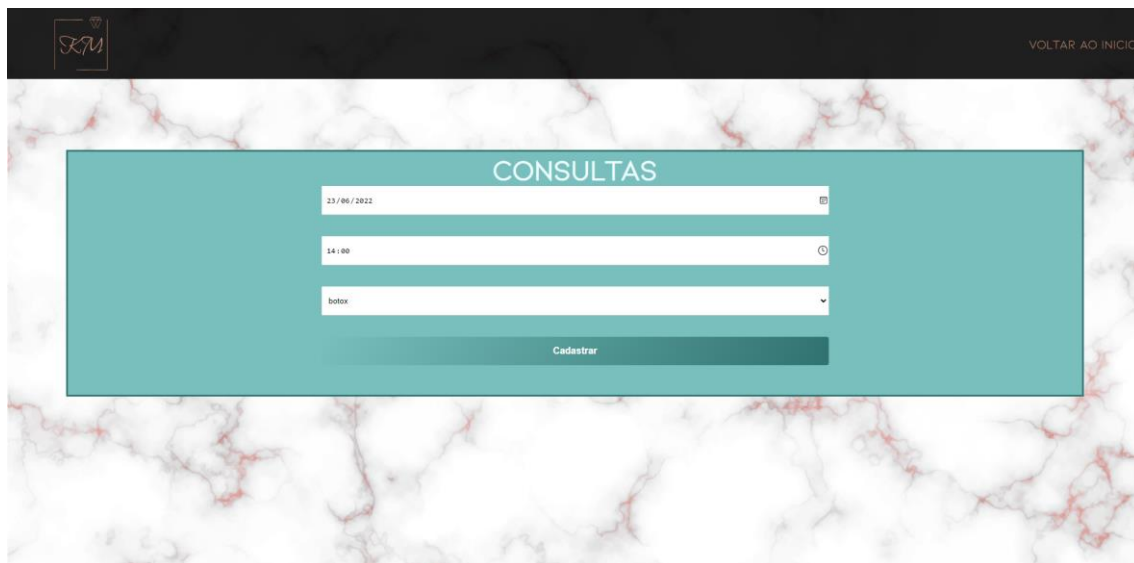


The image shows a login form on a website. The form is titled "LOGIN" and is set against a teal background. It contains two input fields: "E-mail" and "Senha" (Password). Below the "Senha" field is a "Login" button. At the bottom of the form is a link labeled "Cadastrar-se" (Sign up). The website's header is black and features a logo on the left and a "VOLTAR AO INICIO" (Return to home) link on the right. The background of the page has a white and red marble pattern.

Após feito login vá até a aba agendar consulta, no canto superior direito:

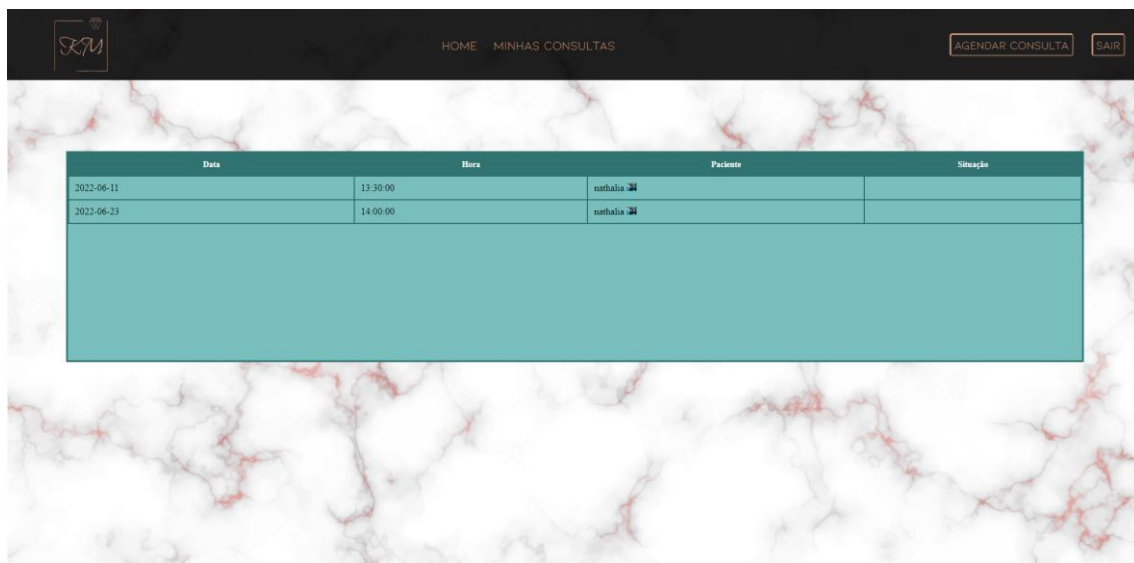


Informe os campos necessários para quando desejar a realizar a consulta:



The screenshot shows a web application interface with a dark header. On the left is a logo with the letters 'SKM'. On the right is a link that says 'VOLTAR AO INICIO'. The main content area has a light blue background with a marble pattern. In the center is a white box titled 'CONSULTAS'. Inside this box are three input fields: a date field with '23/06/2022', a time field with '14:00', and a dropdown menu with 'botex'. Below these fields is a dark blue button labeled 'Cadastrar'.


Após preenchido os campos recebera um alerta de que a consulta está pendente, e então é possível verificar através do botão minhas consultas no topo da pagina, onde ira trazer todas as suas consultas:




The screenshot shows the 'MINHAS CONSULTAS' page. The header is dark with a logo on the left, links 'HOME' and 'MINHAS CONSULTAS' in the center, and buttons 'AGENDAR CONSULTA' and 'SAIR' on the right. The main content area has a light blue background with a marble pattern. In the center is a white box containing a table with the following data:



Data	Hora	Paciente	Situação
2022-06-11	13:30:00	nathalia 🏠	
2022-06-23	14:00:00	nathalia 🏠	

Como usuário administrador é possível aprovar ou cancelar as consultas, através do link de consultas agendadas:



CONSULTAS AGENDADAS VOLTAR AO INICIO



Data	Hora	Paciente	Situação	Ação
2022-06-06	22:05:00	teste	pendente	Confirmar Cancelar
2022-06-06	22:09:00	teste	pendente	Confirmar Cancelar
2022-06-25	14:00:00	teste		Confirmar Cancelar
2022-06-25	14:00:00	teste		Confirmar Cancelar
2022-06-11	13:30:00	nathalia 		Confirmar Cancelar
2022-06-23	14:00:00	nathalia 		Confirmar Cancelar