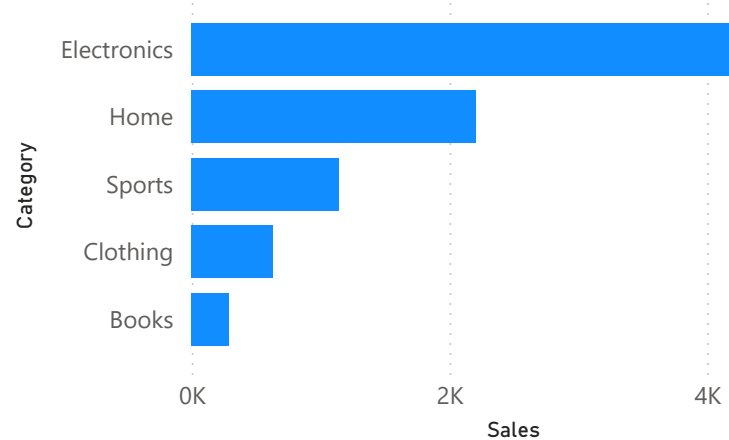
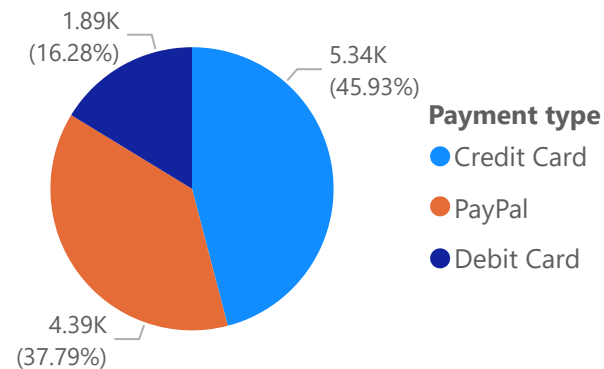


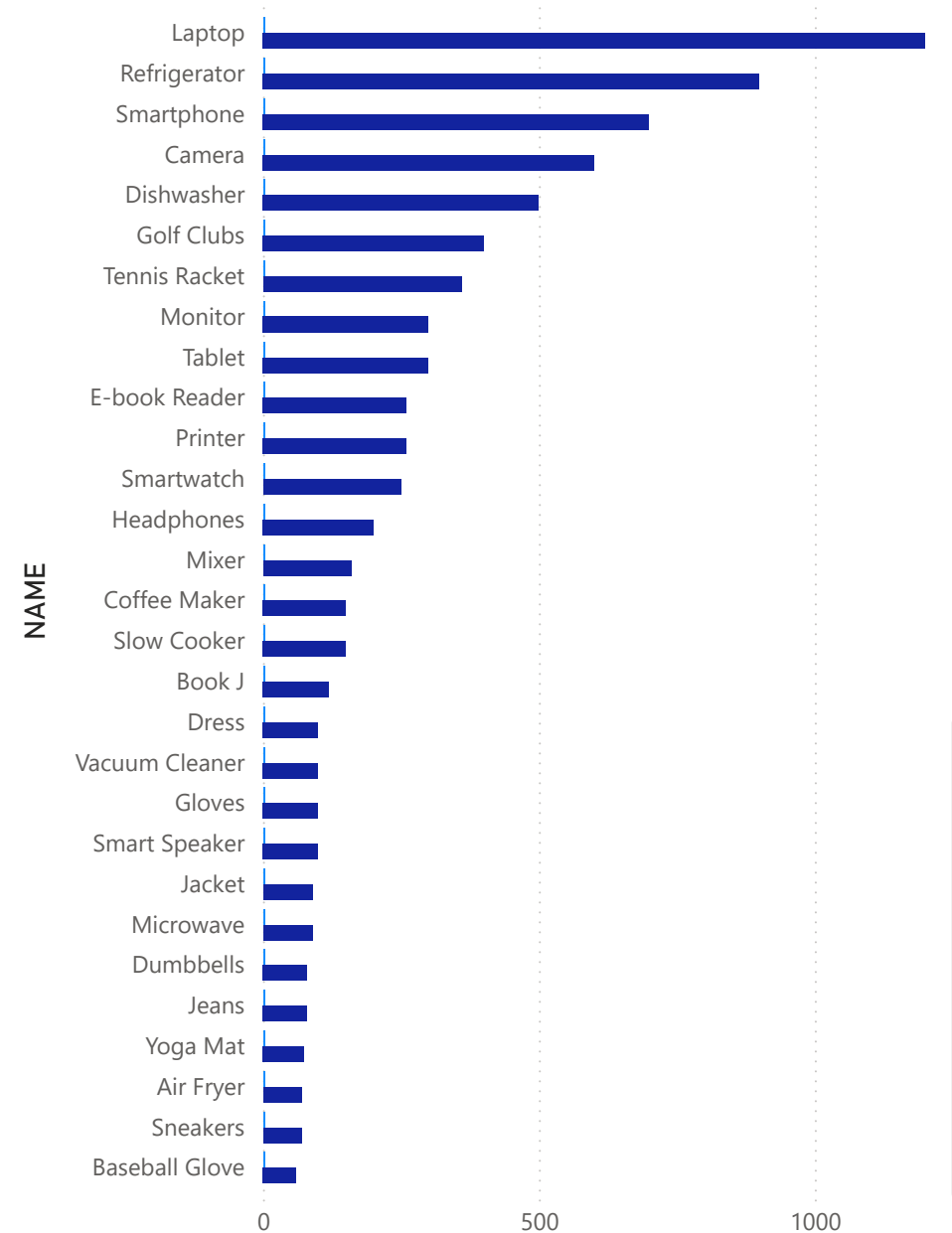
## Sales by Category



## Revenue by Payment type



## Product Performance



## Customer Order History

First Name	Last Name	Year	Month	Day	Item	Count	Total
Jessica	Anderson	2024	December	24	Air Fryer	1	69.99
James	Davis	2024	December	17	Baseball Glove	1	59.99
Barbara	Miller	2024	December	16	Basketball	2	49.98
Julia	Black	2024	December	6	Blender	1	49.99
Jim	Brown	2024	December	3	Book A	1	19.99
Jim	Brown	2024	December	3	Book B	1	14.99
Patricia	Johnson	2024	December	12	Book C	1	24.99
Patricia	Johnson	2024	December	12	Book D	1	22.99
David	Martinez	2024	December	19	Book E	1	18.99
Jennifer	Hernandez	2024	December	20	Book F	1	21.99
Daniel	Martin	2024	December	29	Book G	1	15.99
Nancy	Lee	2024	December	30	Book H	1	12.99
Kenneth	Robinson	2025	January	8	Book I	1	14.99
Melissa	Walker	2025	January	9	Book J	1	119.99
Charles	Moore	2024	December	27	Camera	1	599.99
Joseph	Wilson	2024	December	23	Coffee Maker	1	149.99
Mary	Harris	2025	January	2	Dishwasher	1	499.99
Total						68	8,437.32