



Learning Note “Mi” And “Do”

Elena's Variation on a theme for young
musicians


(Worksheets)

Lesson 12.

Elena's Lesson Variation is proudly sponsored by local businesses: Busy Bakers, UFC Gym (San Bruno), Worldwide Integrative Healthcare, Szilvia's Daycare and the P3 Piano Studio.



Here is Elena's song using music notation:





Student Printable Worksheet

Name: Elena

Add 2 more notes to the music below! Write notes above the lines!



Mi = 6, Do = 3

Math problem: $\begin{matrix} 6 & + & 3 & = & 9 \\ \text{Mi} & & \text{Do} \end{matrix}$ and $\begin{matrix} 3 & + & 6 & = & 9 \\ \text{Do} & & \text{Mi} \end{matrix}$

Question: True or False? True

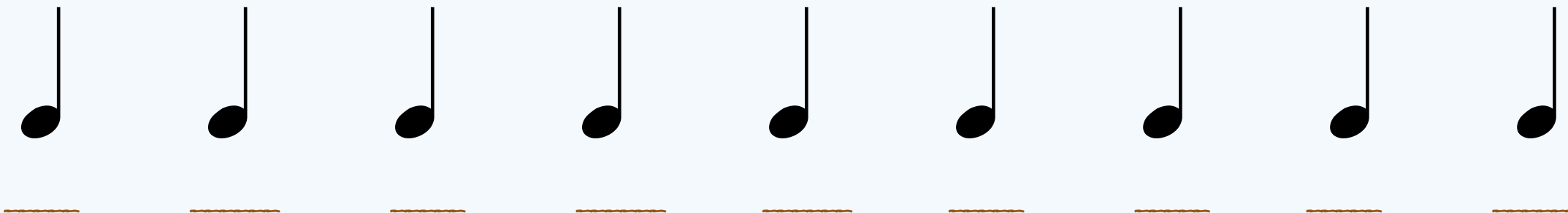
Fantastic!



Student Printable Worksheet

Name: _____

Write notes and your answers above the lines!



Mi = _____ , Do = _____

Math problem: $\frac{\text{Mi}}{\text{Mi}} + \frac{\text{Do}}{\text{Do}} = \underline{\hspace{2cm}}$ and $\frac{\text{Do}}{\text{Do}} + \frac{\text{Mi}}{\text{Mi}} = \underline{\hspace{2cm}}$

Question: True or False? _____

Fantastic!



Hand Signs



"Mi"




"Re"



"Do"


Piano Fingering Chart



Note E (Mi)
Ring Finger



Note D (Re)
Middle Finger



Note C (Do)
Pointer Finger





Keyboard Practice Pad

