

Keyboard lily58/rev1

Layout LAYOUT

Author topher-dvorak-qwerty

Date 8/19/2020 12:42:41 PM

Source https://github.com/qmk/qmk_firmware/tree/master/keyboards/lily58

Notes


Layer 0 (default) uses DVORAK

Layer 1 is from the standard Lily58, slightly modified F keys


Layer 2 is from the standard Lily58, F keys removed and replaced with utility functions like printscreen, insert, delete, etc.

Layer 3 switches alphas from DVORAK to QWERTY (for easier shortcuts like Ctrl+C, Ctrl+V, Alt+F4)


Layer 0



Layer 1



Layer 2



Layer 3

