

Universal Windows Platform

Business applications

Microsoft Dynamics

Certification types

MOS

MTA

MCSA

MCSD

MCSE

Microsoft Certified Trainers

Microsoft Certified Educator

Specialist

Special offersYour benefits & exams

More

Hire certified professionals

News

Community

Software Assurance

Volume Licensing

Worldwide training and certification

Training and certification for students

Help

Type

!

 to start highlighting.

×

Course 20774A:

Perform Cloud Data Science with Azure Machine Learning

Hide all

⊖

 Choose how you want to learn: online or in a classroom

Compare learning environments

On-demand training

Learn more

Classroom training

Learn more

Anytime access

✓

Compare learning environments

On-demand training

[Learn more](#)

Type

!

 to start highlighting.

×

[Learn more](#)

Anywhere access to recorded instructor	✓	
Microsoft official training content	✓	✓
In-depth training	✓	✓
Hands-on labs	✓	✓
SATV redemption	✓	✓
Ask instructor questions in person		✓
Attend live class in person		✓
Attend live class remotely		✓
Time commitment	Self-paced (3 month access)	5 days

Find a Microsoft Learning Partner

Find an on-demand training partner

Find a classroom training partner

−

About this course

- Audience(s):

Data Professional
- Technology:

SQL Server
- Level:

300
- This Revision:

A
- Length:

5 days
- Language(s):

English
- First published:

16 June 2017

−

Overview

About this course

The main purpose of the course is to give students the ability to use Azure Machine Learning, and to provide an introduction to the tools such as HDInsight and R Services.

Type to start highlighting. ✕

Audience profile

The primary audience for this course is people who wish to analyze and present data by using Azure Machine Learning.

The secondary audience is IT professionals, Developers , and information workers who need to support solutions based on Azure machine learning.

At course completion

After completing this course, students will be able to:



- Explain machine learning, and how algorithms and languages are used
- Describe the purpose of Azure Machine Learning, and list the main features of Azure Machine Learning Studio
- Upload and explore various types of data to Azure Machine Learning
- Explore and use techniques to prepare datasets ready for use with Azure Machine Learning
- Explore and use feature engineering and selection techniques on datasets that are to be used with Azure Machine Learning
- Explore and use regression algorithms and neural networks with Azure Machine Learning
- Explore and use classification and clustering algorithms with Azure Machine Learning
- Use R and Python with Azure Machine Learning, and choose when to use a particular language
- Explore and use hyperparameters and multiple algorithms and models, and be able to score and evaluate models
- Explore how to provide end-users with Azure Machine Learning services, and how to share data generated from Azure Machine Learning models
- Explore and use the Cognitive Services APIs for text and image processing, to create a recommendation application, and describe the use of neural networks with Azure Machine Learning
- Explore and use HDInsight with Azure Machine Learning
- Explore and use R and R Server with Azure Machine Learning, and explain how to deploy and configure SQL Server to support R services

Course details

Course Outline

Module 1: Introduction to Machine Learning

This module introduces machine learning and discussed how algorithms and languages are used.

Type  to start highlighting. 

Lessons

- What is machine learning?
- Introduction to machine learning algorithms
- Introduction to machine learning languages

Lab : Introduction to machine Learning

- Sign up for Azure machine learning studio account
- View a simple experiment from gallery
- Evaluate an experiment

After completing this module, students will be able to:

- Describe machine learning
- Describe machine learning algorithms
- Describe machine learning languages

Module 2: Introduction to Azure Machine Learning

Describe the purpose of Azure Machine Learning, and list the main features of Azure Machine Learning Studio.

Lessons

- Azure machine learning overview
- Introduction to Azure machine learning studio
- Developing and hosting Azure machine learning applications

Lab : Introduction to Azure machine learning

- Explore the Azure machine learning studio workspace
- Clone and run a simple experiment
- Clone an experiment, make some simple changes, and run the experiment

After completing this module, students will be able to:

- Describe Azure machine learning.
- Use the Azure machine learning studio.
- Describe the Azure machine learning platforms and environments.

Module 3: Managing Datasets

At the end of this module the student will be able to upload and explore various types of data in Azure machine learning.

Lessons

- Categorizing your data
- Importing data to Azure machine learning
- Exploring and transforming data in Azure machine learning

Type ! to start highlighting. ✕

Lab : Managing Datasets

- Prepare Azure SQL database
- Import data
- Visualize data
- Summarize data

After completing this module, students will be able to:

- Understand the types of data they have.
- Upload data from a number of different sources.
- Explore the data that has been uploaded.

Module 4: Preparing Data for use with Azure Machine Learning

This module provides techniques to prepare datasets for use with Azure machine learning.

Lessons

- Data pre-processing
- Handling incomplete datasets

Lab : Preparing data for use with Azure machine learning

- Explore some data using Power BI
- Clean the data

After completing this module, students will be able to:

- Pre-process data to clean and normalize it.
- Handle incomplete datasets.

Module 5: Using Feature Engineering and Selection

This module describes how to explore and use feature engineering and selection techniques on datasets that are to be used with Azure machine learning.

Lessons

- Using feature engineering
- Using feature selection

Lab : Using feature engineering and selection

- Prepare datasets
- Use Join to Merge data

Type  to start highlighting. 

After completing this module, students will be able to:

- Use feature engineering to manipulate data.
- Use feature selection.

Module 6: Building Azure Machine Learning Models

This module describes how to use regression algorithms and neural networks with Azure machine learning.

Lessons

- Azure machine learning workflows
- Scoring and evaluating models
- Using regression algorithms
- Using neural networks

Lab : Building Azure machine learning models

- Using Azure machine learning studio modules for regression
- Create and run a neural-network based application

After completing this module, students will be able to:

- Describe machine learning workflows.
- Explain scoring and evaluating models.
- Describe regression algorithms.
- Use a neural-network.

Module 7: Using Classification and Clustering with Azure machine learning models

This module describes how to use classification and clustering algorithms with Azure machine learning.

Lessons

- Using classification algorithms
- Clustering techniques
- Selecting algorithms

Lab : Using classification and clustering with Azure machine learning models

- Using Azure machine learning studio modules for classification.
- Add k-means section to an experiment

- Add PCA for anomaly detection.
- Evaluate the models

Type to start highlighting. ✕

After completing this module, students will be able to:

- Use classification algorithms.
- Describe clustering techniques.
- Select appropriate algorithms.

Module 8: Using R and Python with Azure Machine Learning

This module describes how to use R and Python with azure machine learning and choose when to use a particular language.

Lessons

- Using R
- Using Python
- Incorporating R and Python into Machine Learning experiments

Lab : Using R and Python with Azure machine learning

- Exploring data using R
- Analyzing data using Python

After completing this module, students will be able to:

- Explain the key features and benefits of R.
- Explain the key features and benefits of Python.
- Use Jupyter notebooks.
- Support R and Python.

Module 9: Initializing and Optimizing Machine Learning Models

This module describes how to use hyper-parameters and multiple algorithms and models, and be able to score and evaluate models.

Lessons

- Using hyper-parameters
- Using multiple algorithms and models
- Scoring and evaluating Models



Lab : Initializing and optimizing machine learning models

- Using hyper-parameters

After completing this module, students will be able to:

- Use hyper-parameters.

- Use multiple algorithms and models to create ensembles.
- Score and evaluate ensembles.

Type  to start highlighting. 

Module 10: Using Azure Machine Learning Models

This module explores how to provide end users with Azure machine learning services, and how to share data generated from Azure machine learning models.

Lessons

- Deploying and publishing models
- Consuming Experiments

Lab : Using Azure machine learning models

- Deploy machine learning models
- Consume a published model

After completing this module, students will be able to:

- Deploy and publish models.
- Export data to a variety of targets.

Module 11: Using Cognitive Services

This module introduces the cognitive services APIs for text and image processing to create a recommendation application, and describes the use of neural networks with Azure machine learning.

Lessons

- Cognitive services overview
- Processing language
- Processing images and video
- Recommending products

Lab : Using Cognitive Services



- Build a language application
- Build a face detection application
- Build a recommendation application

After completing this module, students will be able to:

- Describe cognitive services.
- Process text through an application.
- Process images through an application.
- Create a recommendation application.

Module 12: Using Machine Learning with HDInsight

This module describes how use HDInsight with Azure machine learning.

Type  to start highlighting. 

Lessons

- Introduction to HDInsight
- HDInsight cluster types
- HDInsight and machine learning models

Lab : Machine Learning with HDInsight

- Provision an HDInsight cluster
- Use the HDInsight cluster with MapReduce and Spark

After completing this module, students will be able to:

- Describe the features and benefits of HDInsight.
- Describe the different HDInsight cluster types.
- Use HDInsight with machine learning models.

Module 13: Using R Services with Machine Learning

This module describes how to use R and R server with Azure machine learning, and explain how to deploy and configure SQL Server and support R services.

Lessons

- R and R server overview
- Using R server with machine learning
- Using R with SQL Server

Lab : Using R services with machine learning

- Deploy DSVM
- Prepare a sample SQL Server database and configure SQL Server and R
- Use a remote R session
- Execute R scripts inside T-SQL statements

After completing this module, students will be able to:

- Implement interactive queries.
- Perform exploratory data analysis.

Prerequisites

In addition to their professional experience, students who attend this course should have:

- Programming experience using R, and familiarity with common R packages
- Knowledge of common statistical methods and data analysis
- Basic knowledge of the Microsoft Windows operating system and its core functionality.
- Working knowledge of relational databases.

Type to start highlighting. ✕

Community

Looking for training resources, events and advice from peers? Join the [Microsoft Training and Certification Community](#).

Preparing for an exam now? Find your [Microsoft Certification Study Group](#).

Talk to us on these social networks:

- [Facebook](#)
- [Twitter](#)
- [LinkedIn](#)

About

[About Microsoft training and certification](#)

[Special offers](#)

[Worldwide sites](#)

[Learning partners](#)

[Site map](#)

[Support resources](#)

[Support options](#)

[Microsoft Office support](#)

[North America Regional Service Center](#)

[Latin America Regional Service Center](#)

[Asia Pacific Regional Service Center](#)

[Europe/Africa Regional Service Center](#)

[Related sites](#)

[TechNet](#)

[MSDN](#)

[Microsoft Virtual Academy](#)

[Microsoft Imagine Academy](#)

[Microsoft in Education](#)

[Microsoft DreamSpark](#)

[Imagine Cup](#)