

## UPS Electronic Return Label: View/Print Label

1. Ensure that there are no other tracking labels attached to your shipment.
2. **Fold the printed label at the dotted line.** Place the label in a UPS Shipping Pouch. If you do not have a pouch, affix the folded label using clear plastic shipping tape over the entire label. Take care not to cover any seams or closures.

### 3. GETTING YOUR SHIPMENT TO UPS

- o Daily Pick up customers may add return package(s) to their outbound shipments by having them ready for the driver as usual.
- o Take this parcel to any location of The UPS Store®, UPS Access Point™, UPS Drop Box, UPS Customer Center, UPS Alliance partners (Office Depot® or Staples®) or an Authorized Shipping Outlet near you. Return items sent via UPS Returns® services (including via UPS Ground) are accepted at all UPS Drop Box locations. To find the closest drop box location, visit [UPS Global Locator](#)

UPS Access Point™  
THE UPS STORE






9710 TRAVILLE GATEWAY DR  
ROCKVILLE MD

UPS Access Point™  
THE UPS STORE

325 ELLINGTON BLVD  
GAITHERSBURG MD

UPS Access Point™  
MDGAI-LOCKR-UPSCC-  
GAITHERSBURG  
9401 GAITHER RD  
GAITHERSBURG MD

FOLD HERE

LUNING HAO 2404539604 LUNING HAO 10221 NOLAN DR ROCKVILLE MD 20850  <b>SHIP TO:</b> DELL DELL ARRC NASHVILLE 6852 EASTGATE BLVD LEBANON TN 37090	1 LBS 1 OF 1  <b>RS</b>	<b>TN 372 9-03</b> 	 <b>UPS GROUND</b> TRACKING #: 1Z 3V7 13R 90 9271 6657		BILLING: P/P DESC: Inspiron 13 7000 Series - 7370 RETURN SERVICE  Reference #1: 367608642 Reference #2: 3406731	 XOL 18 07 27 NV45 03 04 07/2018 <b>367608642</b> 
--	----------------------------------	---	--	--	--	---