


XCODE TIPS AND TRICKS

You will spend most of your development time in Apple's Integrated Development Environment (IDE) called Xcode.





EFFICIENCY

1. **Reduce** the **time** it takes to complete a certain activity.

2. **Increase** the **output** of a particular activity.


3. **Shift** to a **higher-leverage** activity.

Andrew Grove, Former Intel CEO





KEYBOARD SHORTCUTS

A combination of keys
that when pressed in
sequence, perform a
task.



TOP 10 XCODE SHORTCUTS



1

SHOW / HIDE NAVIGATOR

CMD + 0

2

SHOW / HIDE UTILITIES PANEL

CMD + OPTION + 0

3

HISTORY - BACK

CMD + SHIFT + ←

4

OPEN QUICKLY

CMD + SHIFT + O

5

FIND IN FILE

SHIFT + F

6

FIND IN PROJECT

CMD + SHIFT + F

7

OPEN HEADER DEFINITION

CMD + CLICK

8

COMMENT / UNCOMMENT CODE

CMD + /

9

ACTIVATE THE JUMP BAR

CONTROL + 6

10

OPEN DOCUMENTATION

OPTION + CLICK

THANK YOU

