

Filter By Room Type

All

Filter By City

All

May 22

Jun 22

Jul 22

W 19

W 20

W 21

W 22

W 23

W 24

W 25

W 26

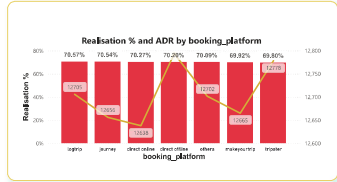
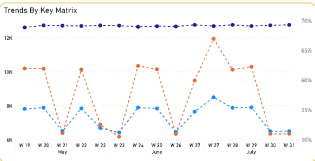
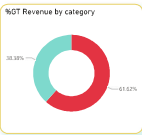
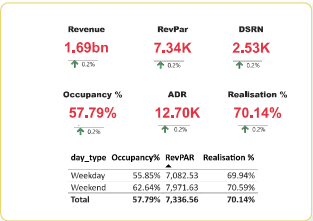
W 27

W 28

W 29

W 30

W 31



property_id	property_name	city	Revenue	RevPAR	Occupancy %	ADR	DSRN	DSRN	DURN	Realisation %	Cancellation %	Average Ratings
16582	Athiq Bay	Dubai	14M	6,354	53.40%	11,712	98	52	36	69.34%	25.24%	3.07
17562	Athiq Bay	Mumbai	51M	6,803	46.80%	15,167	83	37	26	69.60%	25.04%	2.37
18582	Athiq Bay	Hyderabad	44M	6,716	65.81%	9,446	121	80	56	70.20%	24.68%	4.3
19582	Athiq Bay	Bangalore	83M	5,112	65.66%	14,183	96	63	44	70.47%	24.29%	4.28
16561	Athiq Blu	Dubai	57M	8,612	65.66%	13,115	73	48	33	69.85%	25.56%	4.29
17561	Athiq Blu	Mumbai	33M	9,447	66.19%	14,271	85	56	39	70.14%	24.41%	4.59
18561	Athiq Blu	Hyderabad	53M	5,679	65.46%	8,676	107	70	49	70.36%	24.27%	4.25
Total			1688M	7,337	57.79%	12,696	2,528	1,461	1,025	70.14%	24.84%	3.62

Revenue by week no and category

category ● Business ● Luxury

