

# YTD Sales Dashboard

Delish

Jucies

Yummies

\$9.4M

Total Sales

\$4.3M

Total Cost

\$5.1M

Total Profit

54.2%

Profit %

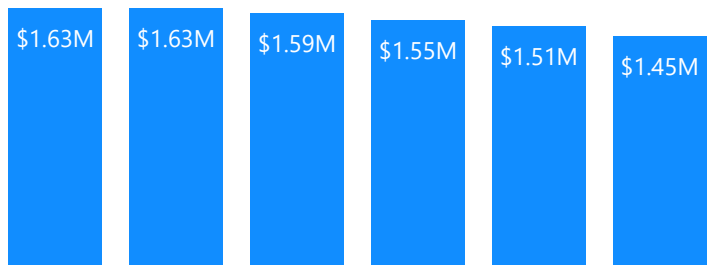
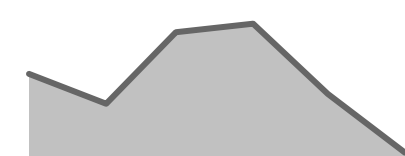
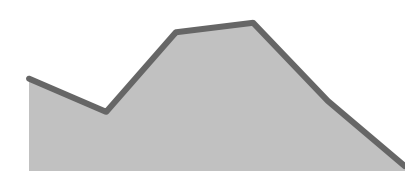
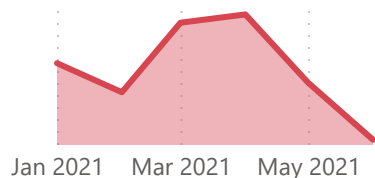
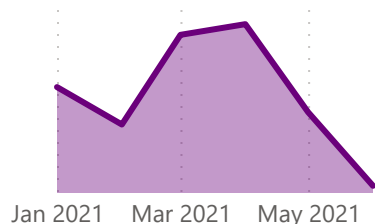
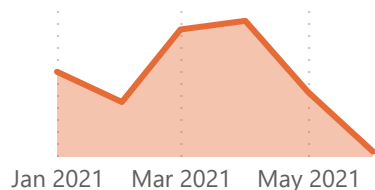
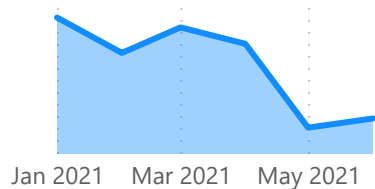
378.3K







Total Customers

\$24.7

Sales Per Customer

Sales by Country



Picture	Sales person	Profit %	Total Profit	
	Andria Kimpton	54.6%	\$273,212.9	👍
	Beverie Moffet	54.2%	\$274,411.0	👍
	Brien Boise	57.8%	\$265,030.1	👍
	Ches Bonnell	53.4%	\$267,441.7	👍
	Curtice Advani	61.3%	\$256,929.9	👍
	Dotty Strutley	53.5%	\$244,074.8	👍

Product	Total Sales	Total Profit	Profit %
50% Dark Bites	\$375,228	\$192,970.3	51.4%
70% Dark Bites	\$421,134	\$262,585.7	62.4%
85% Dark Bars	\$435,939	\$138,926.4	31.9%
99% Dark & Pure	\$439,628	\$275,983.9	62.8%
After Nines	\$435,197	(\$27,147.9)	-6.2%
Almond Choco	\$388,668	\$246,172.7	63.3%
Baker's Choco Chips	\$395,612	\$28,685.5	7.3%
Caramel Stuffed Bars	\$428,183	\$255,047.7	59.6%
Choco Coated Almonds	\$431,606	\$362,928.5	84.1%
Drinking Coco	\$453,572	\$195,967.0	43.2%
Eclairs	\$389,767	\$158,341.1	40.6%

# YTD Sales Dashboard

Delish

Jucies

Yummies

**\$5.1M** **54.2%** **378K**

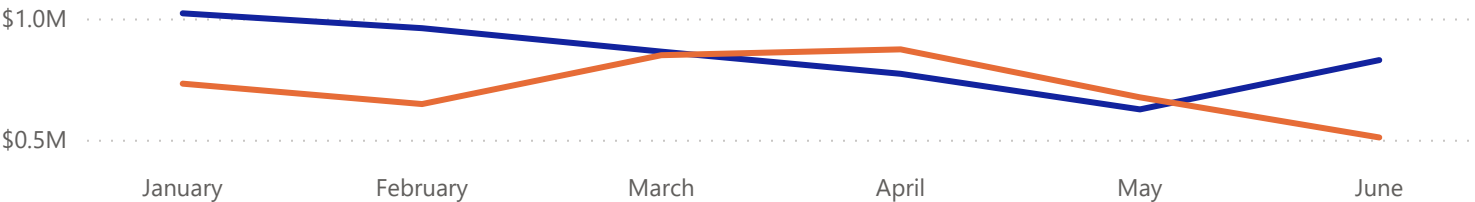
Total Profit

Profit %

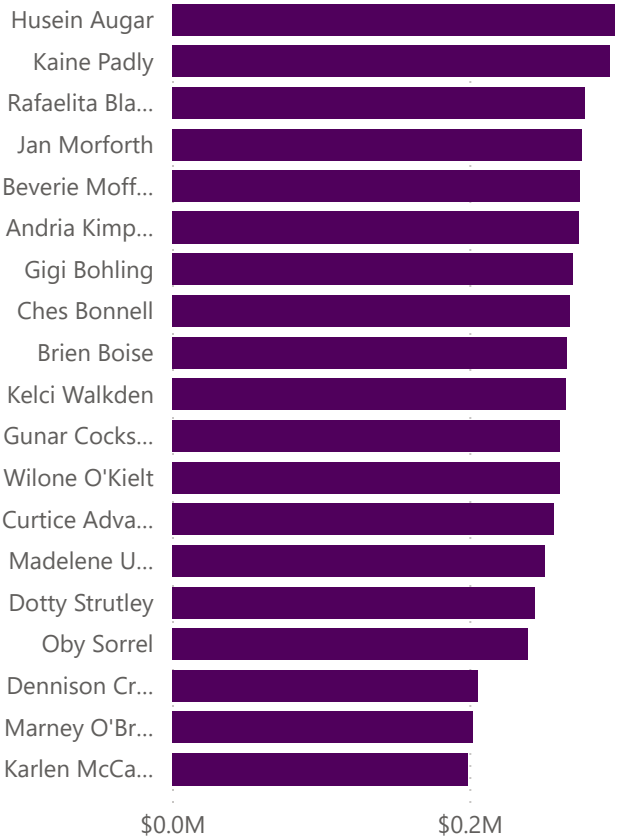
Total Customers

Total Profit and Total Cost by Month

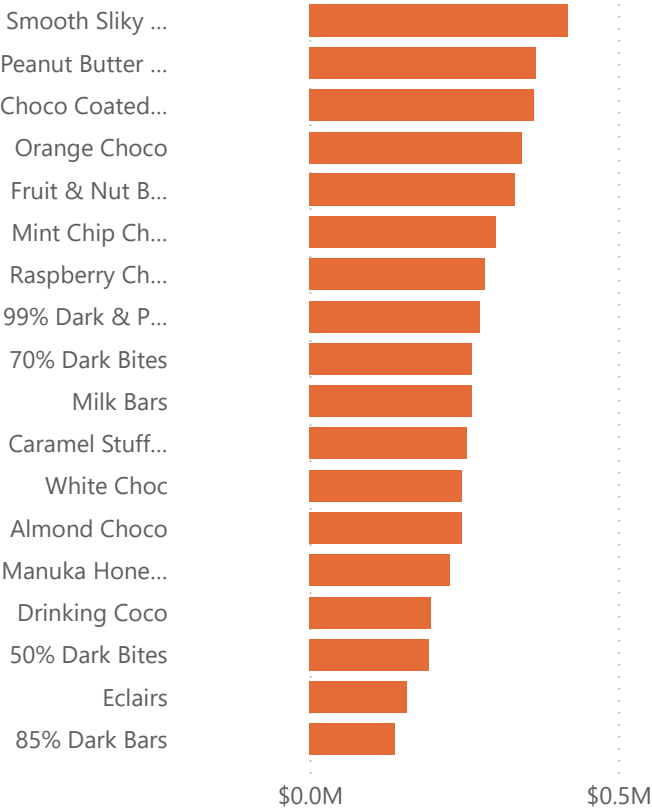
● Total Profit ● Total Cost



Total Profit by Sales person

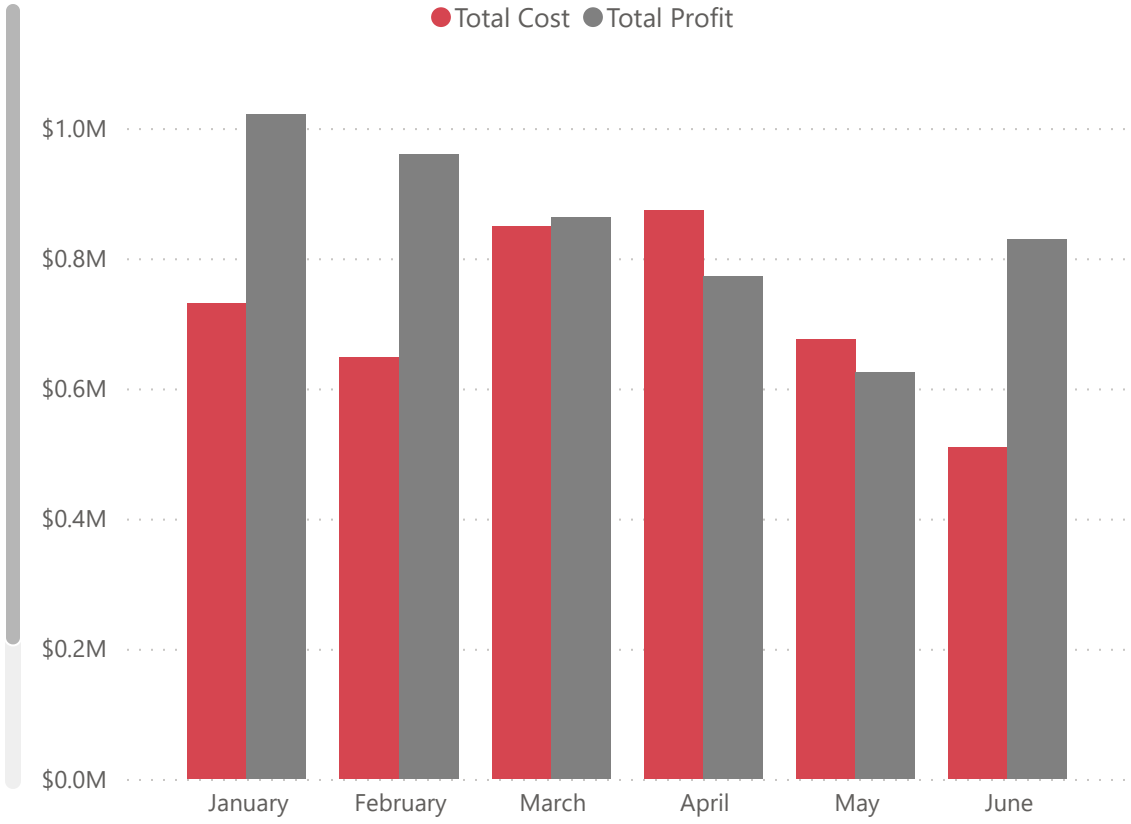


Total Profit by Product



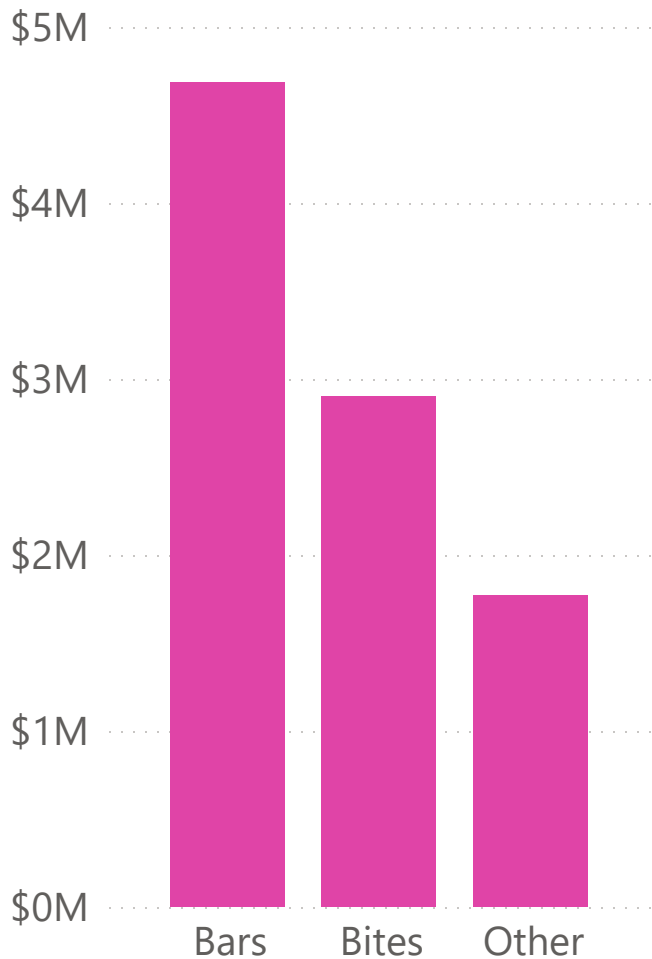
Total Cost and Total Profit by Month

● Total Cost ● Total Profit

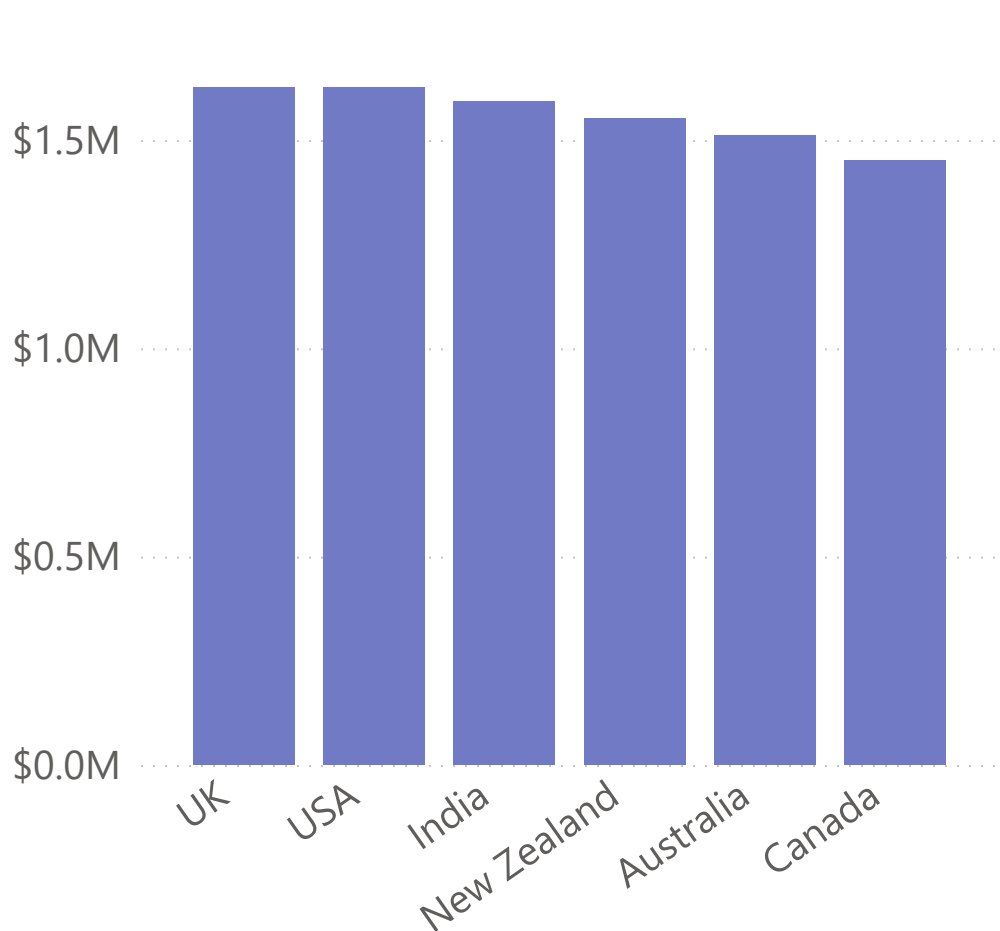


# Awesome Chocolate Sales Dashboard

## Total Amount by Category



## Total Amount by Country



## Total Amount by Month

