

Total Transaction	Total Unit Sold	Total Sales	Total Cost	Total Profit	Average Profit Margin	Total Retailer	Sales Method
9644	2.48M	89.99M	56.78M	33.21M	42.30%	6	3

Select Retailer

☐ Amazon

☐ Foot Locker

☐ Kohl's

☐ Sports Direct

☐ Walmart

☐ West Gear

Select Product

☐ Men's Apparel

☐ Men's Athletic Footwear

☐ Men's Street Footwear

☐ Women's Apparel

☐ Women's Athletic Footwear

☐ Women's Street Footwear

Select Sales Method

☐ In-store

☐ Online

☐ Outlet

Select Region

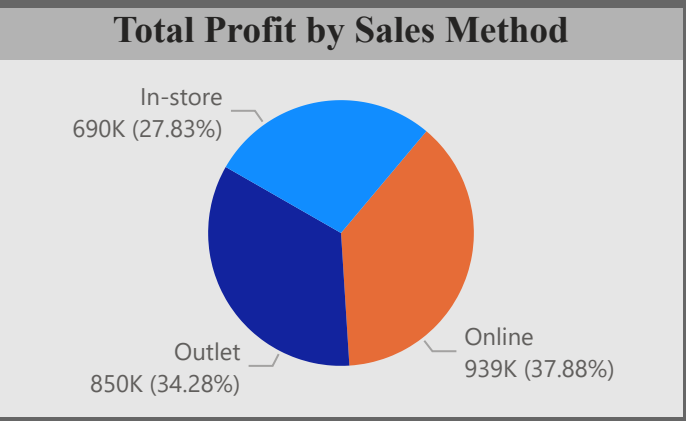
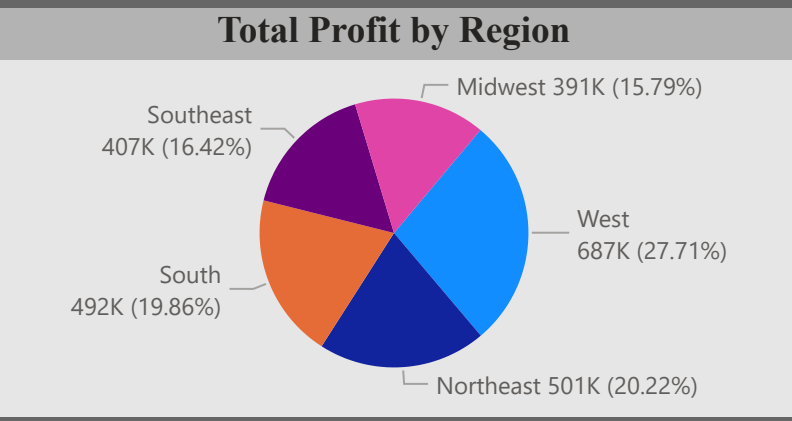
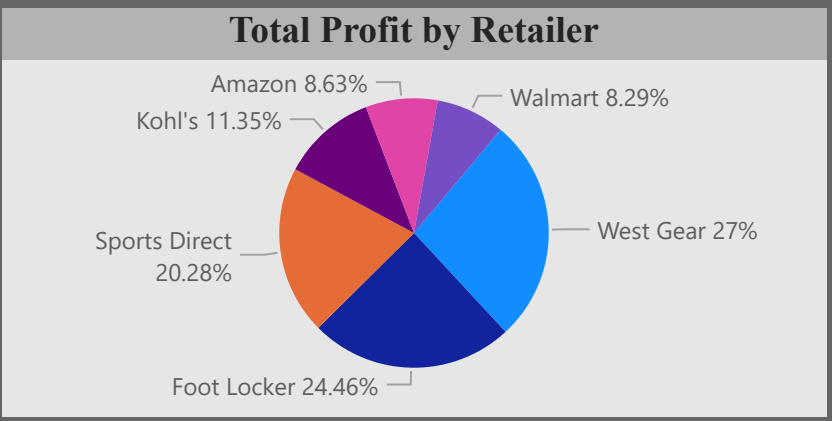
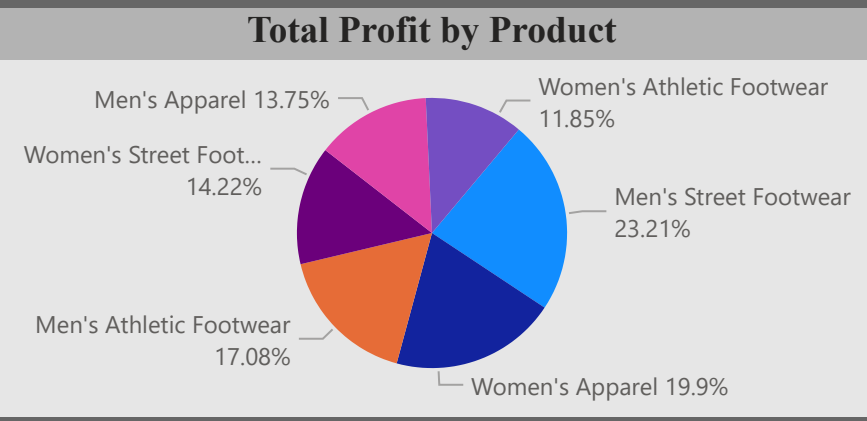
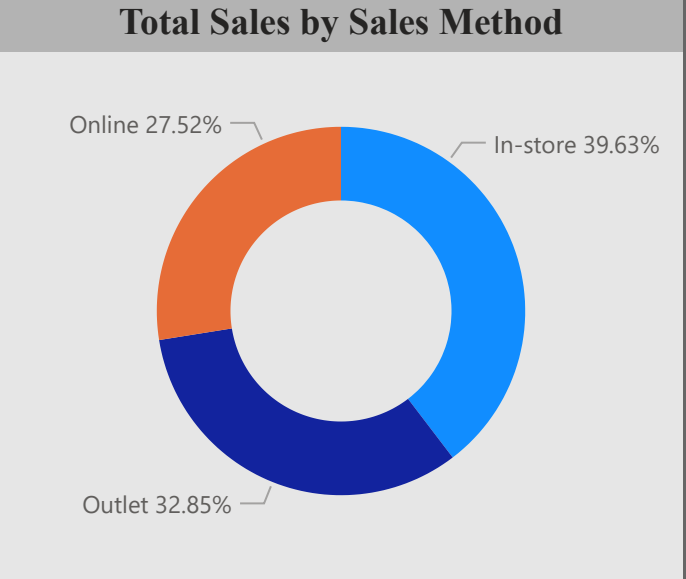
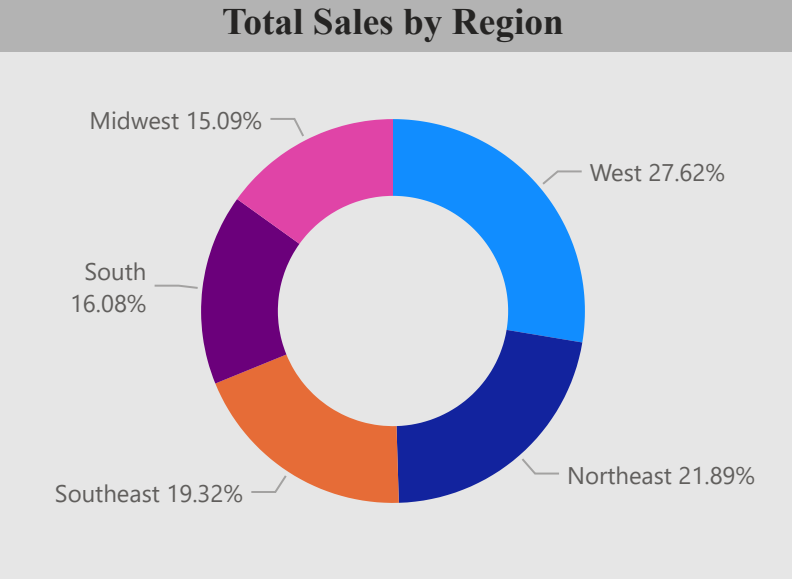
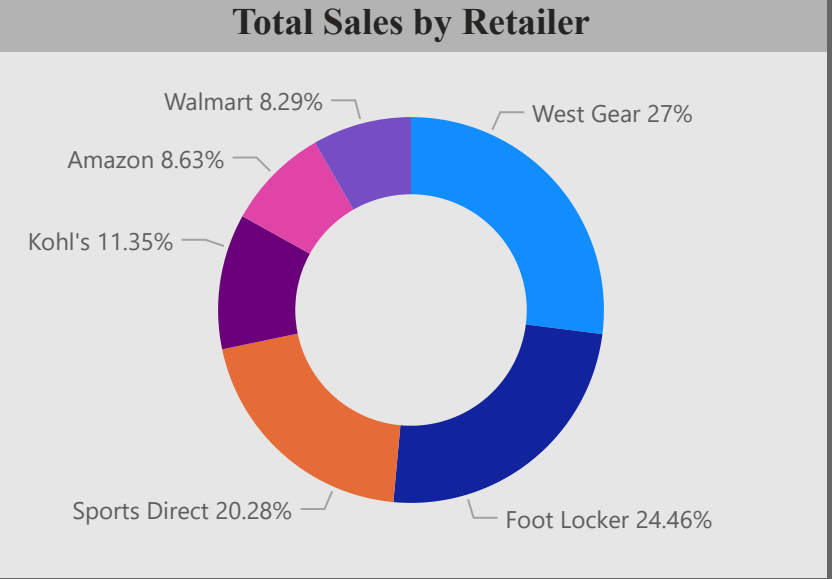
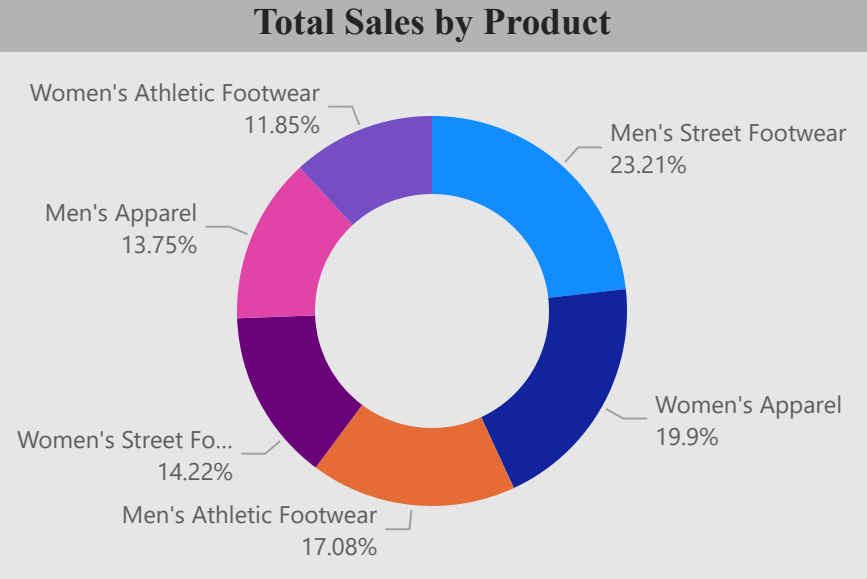
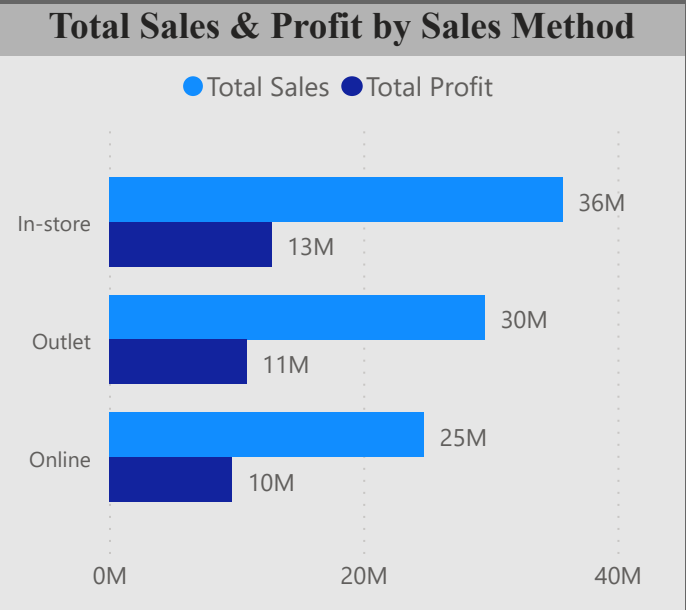
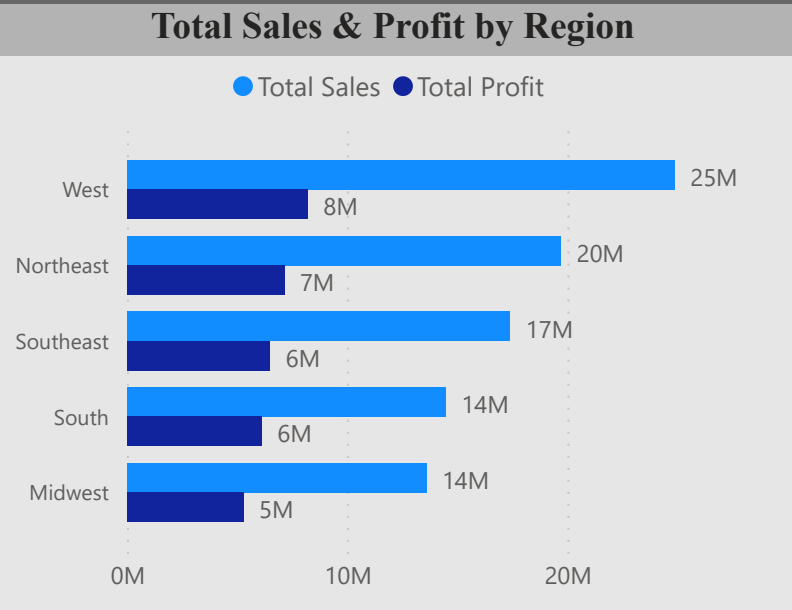
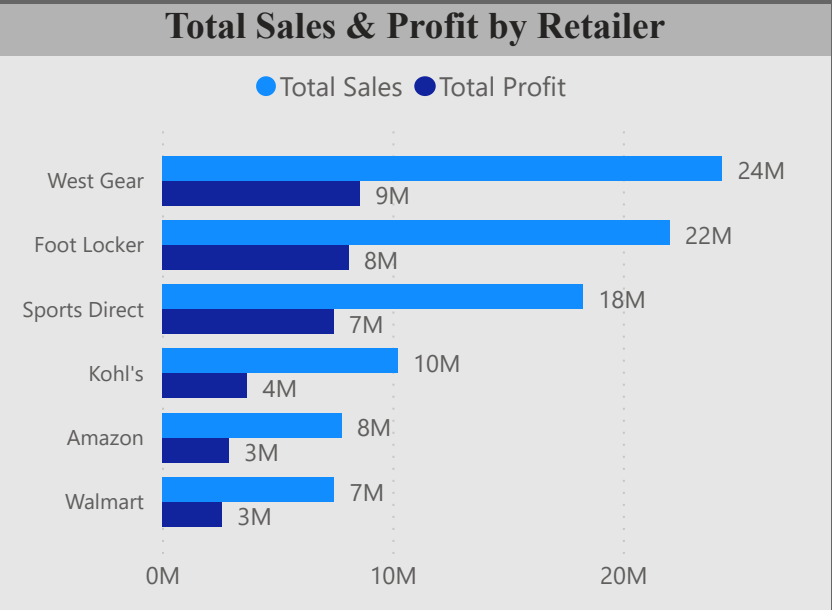
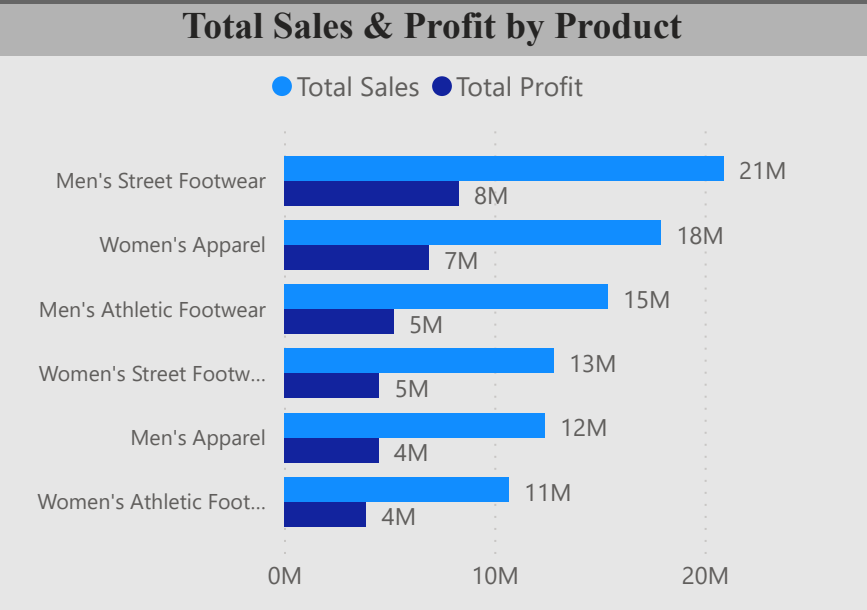
☐ Midwest

☐ Northeast

☐ South

☐ Southeast

☐ West



Sport Products Sales Analysis

20202021

Q1Q2Q3Q4

Select State

All

Select City

All

Total Transaction	Total Unit Sold	Total Sales	Total Cost	Total Profit	Average Profit Margin	Total Retailer	Sales Method
9644	2.48M	89.99M	56.78M	33.21M	42.30%	6	3

Select Retailer

☐ Amazon

☐ Foot Locker

☐ Kohl's

☐ Sports Direct

☐ Walmart

☐ West Gear

Select Product

☐ Men's Apparel

☐ Men's Athletic Footwear

☐ Men's Street Footwear

☐ Women's Apparel

☐ Women's Athletic Footwear

☐ Women's Street Footwear

Select Sales Method

☐ In-store

☐ Online

☐ Outlet

Select Region

☐ Midwest

☐ Northeast

☐ South

☐ Southeast

☐ West

Sales Method

Retailer

Region

Product

In-store

West Gear

West

Men's Street Footwear

Total Profit

33,213,476.15

In-store

12,759,128.75

Outlet

10,798,829.75

Online

9,655,517.65

West Gear

5,499,812.50

Foot Locker

2,809,200.00

Sports Direct

2,061,463.75

Kohl's

1,059,706.25

Amazon

835,908.75

Walmart

493,037.50

West

2,099,816.25

Northeast

1,596,237.50

Southeast

915,221.25

Midwest

753,737.50

South

134,800.00

Men's Street Footwear

483,438.75

Men's Apparel

365,806.25

Women's Street Footw...

341,340.00

Men's Athletic Footwear

316,337.50

Women's Apparel

308,893.75

Women's Athletic Foot...

284,000.00

