

Credit Card Transaction Report

Q4

Q3

Q2

Q1

Date

All



Silver

Blue

Gold

Platinum

F

M

Revenue

55M

Transactions

45M

Interest
Earned

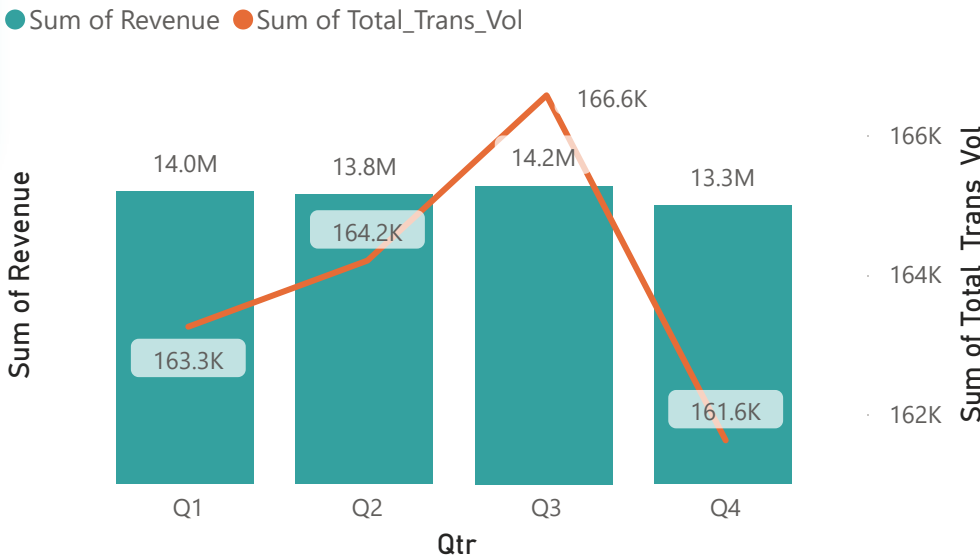
8M

Transaction
Count


656K

Card_Category	Sum of Revenue	Sum of Total_Trans_Amt	Sum of Interest_Earned
Blue	46,139,398	36,957,875	6,495,123
Silver	5,586,332	4,586,746	812,345
Gold	2,454,072	2,024,078	373,210
Platinum	1,135,608	953,314	161,234
Total	55,315,410	44,522,013	7,843,912

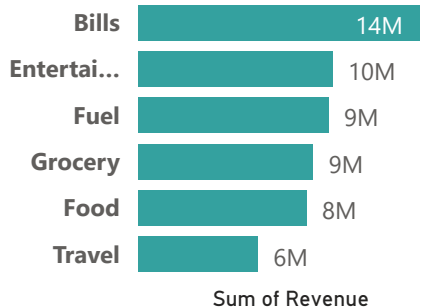
Revenue and Sum of Total_Trans_Vol by Qtr



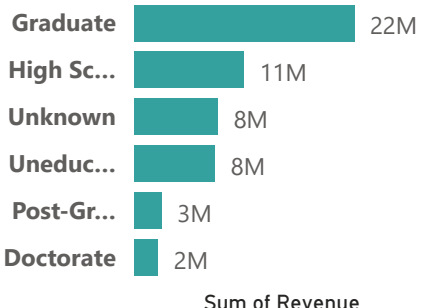
Revenue by Car Holder



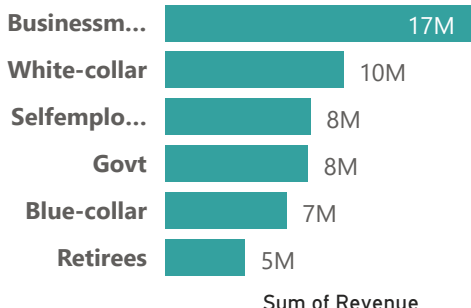
Revenue by Exp Type



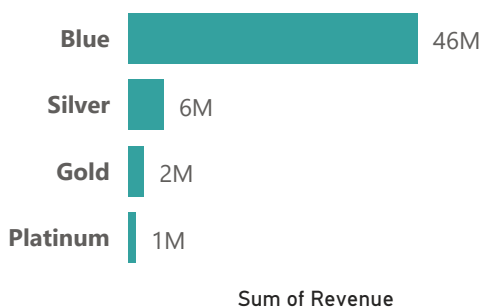
Revenue by Education Level



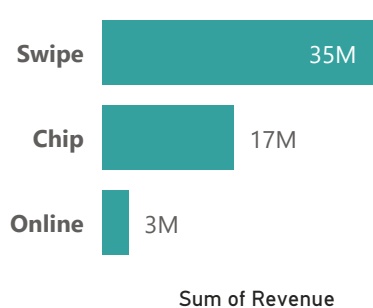
Revenue by Job Nature



Revenue by Card Category



Revenue by Card Usage



Credit Card Customer Report

Q4

Q3

Q2

Q1

Date

All



Revenue

55M

Income

576M

Interest
Earned

8M

Satisfaction
Score

3.19

F

M

Income by Marital_Status

Married

293M

Single

240M

Unknown

43M

Silver

Blue

Gold

Plat...

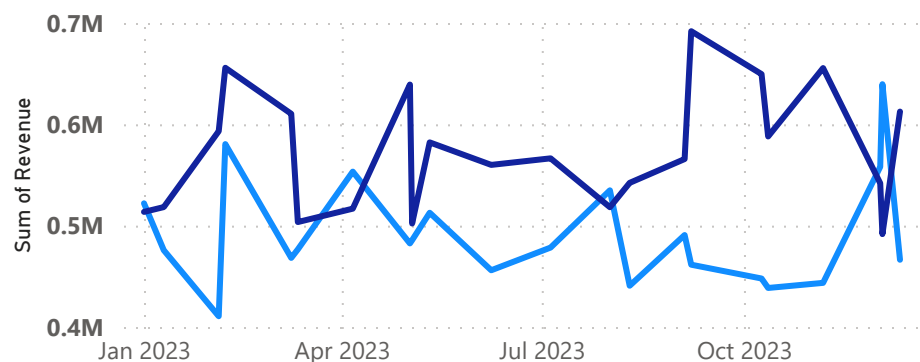
Swipe

Online

Chip

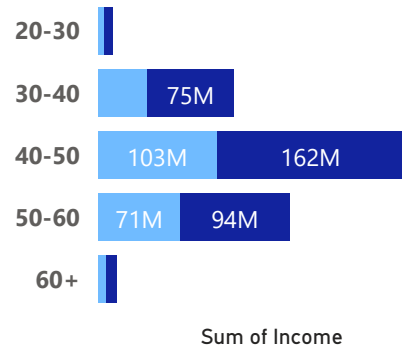
Revenue by Week

Gender ● F ● M



Revenue by Age Group

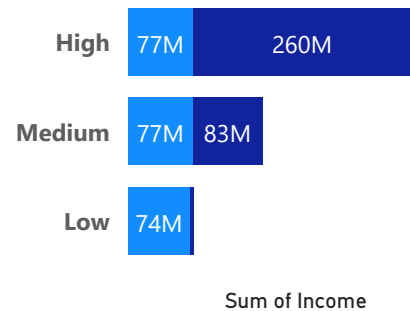
Gend... ● F ● M



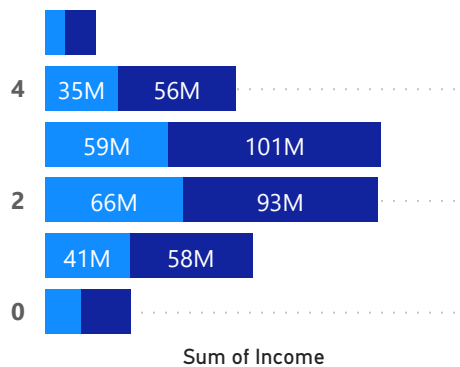
Customer_Job	Sum of Revenue	Sum of Interest_Earned	Sum of Income
Businessman	17,387,832	2,539,390	186,959,919
White-collar	10,114,656	1,441,074	103,930,055
Selfemployeed	8,261,758	1,119,742	75,313,288
Govt	8,111,701	1,160,016	88,773,989
Blue-collar	6,904,279	952,801	72,262,158
Retirees	4,535,184	630,359	48,675,030
Total	55,315,410	7,843,382	575,914,439

Revenue by Income Group

Gender ● F ● M

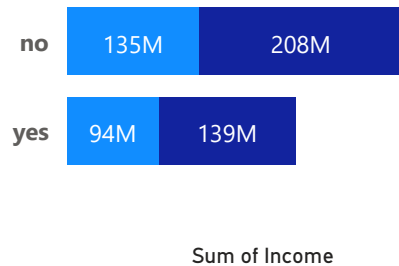


Revenue by No of
Dedpendents



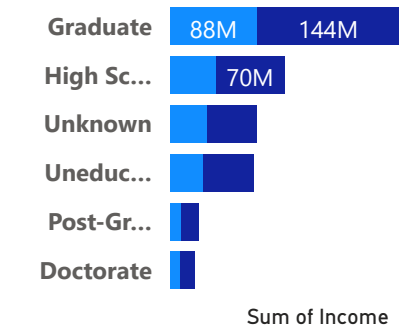
Revenue by Car Holder

Gender ● F ● M



Revenue by Education

Gender ● F ● M



Revenue by Top 5 States

Gender ● F ● M

