



# WELCOME TO Express Link Logistics.

## OUR OBJECTIVES ARE!



OVERVIEW  
DASHBOARD



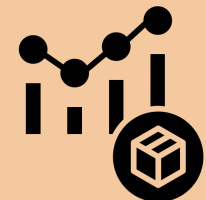
CONSIGMENT  
DASHDOARD




FULLFILLMENT  
RATE  
DASHBOAARD



DEMAND & SUPPLY  
DASHBOARD





# OVERVIEW



## REGION

- ☐ Central
- ☐ East
- ☐ North
- ☐ South
- ☐ West

## CUSTOMER\_TYPE

- ☐ Corporate
- ☐ E-commerce
- ☐ Retail
- ☐ Wholesale

## QUARTER

- ☐ Qtr 1
- ☐ Qtr 2
- ☐ Qtr 3
- ☐ Qtr 4

17.50

Average of Profit\_Margin (%)

25.15

Average of Product\_Weight (kg)

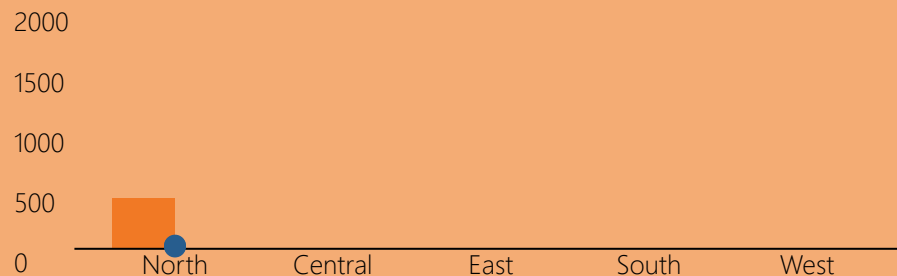
7.48

Average of Delivery\_Time (Days)

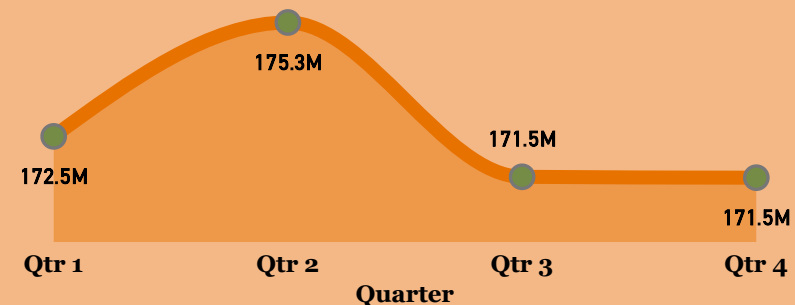
2.88

Average of Customer\_Loyalty\_Score

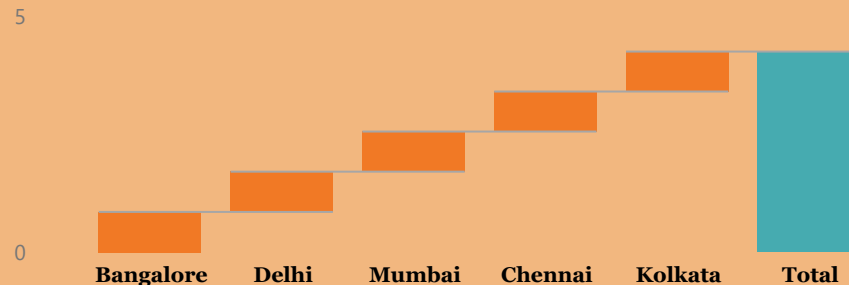
### ORDER BY REGION



### ORDER VALUE TREND BY QUATERS



### Average of Fulfillment\_Rate by Warehouse\_Location



### Return Rate by Customer Type





# CONSIGNMENT



## REGION

- ☐ Central
- ☐ East
- ☐ North
- ☐ South
- ☐ West

## CUSTOMER\_TYPE

- ☐ Corporate
- ☐ E-commerce
- ☐ Retail
- ☐ Wholesale

## QUARTER

- ☐ Qtr 1
- ☐ Qtr 2
- ☐ Qtr 3
- ☐ Qtr 4

17.50

Average of Profit\_Margin (%)

25.15

Average of Product\_Weight (kg)

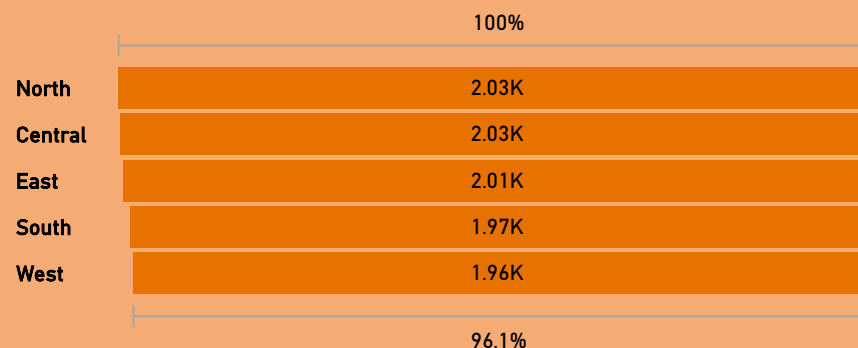
7.48

Average of Delivery\_Time (Days)

2.88

Average of Customer\_Loyalty\_Score

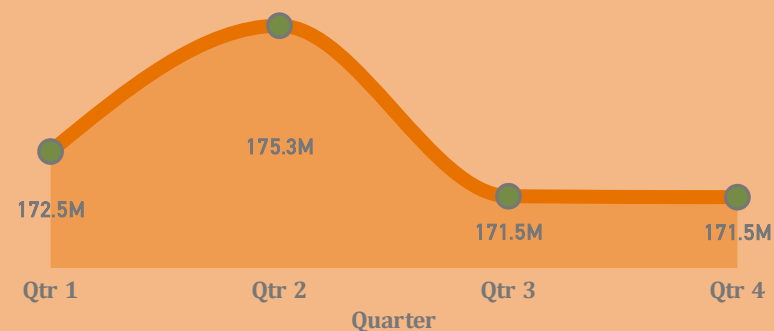
### ORDER BY REGION



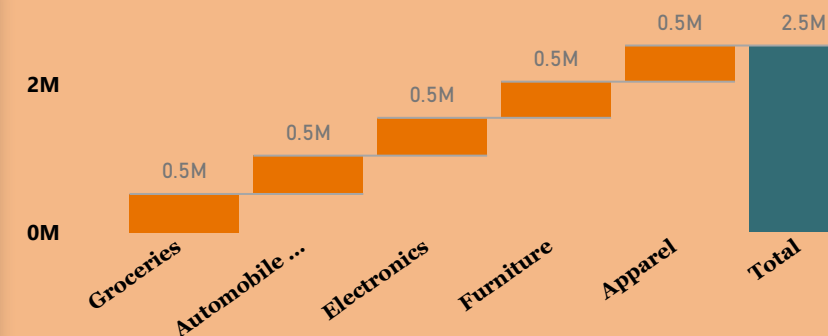
### CUSTOMER TYPE DISTRIBUTION



### ORDER VALUE TREND BY QUATERS



### ORDER QUANTITY BY PRODUCT CATEGORY





# FULLFILLMENT RATE



## REGION

- ☐ Central
- ☐ East
- ☐ North
- ☐ South
- ☐ West

## CUSTOMER\_TYPE

- ☐ Corporate
- ☐ E-commerce
- ☐ Retail
- ☐ Wholesale

## QUARTER

- ☐ Qtr 1
- ☐ Qtr 2
- ☐ Qtr 3
- ☐ Qtr 4

0.85

Average of Fulfillment\_Rate by cities

504K

Sum of Order\_Quantity average per Region

74.99

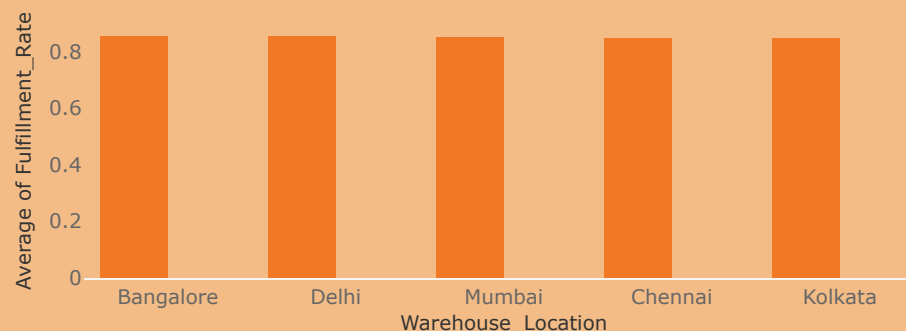
Avg\_Warehouse\_Capacity

2.88

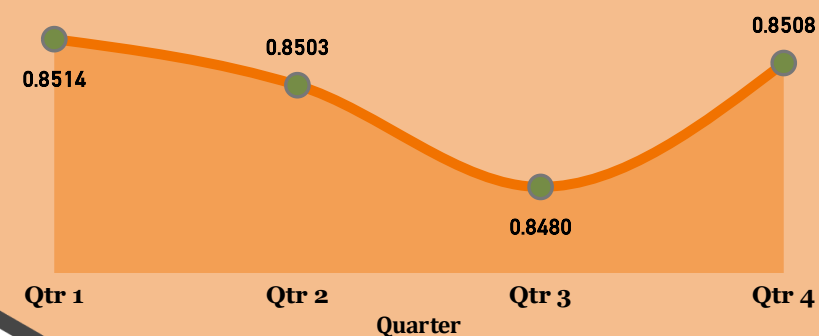
Average of Customer\_Loyalty\_Score



Average of Fulfillment\_Rate by Warehouse\_Location




Sum of Fulfillment\_Rate by Quarter



Sum of Delayed\_Delivery by Region



Sum of Order\_Quantity average per Region 2 by Warehouse\_Location





# DEMAND & SUPPLY



## REGION

- ☐ Central
- ☐ East
- ☐ North
- ☐ South
- ☐ West

## CUSTOMER\_TYPE

- ☐ Corporate
- ☐ E-commerce
- ☐ Retail
- ☐ Wholesale

## QUARTER

- ☐ Qtr 1
- ☐ Qtr 2
- ☐ Qtr 3
- ☐ Qtr 4

690.78M

Sum of Order\_Value

17.50

Average of Profit\_Margin (%)

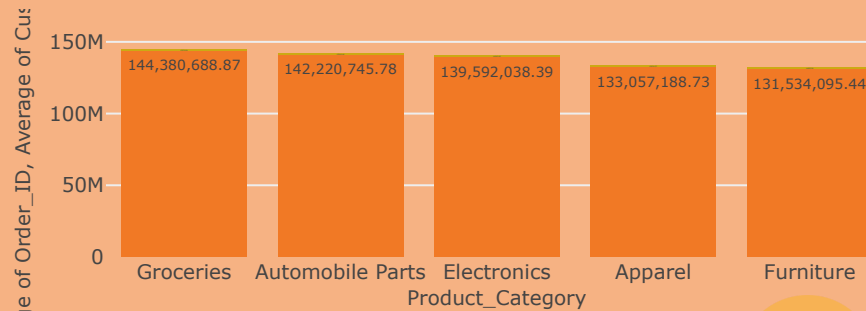
4.07K

Average of Transportation\_Cost

5.80K

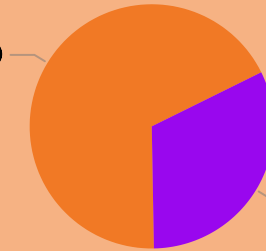
Average of Total\_Cost\_per\_Order

Average of Order by Product\_Category



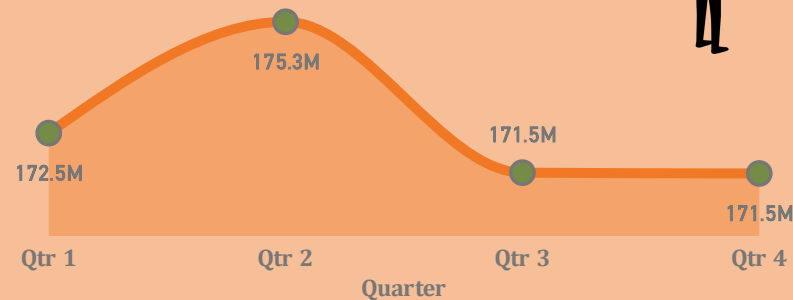
Distrubution transportaion and operational cost

Sum of Operational\_Cost (₹)



Sum of Transportation\_Cost

Total revenue by Quarter



Count of Order by Carrier

Carrier\_Name India Post FedEx Blue Dart Delhivery DHL

