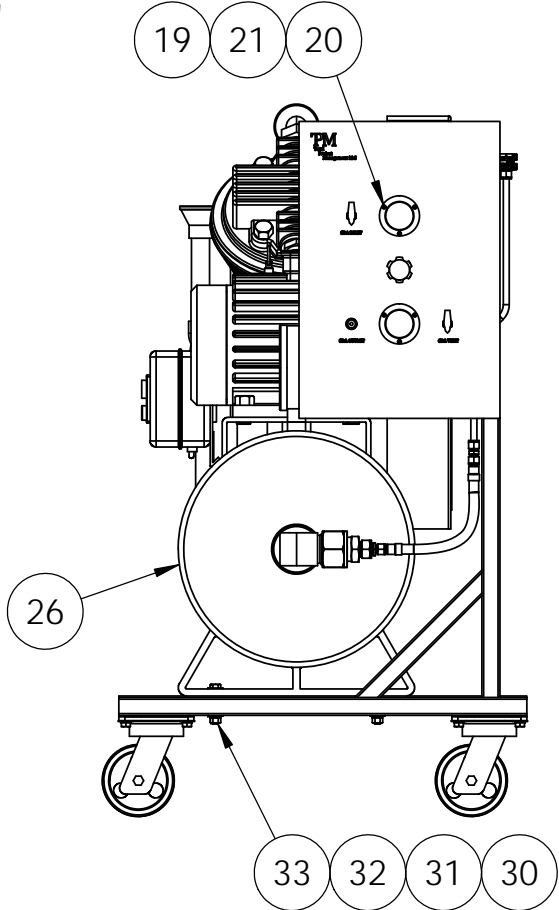
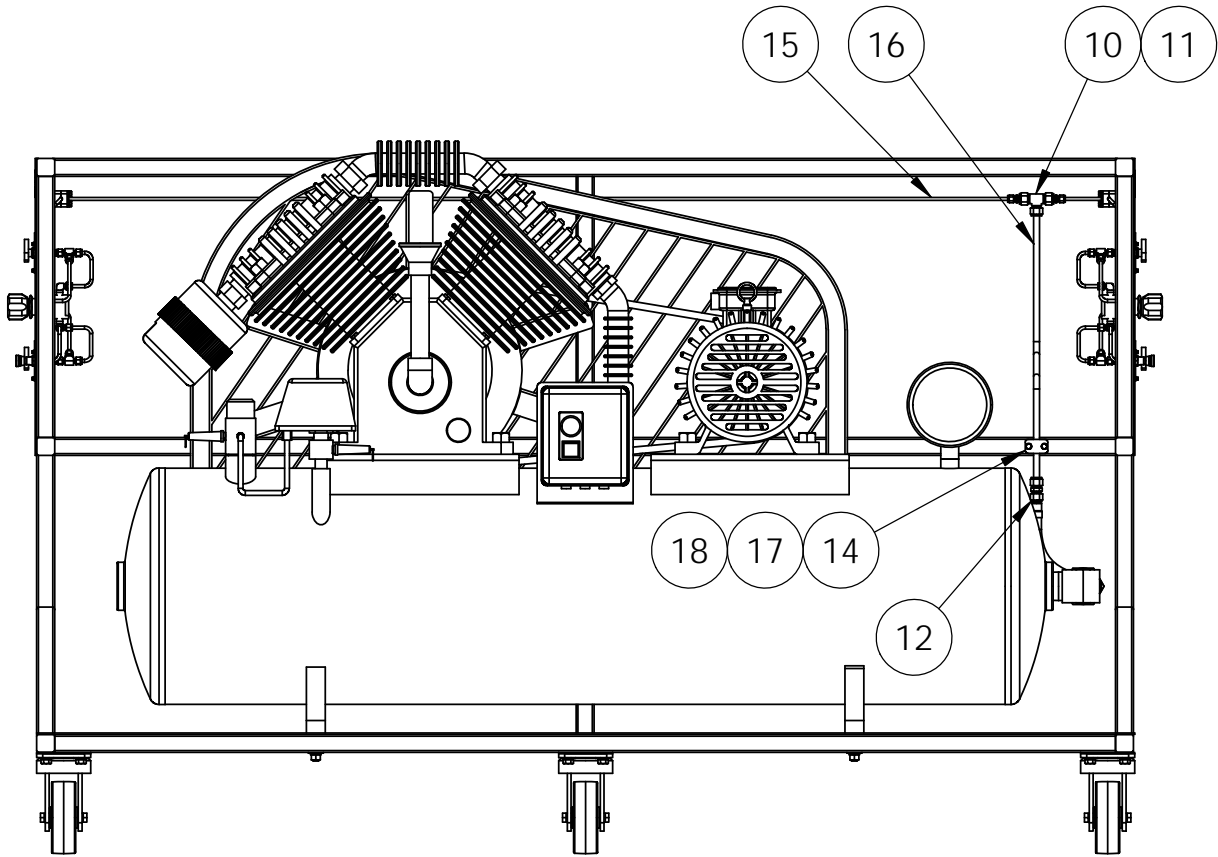
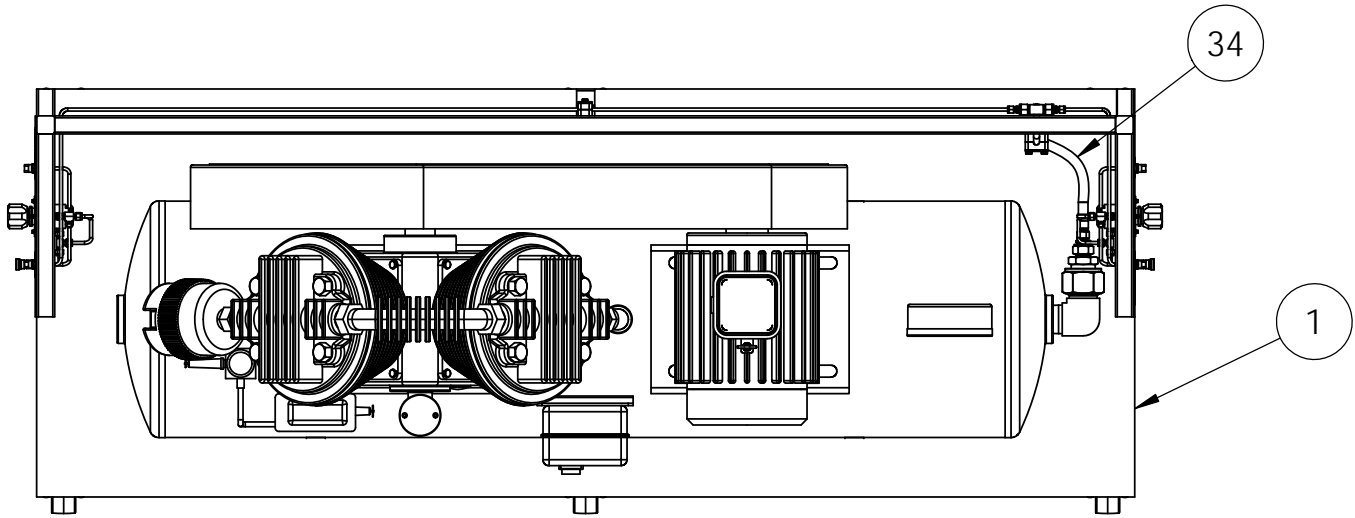


D

C

B

A



PROPRIETARY AND CONFIDENTIAL
THE INFORMATION CONTAINED IN THIS
DRAWING IS THE SOLE PROPERTY OF
TOTAL PROJECT MANAGEMENT LLC. ANY
REPRODUCTION IN PART OR AS A WHOLE
WITHOUT THE WRITTEN PERMISSION OF
TOTAL PROJECT MANAGEMENT LLC IS
PROHIBITED.

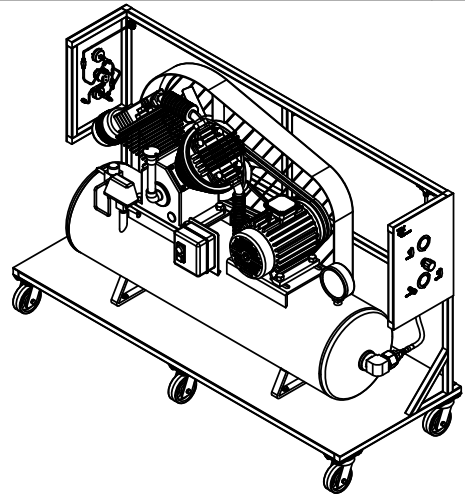
TPM
Total
Project
Management LLC

UNLESS OTHERWISE SPECIFIED:
- DIMENSIONS ARE INCHES
[MILLIMETERS]
ANGLES: ± 1° BEND ±0.030
ONE PLACE DECIMAL ± 0.1
TWO PLACE DECIMAL ± 0.03
THREE PLACE DECIMAL ±0.020
INTERPRET DRAWING PER
ANSI 14.41
MATERIAL N/A
FINISH N/A
DO NOT SCALE DRAWING

	NAME	DATE
DRAWN	MLJ	7/18/16
CHECKED		
ENG APPR.		
MFG APPR.		
Q.A.		
COMMENTS: - DRAWING IS SUBJECT TO CHANGE WITHOUT NOTICE.		

Total Project Management LLC
DESCRIPTION:
**MOBILE INDUSTRIAL
CDA STATION**
SIZE **B** DWG. NO. **TPM160626-20** REV **A**
SCALE: 1:16 WEIGHT: SHEET 1 OF 3

REVISIONS				
ZONE	REV.	DESCRIPTION	DATE	APPROVED
	A	INITIAL RELEASE	7/18/2016	MLJ



ITEM #	PartNo	DESCRIPTION	SUPPLIER	QTY.
1	TPM160626-40	SHEET METAL FRAME ASSY	EXCELFAB	1
2	KPR1FJA411A60000	1/4" FNPT 100 OUT REG	SWAGELOK	2
3	SS-QC4-B1-400	1/4" QC BODY	SWAGELOK	2
4	PGI-63C-PG160-CAQX-G	1/4" CBM 160PSI GAUGE	SWAGELOK	2
5	PGI-63C-PG300-CAQX-G	1/4" CBM 300PSI GAUGE	SWAGELOK	2
6	SS-42GS4	1/4" BALL VALVE	SWAGELOK	4
7	SS-400-3	1/4" SWAGE TEE	SWAGELOK	6
8	SS-400-2-4	1/4" SWAGE X 1/4"MNPT ELBOW	SWAGELOK	4
9	SS-401-PC	1/4" PORT CONN	SWAGELOK	2
10	SS-810-3	1/2" SWAGE TEE	SWAGELOK	1
11	SS-400-R-8	1/2" TA X 1/4" SWAGE RDCR	SWAGELOK	2
12	SS-810-6	1/2" SWAGE UNION	SWAGELOK	1
13	304-S1-PP-4T	1/4" ELONGATED MOUNT	SWAGELOK	3
14	304-S3-PP-8T	1/2" TUBE CLAMP	SWAGELOK	1
15	SS-T4-S-035-20	1/4" 316L SS TUBE .035W	SWAGELOK	A/R
16	SS-T8-S-049-20	1/2" 316L SS TUBE .049W	SWAGELOK	A/R
17	92198A548	1/4-20 SHCS 1.75"L SS	MCMMASTER CARR	8
18	92146A029	1/4" SPLIT LOCK WSHR	MCMMASTER CARR	8
19	92196A144	6-32 SHCS 1/4"L SS	MCMMASTER CARR	12
20	92141A008	#6 FLAT WASHER	MCMMASTER CARR	12
21	92146A540	#6 SPLIT LOCK WSHR	MCMMASTER CARR	12
22	TPM160716-50	TPMLLC COMPANY DECAL	SUPER SIGNS	2
23	TPM160720-50	TPMLLC COMPANY DECAL	SUPER SIGNS	2
24	TPM160719-50-01	TPMLLC COMPANY DECAL	SUPER SIGNS	2
25	TPM160719-50-02	TPMLLC COMPANY DECAL	SUPER SIGNS	2
26	XXXXX	AIR COMPRESSOR	GRABCAD	1
27	SS-3200-2-32	2"SWAGE X 2"MNPT ELBOW	SWAGELOK	1
28	SS-1610-R-32	2" X 1" REDUCER	SWAGELOK	1
29	SS-810-R-16	1"X1/2" REDUCER	SWAGELOK	1
30	92141A033	1/2" FLAT WASHER	MCMMASTER (ANY)	8
31	92146A033	1/2 SPLIT LOCK WASHER	MCMMASTER CARR	4
32	91845A145	1/2-20 HEX NUT SS	MCMMASTER (ANY)	4
33	92198A441	1/2-20 HEX BOLT 3"L SS	MCMMASTER (ANY)	4
34	SS-FJ8TA8TA8-24	1/2" FJ HOSE 24"L	SWAGELOK	1

6

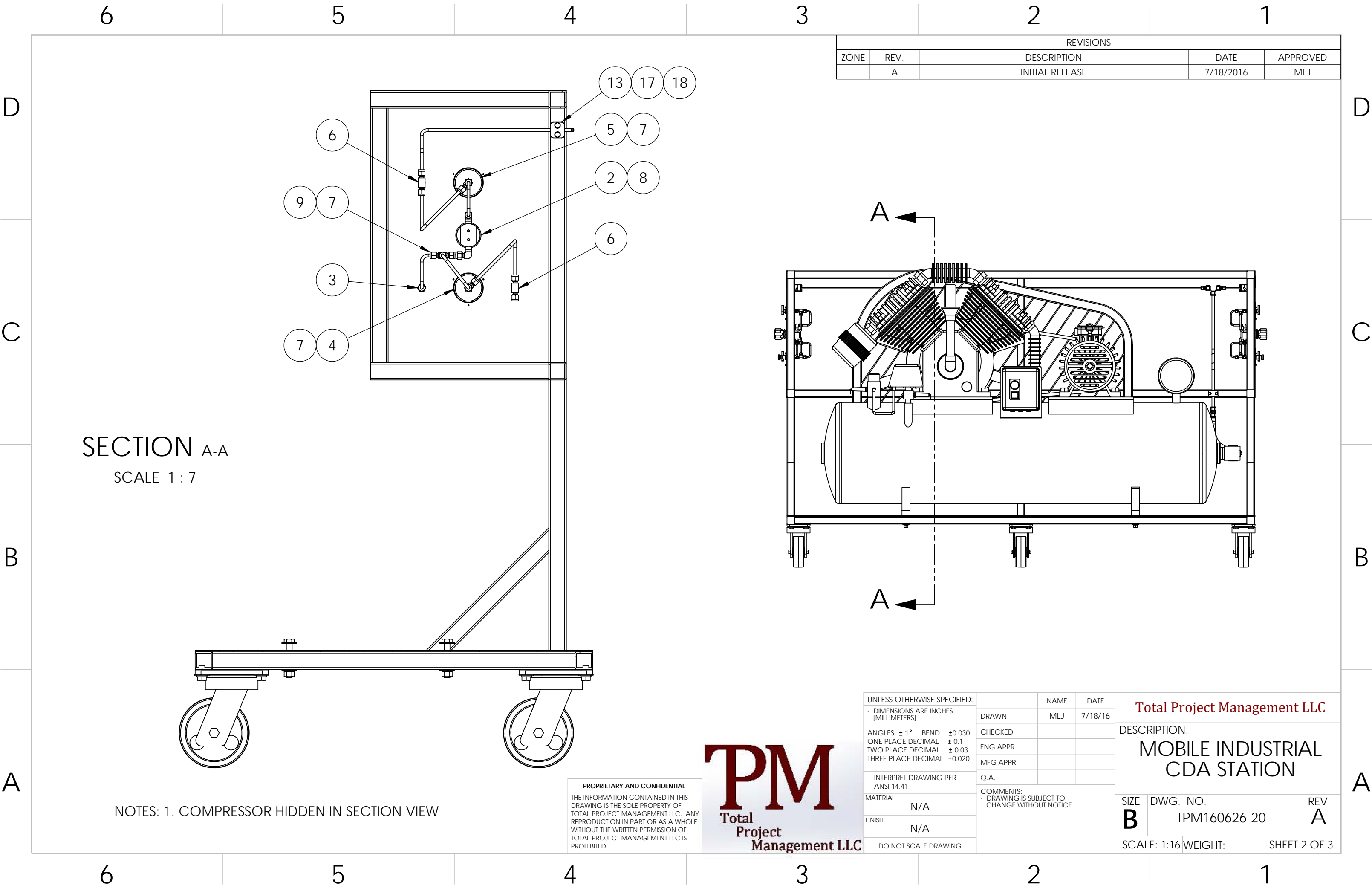
5

4

3

2

1



REVISIONS				
ZONE	REV.	DESCRIPTION	DATE	APPROVED
	A	INITIAL RELEASE	7/18/2016	MLJ

SECTION A-A
SCALE 1 : 7

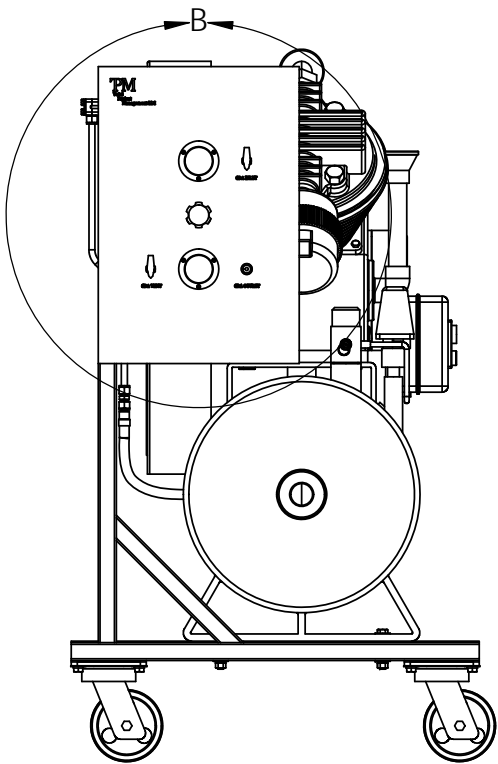
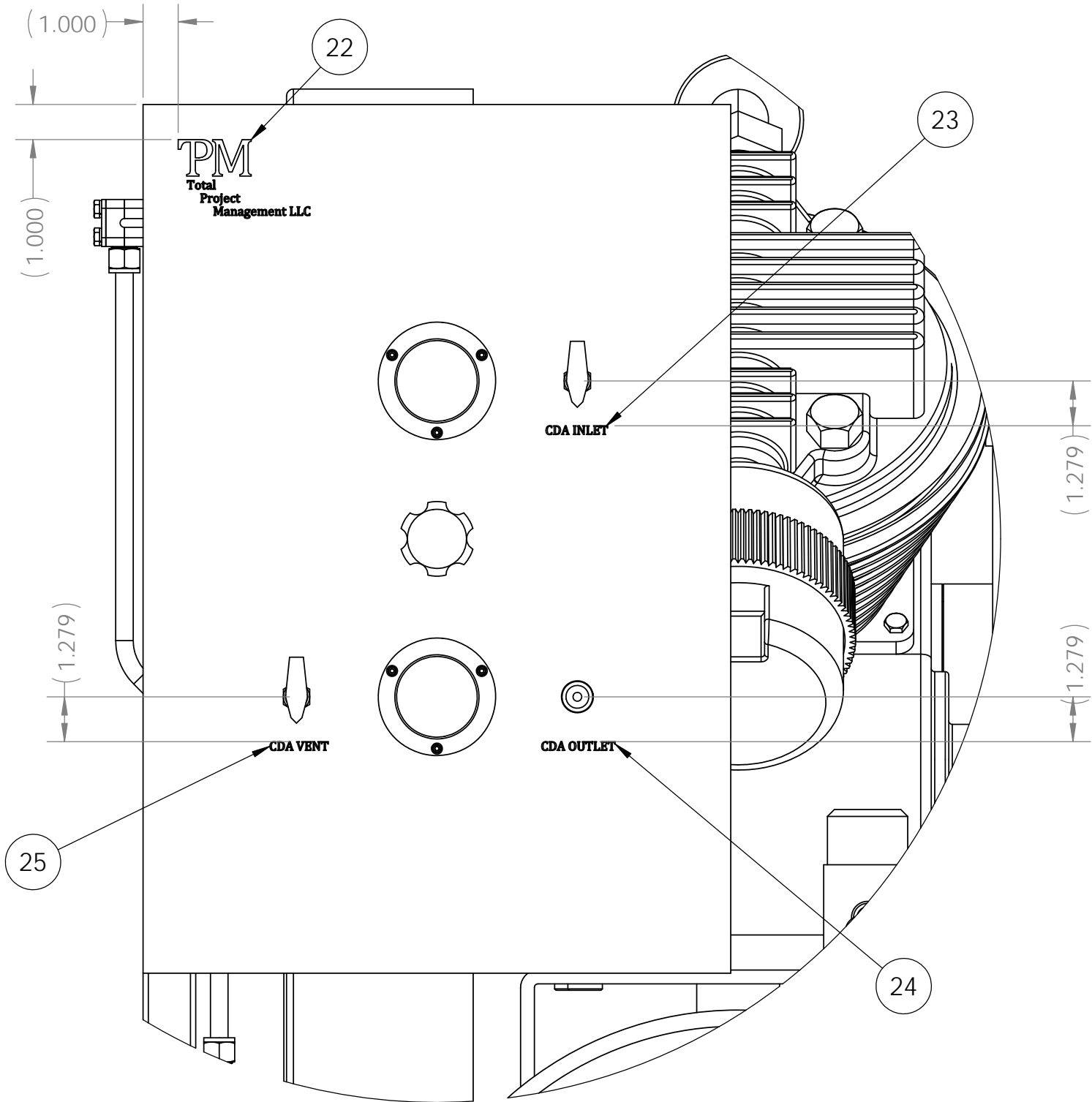
NOTES: 1. COMPRESSOR HIDDEN IN SECTION VIEW

PROPRIETARY AND CONFIDENTIAL
THE INFORMATION CONTAINED IN THIS
DRAWING IS THE SOLE PROPERTY OF
TOTAL PROJECT MANAGEMENT LLC. ANY
REPRODUCTION IN PART OR AS A WHOLE
WITHOUT THE WRITTEN PERMISSION OF
TOTAL PROJECT MANAGEMENT LLC IS
PROHIBITED.

TPM
Total
Project
Management LLC

UNLESS OTHERWISE SPECIFIED: - DIMENSIONS ARE INCHES [MILLIMETERS]		NAME	DATE	Total Project Management LLC		
DRAWN		MLJ	7/18/16			
CHECKED						
ENG APPR.						
ANGLES: ± 1° BEND ±0.030 ONE PLACE DECIMAL ± 0.1 TWO PLACE DECIMAL ± 0.03 THREE PLACE DECIMAL ±0.020		MFG APPR.		DESCRIPTION: MOBILE INDUSTRIAL CDA STATION		
INTERPRET DRAWING PER ANSI 14.41		Q.A.				
MATERIAL N/A		COMMENTS: - DRAWING IS SUBJECT TO CHANGE WITHOUT NOTICE.				
FINISH N/A						
DO NOT SCALE DRAWING				SIZE B	DWG. NO. TPM160626-20	REV A
				SCALE: 1:16	WEIGHT:	SHEET 2 OF 3

REVISIONS				
ZONE	REV.	DESCRIPTION	DATE	APPROVED
	A	INITIAL RELEASE	7/18/2016	MLJ



NOTES: 1 CENTER DECALS AS SHOWN UNDER THE COMPONENT
IN THE APPROXIMATE LOCATION AS SHOWN BOTH SIDES

PROPRIETARY AND CONFIDENTIAL
THE INFORMATION CONTAINED IN THIS
DRAWING IS THE SOLE PROPERTY OF
TOTAL PROJECT MANAGEMENT LLC. ANY
REPRODUCTION IN PART OR AS A WHOLE
WITHOUT THE WRITTEN PERMISSION OF
TOTAL PROJECT MANAGEMENT LLC IS
PROHIBITED.

TPM
Total
Project
Management LLC

UNLESS OTHERWISE SPECIFIED:		NAME	DATE	Total Project Management LLC			
- DIMENSIONS ARE INCHES [MILLIMETERS]		DRAWN	MLJ				7/18/16
ANGLES: ± 1° BEND ±0.030		CHECKED		DESCRIPTION: MOBILE INDUSTRIAL CDA STATION			
ONE PLACE DECIMAL ± 0.1		ENG APPR.					
TWO PLACE DECIMAL ± 0.03		MFG APPR.					
THREE PLACE DECIMAL ±0.020							
INTERPRET DRAWING PER ANSI 14.41		Q.A.					
MATERIAL N/A		COMMENTS: - DRAWING IS SUBJECT TO CHANGE WITHOUT NOTICE.		SIZE B	DWG. NO. TPM160626-20	REV A	
FINISH N/A							
DO NOT SCALE DRAWING							
				SCALE: 1:16		WEIGHT:	SHEET 3 OF 3