



**Anaglyph Drawing Pad**



Click  
left mouse button  
to draw



<http://tinyurl.com/minicon2017>

**Clear drawing**  
**Use Eraser**

**Select position** from near -> far  
**Select size** of line / text or stamp

**Enter text**  
**Draw text**

**Select stamp**  
**Draw stamp**

**Save drawing** to image gallery

Clear

Eraser

Depth: 5

Size: 5

Text:

Place text


Stamp:  
Storm Trooper

Place stamp

Send to gallery


View gallery

(c) [Thomas Proffen](#), 2017.




Use red-cyan glasses to see your drawing in 3D.

**Anaglyph Drawing Pad**



Click  
left mouse button  
to draw



<http://tinyurl.com/minicon2017>

**Clear drawing**  
**Use Eraser**

**Select position** from near -> far  
**Select size** of line / text or stamp

**Enter text**  
**Draw text**

**Select stamp**  
**Draw stamp**

**Save drawing** to image gallery

Clear

Eraser

Depth: 5

Size: 5

Text:

Place text


Stamp:  
Storm Trooper

Place stamp

Send to gallery

View gallery

(c) [Thomas Proffen](#), 2017.



Use red-cyan glasses to see your drawing in 3D.