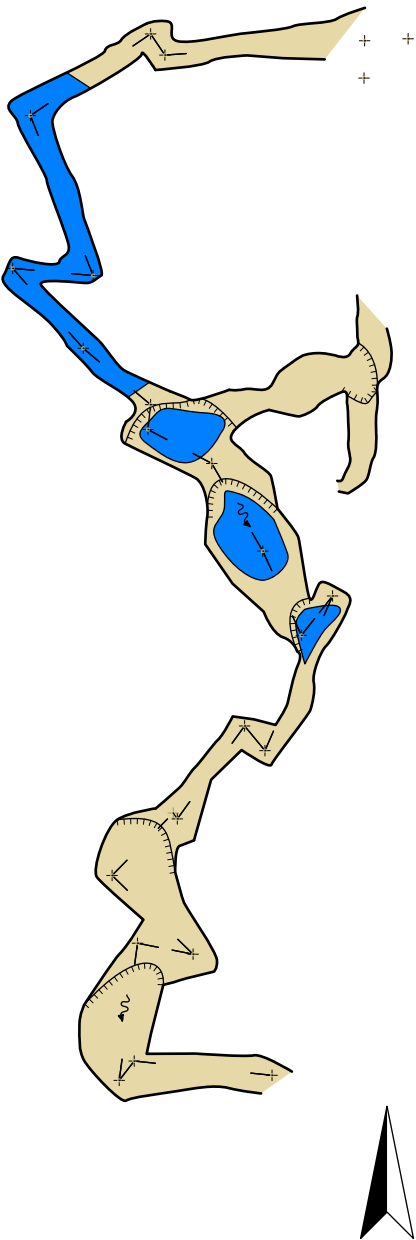


Lost in a Dream










Lost in a Dream

25 m

Length: 78 m
Depth: 22 m
Surveyed by: Jack Halliday, Rhys Tyers 2018

Legend

	temporary survey station		border
	survey lines		water
	wall		water flow
	pitch		