



€ 178.04K

Total Revenues

€ 86.23K

Revenues to Date (Previous Year)

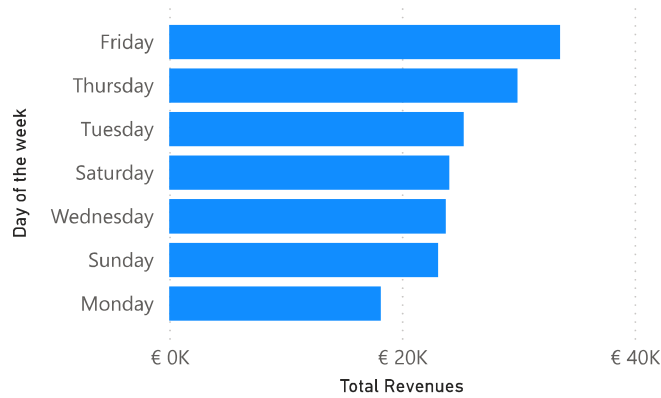
€ 91.80K

Revenues to Date (Current)

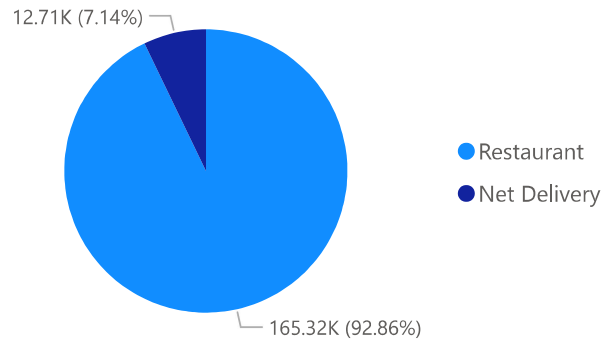
€ 16.85

Average Uber Order Value

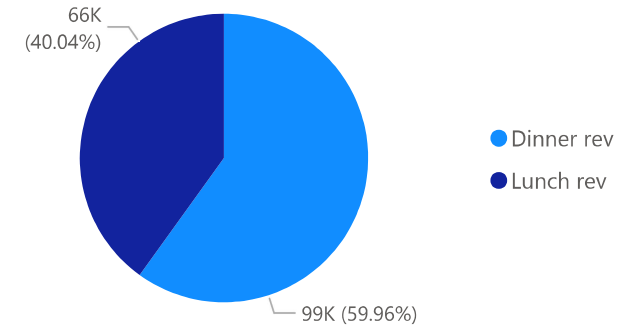
Revenues by Day of the Week



Revenue Breakdown by Source



Revenue Breakdown by Time Period



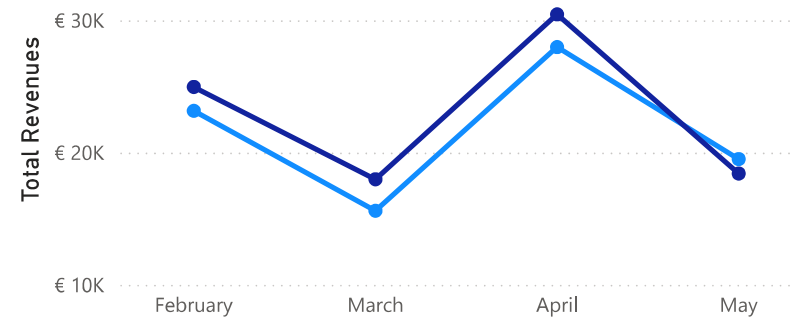
Current Store Revenues and Labor Utilization Analysis

Netherlands



Total Revenues by Month & Year

Year ● 2023 ● 2024



Year, Month, Date

✓ ☐ 2023

✓ ☐ 2024

Country, City, Store

✓ ☐ Netherlands



Haruko

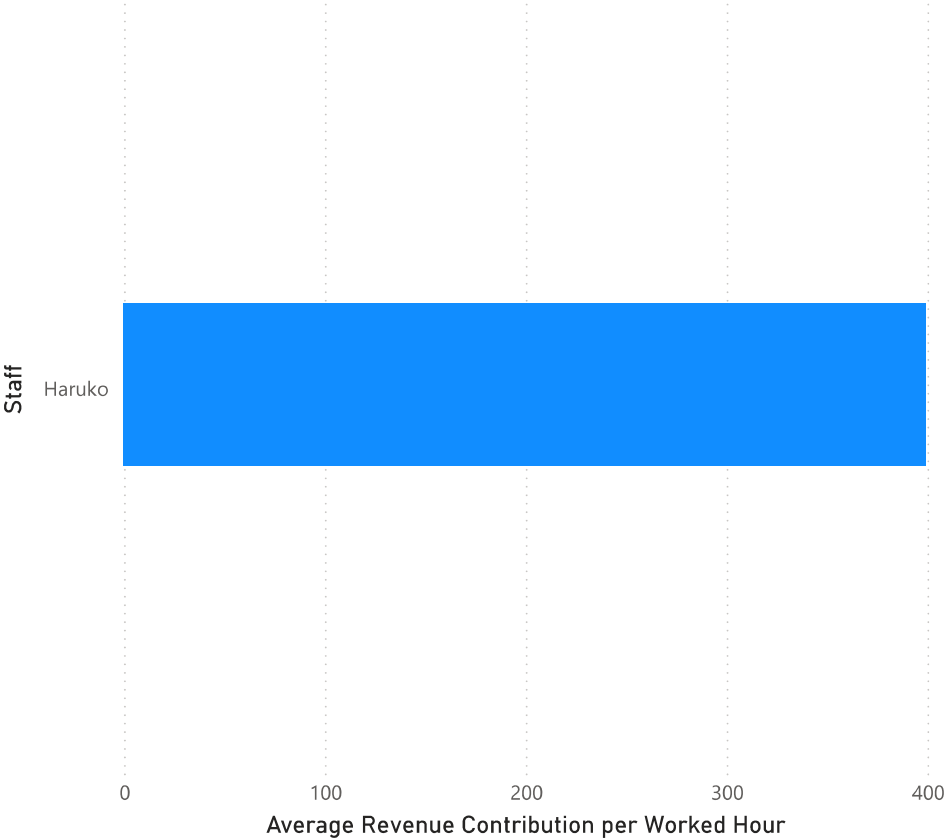
Staff Name

Kitchen

Position

2.50

Years of Experience



Staff	Employee Revenue Contribution	TotalHoursWorked
Haruko	18,760.23	47.00
Total	18,760.23	47.00

- Staff Name

☐ Aiko

☐ Anika

☐ Arjun

☐ Chloe

☒ Haruko

☐ Ryan

☐ Sakura

☐ Sarah

☐ Siti

☐ Yatoshi

☐ Yui

☐ Yuki

Position

☐ Kitchen