

TRANSPORTATION PERFORMANCE

4K

Total Bookings

709

Item Available

7,94

Avg Delivery Time..

820,21

Avg Distance..

35

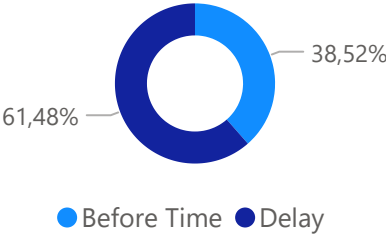
Customer

193

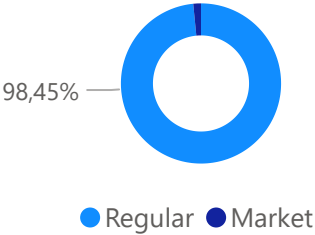
Supplier

Material Shipped	Count of Bookings	Avg Delivery Time (days)	Delayed %	Supplier	Customer
Auto Parts	1198	8,75	67,4%	138	28
Empty Trays	230	8,90	66,1%	73	19
Grs Starter	93	8,24	63,4%	34	14
Solenoid Assembly	41	12,51	63,4%	29	11
Wiper Motor Link	41	10,76	70,7%	27	9
Empty Bin	40	1,13	10,0%	20	9
Solenoid Switch	40	7,33	67,5%	27	11
Empty Foam	39	12,67	59,0%	22	11
Ball Bearing	36	8,39	75,0%	17	9
Total	3559	7,94	61,5%	193	35

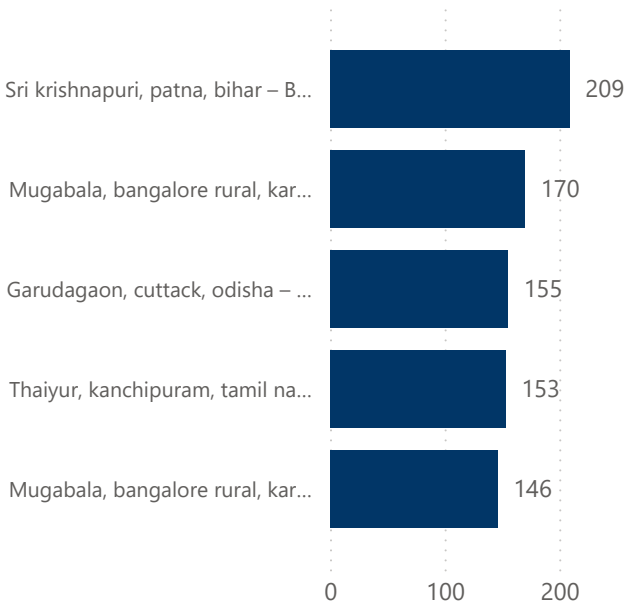
Bookings by Delivery Status



Bookings by Shipment Type



Top 5 Routes by Highest Avg Delivery Time (days)



Top 5 Most Common Shipment Routes, Total Bookings & Avg Distance Travelled (KM)

Route	Count of Bookings	Average of Transportation Distance (KM)
Daimler India Commercial Vehicles,Kanchipuram,Tamil Nadu – Daimler India Commercial Vehicles,Kanchipuram,Tamil Nadu	308	128,53
Jamalpur, Gurgaon, Haryana – Singaperumalkoil, Kanchipuram, Tamil Nadu	125	2425,00
Shive, Pune, Maharashtra – Pondur, Kanchipuram, Tamil Nadu	123	1292,50
Khorainanoda, Ahmedabad, Gujarat – Singaperumalkoil, Kanchipuram,	102	1900,00
Total	3556	820,21

TRANSPORTATION PERFORMANCE

4K

Total Bookings

709

Item Available

7,94

Avg Delivery Time..

820,21

Avg Distance..

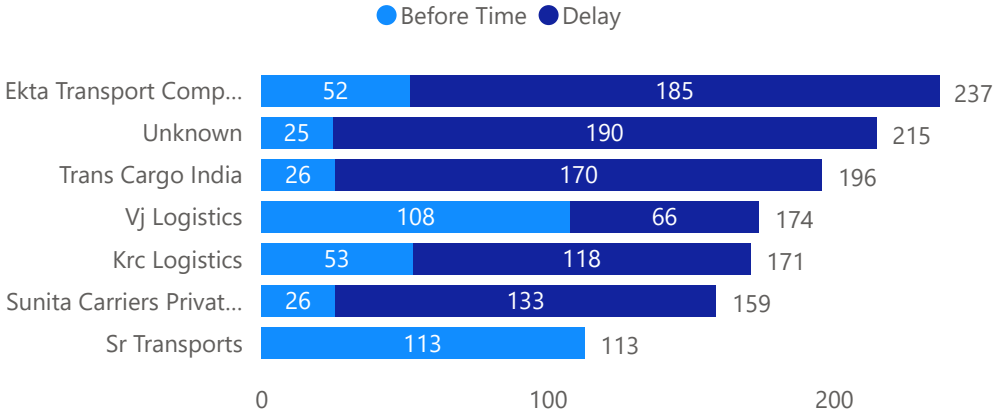
35

Customer

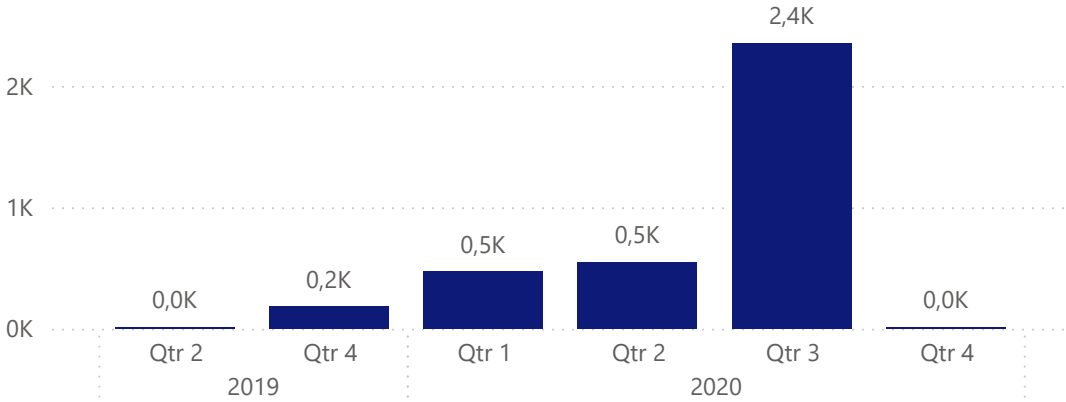
193

Supplier

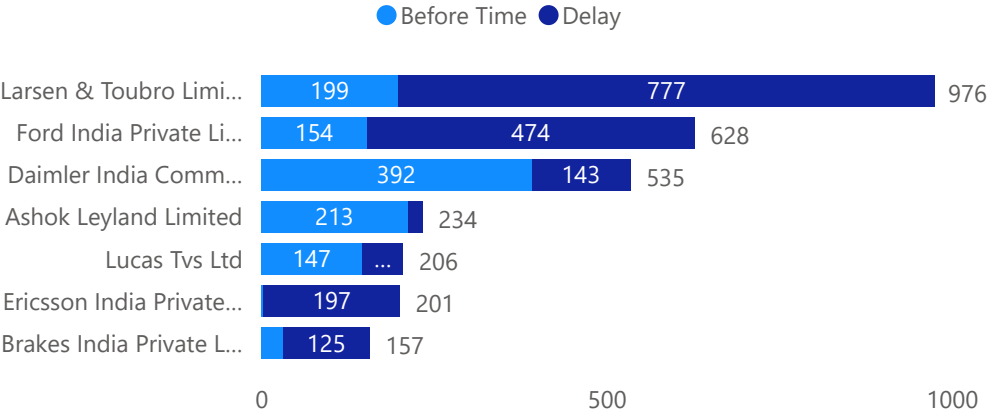
Shipment Handled by Suppliers



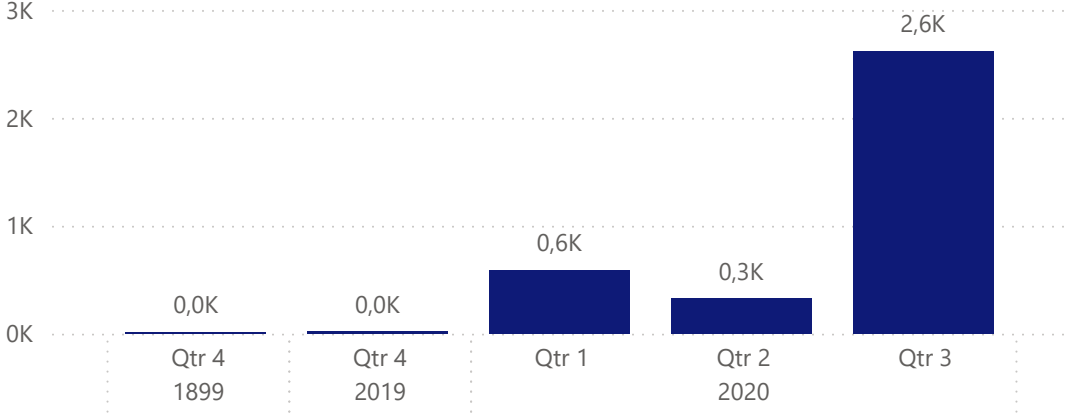
Booking Trend



Shipment Handled by Consumers



Delivery Trend



TRANSPORTATION PERFORMANCE

Delay Analysis

4K

Total Bookings

61,5%

Delayed %

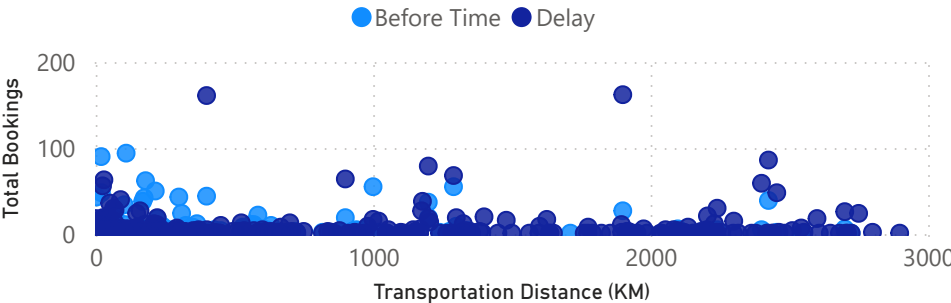
709

Item Available

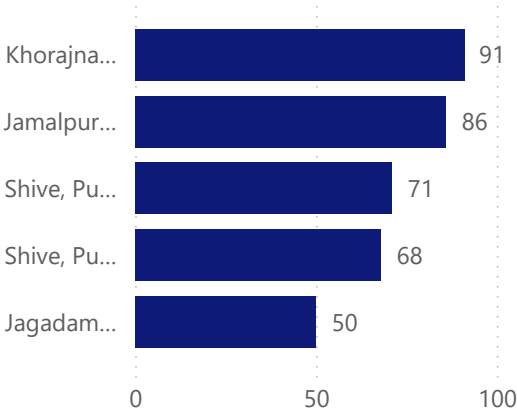
7,94

Avg Delivery Time (days)

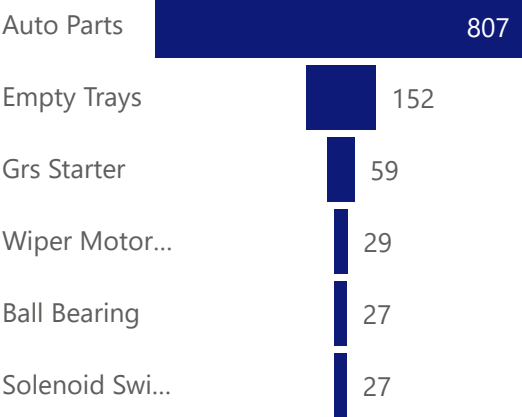
Impact of Transportation distance on delivery



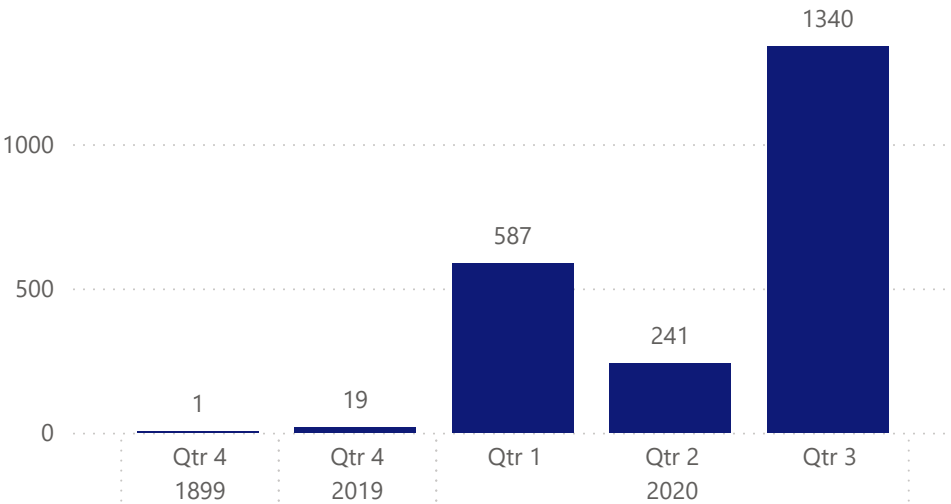
Top 5 Routes by Delayed Deliveries



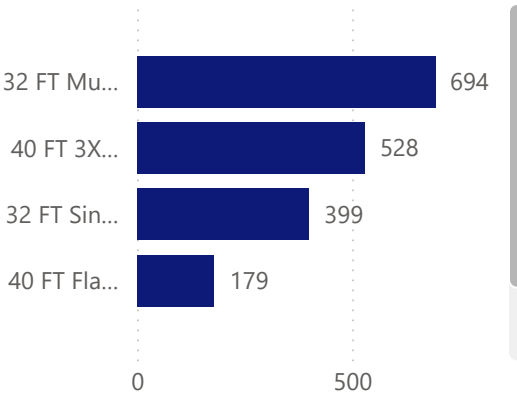
Top 5 Items by Delayed Deliveries



Delayed Deliveries Trend



Top 5 Vehicles by Delayed Deliveries



Top 5 Suppliers by Delayed Deliveries

