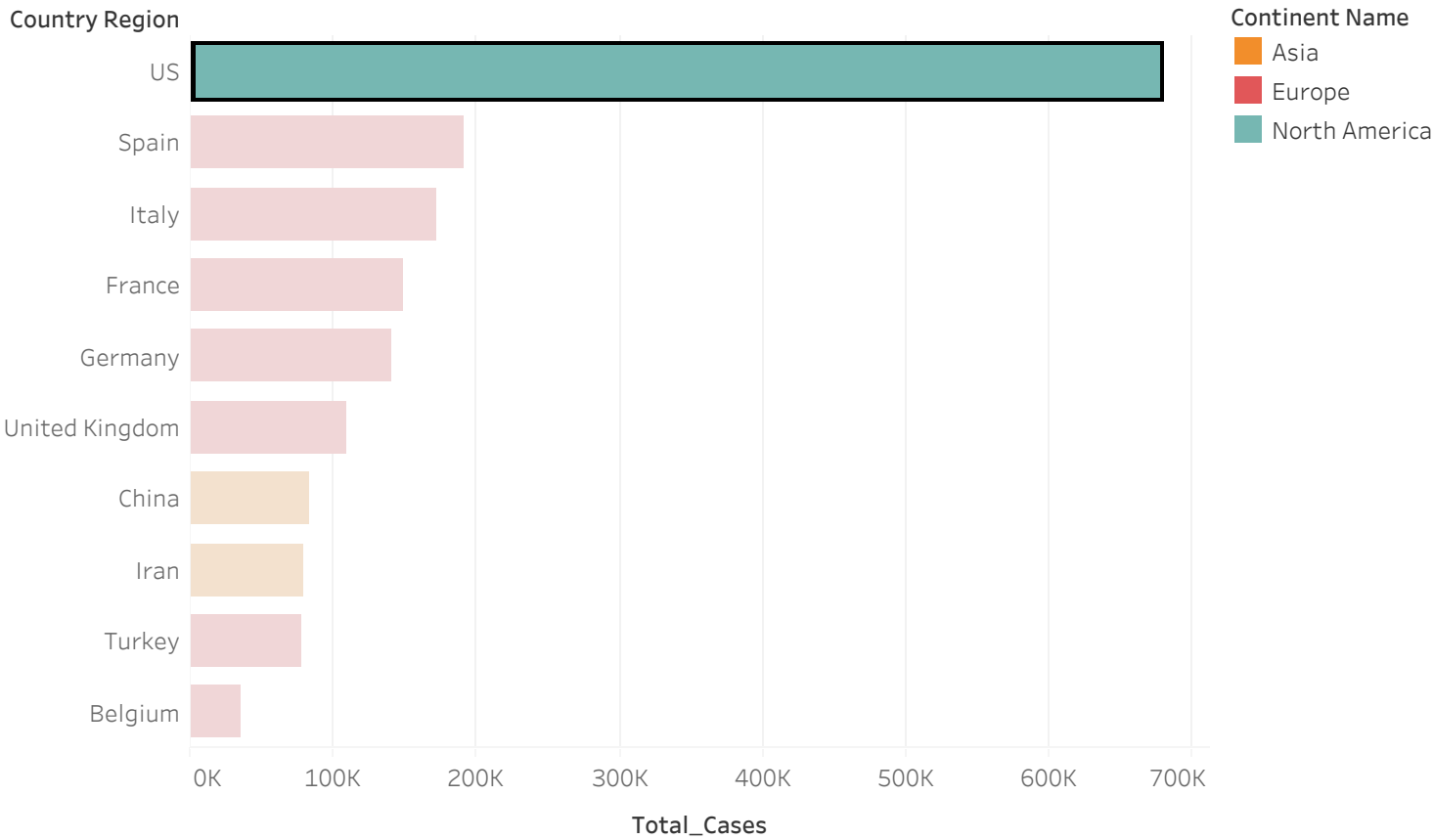
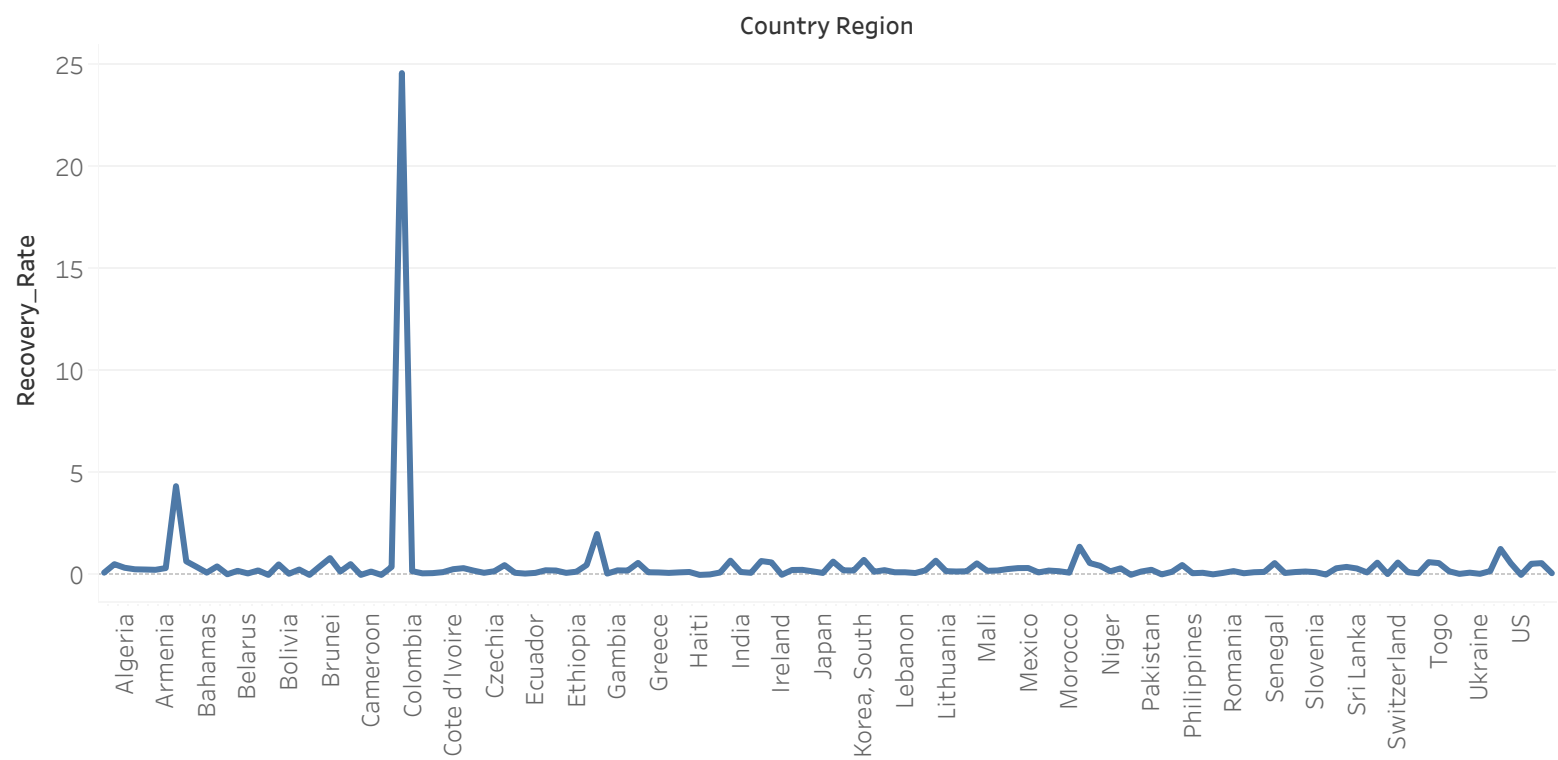


Top Ten Countries by COVID-19 Cases Reported



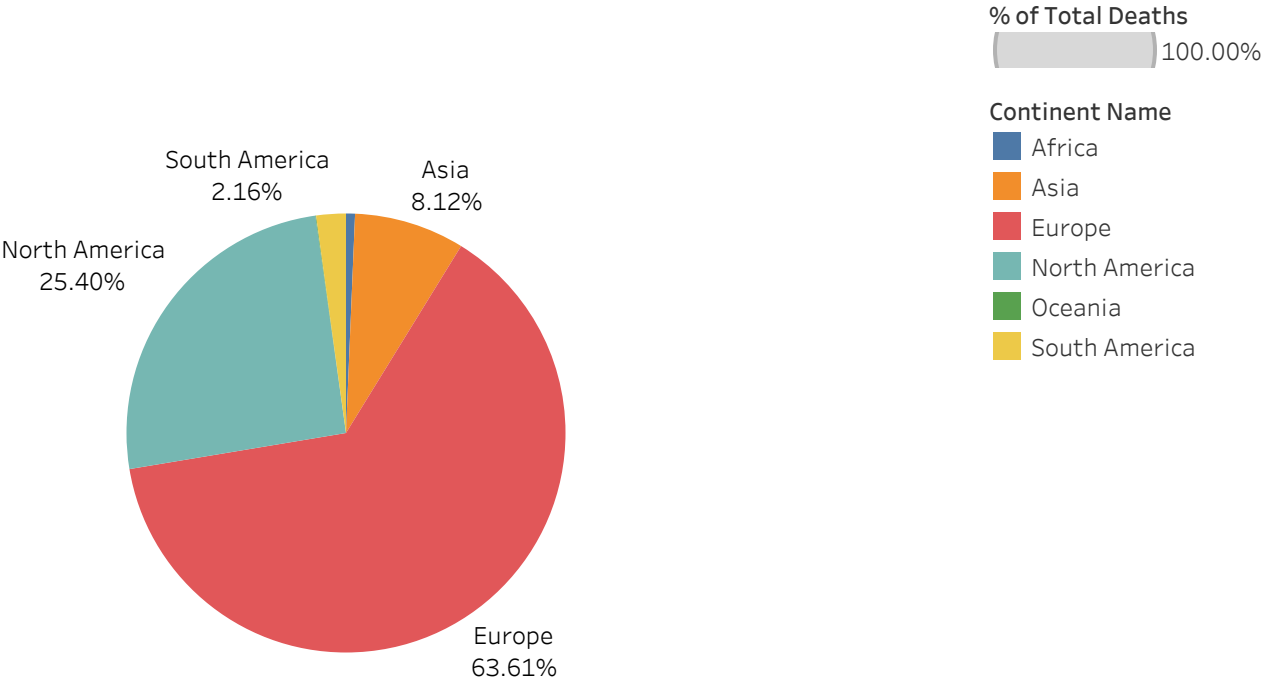
Sum of Total_Cases for each Country Region. Color shows details about Continent Name. The view is filtered on Country Region, which has multiple members selected.

Recovery Rate



The trend of sum of Recovery_Rate for Country Region.

Pie Chart



Continent Name and % of Total Deaths. Color shows details about Continent Name. Size shows % of Total Deaths. The marks are labeled by Continent Name and % of Total Deaths. Percents are based on the whole table.

Tabular COVID-19 Data

Continent N..	Country Re..	Active	Deaths	Recovered	Total_Cases
Africa	Algeria	1,208	364	846	2,418
	Angola	12	2	5	19
	Benin	16	1	18	35
	Botswana	14	1	0	15
	Burkina Faso	228	35	294	557
	Burundi	4	1	0	5
	Cameroon	810	22	164	996
	Congo (Bra..	126	6	11	143
	Congo (Kins..	239	23	25	287
	Cote d'Ivoire	489	6	193	688
	Djibouti	654	2	76	732
	Egypt	1,993	205	646	2,844
	Ethiopia	78	3	15	96
	Gabon	100	1	7	108
	Gambia	6	1	2	9
	Ghana	550	8	83	641
	Guinea	415	3	59	477
	Kenya	182	11	53	246
	Liberia	62	7	7	76
	Libya	37	1	11	49
	Malawi	12	2	3	17
	Mali	124	13	34	171
	Mauritania	4	1	2	7
	Mauritius	207	9	108	324
	Morocco	2,148	135	281	2,564
	Niger	499	18	110	627
	Nigeria	317	17	159	493
	Senegal	142	2	198	342
	Somalia	108	6	2	116
	South Africa	1,830	50	903	2,783
	Sudan	23	6	4	33

Active, Deaths, Recovered and Total_Cases broken down by Continent Name and Country Region.

Tabular COVID-19 Data

Continent N..	Country Re..	Active	Deaths	Recovered	Total_Cases
Africa	Tanzania	131	5	11	147
	Togo	30	5	48	83
	Tunisia	784	37	43	864
	Zambia	20	2	30	52
	Zimbabwe	19	3	2	24
Asia	Afghanistan	777	30	99	906
	Bahrain	1,008	7	725	1,740
	Bangladesh	1,705	75	58	1,838
	Brunei	23	1	112	136
	China	1,471	4,636	76,664	82,771
	India	11,825	486	2,041	14,352
	Indonesia	4,796	520	607	5,923
	Iran	20,472	4,958	54,064	79,494
	Iraq	495	81	906	1,482
	Israel	9,705	151	3,126	12,982
	Japan	8,662	190	935	9,787
	Jordan	135	7	265	407
	Korea, South	2,576	230	7,829	10,635
	Kuwait	1,395	5	258	1,658
	Kyrgyzstan	370	5	114	489
	Lebanon	561	21	86	668
	Malaysia	2,198	86	2,967	5,251
	Oman	887	6	176	1,069
	Pakistan	5,125	135	1,765	7,025
	Philippines	5,004	387	487	5,878
	Qatar	4,192	7	464	4,663
	Russia	29,145	273	2,590	32,008
	Saudi Arabia	6,006	87	1,049	7,142
	Singapore	4,331	11	708	5,050
	Sri Lanka	160	7	77	244
	Syria	31	2	5	38

Active, Deaths, Recovered and Total_Cases broken down by Continent Name and Country Region.

Tabular COVID-19 Data

Continent N..	Country Re..	Active	Deaths	Recovered	Total_Cases
Asia	Thailand	964	47	1,689	2,700
	United Arab..	5,077	37	1,188	6,302
Europe	Albania	230	26	283	539
	Andorra	470	35	191	696
	Armenia	780	19	402	1,201
	Austria	4,460	431	9,704	14,595
	Azerbaijan	797	15	528	1,340
	Belarus	4,395	42	342	4,779
	Belgium	23,014	5,163	7,961	36,138
	Bosnia and ..	848	46	320	1,214
	Bulgaria	664	41	141	846
	Croatia	1,178	36	600	1,814
	Cyprus	661	12	77	750
	Czechia	5,202	173	1,174	6,549
	Denmark	3,348	336	3,389	7,073
	Estonia	1,276	38	145	1,459
	Finland	1,707	82	1,700	3,489
	France	95,159	18,703	34,690	148,552
	Georgia	288	3	79	370
	Germany	53,931	4,352	83,114	141,397
	Greece	1,847	108	269	2,224
	Hungary	1,400	156	207	1,763
	Iceland	521	9	1,224	1,754
	Ireland	13,373	530	77	13,980
	Italy	106,962	22,745	42,727	172,434
	Kazakhstan	1,182	17	347	1,546
	Latvia	589	5	88	682
	Liechtenste..	23	1	55	79
	Lithuania	906	33	210	1,149
	Luxembourg	2,829	72	579	3,480
	Malta	328	3	91	422

Active, Deaths, Recovered and Total_Cases broken down by Continent Name and Country Region.

Tabular COVID-19 Data

Continent N..	Country Re..	Active	Deaths	Recovered	Total_Cases
Europe	Moldova	1,932	56	276	2,264
	Monaco	71	3	20	94
	Montenegro	243	5	55	303
	Netherlands	26,830	3,471	315	30,616
	Norway	6,744	161	32	6,937
	Poland	7,181	332	866	8,379
	Portugal	17,846	657	519	19,022
	Romania	6,148	411	1,508	8,067
	San Marino	339	39	57	435
	Serbia	5,046	110	534	5,690
	Slovakia	865	9	175	1,049
	Slovenia	1,064	66	174	1,304
	Spain	96,040	20,002	74,797	190,839
	Sweden	11,266	1,400	550	13,216
	Switzerland	9,351	1,327	16,400	27,078
	Turkey	68,146	1,769	8,631	78,546
	Ukraine	4,291	125	246	4,662
	United King..	94,717	14,607	284	109,608
North America	Bahamas	39	9	6	54
	Barbados	55	5	15	75
	Belize	16	2	0	18
	Canada	31,290	1,355	0	32,645
	Costa Rica	557	4	88	649
	Cuba	700	31	192	923
	Dominican ..	3,658	200	268	4,126
	El Salvador	132	7	38	177
	Guatemala	186	7	21	214
	Haiti	40	3	0	43
	Honduras	391	41	10	442
	Jamaica	113	5	25	143
	Mexico	3,686	486	2,125	6,297

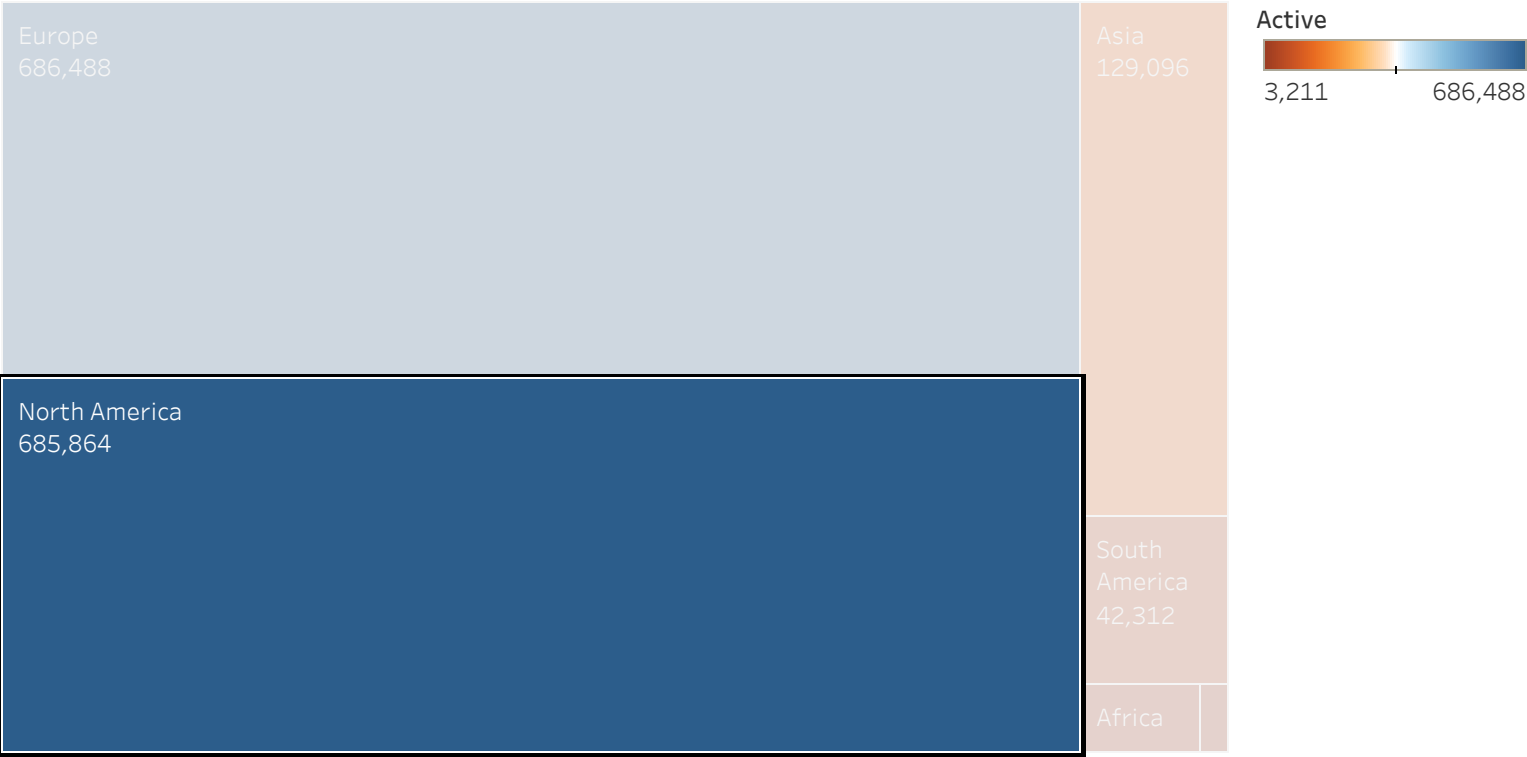
Active, Deaths, Recovered and Total_Cases broken down by Continent Name and Country Region.

Tabular COVID-19 Data

Continent N..	Country Re..	Active	Deaths	Recovered	Total_Cases
North America	Nicaragua	4	1	4	9
	Panama	3,809	109	98	4,016
	Trinidad an..	86	8	20	114
	US	641,102	36,773	0	677,875
Oceania	Australia	2,629	66	3,799	6,494
	New Zealand	582	11	816	1,409
South America	Argentina	1,880	123	666	2,669
	Bolivia	408	31	26	465
	Brazil	17,515	2,141	14,026	33,682
	Chile	5,515	116	3,621	9,252
	Colombia	2,652	153	634	3,439
	Ecuador	7,191	421	838	8,450
	Guyana	48	6	9	63
	Paraguay	161	8	30	199
	Peru	6,648	300	6,541	13,489
	Suriname	3	1	6	10
	Uruguay	207	9	286	502
	Venezuela	84	9	111	204

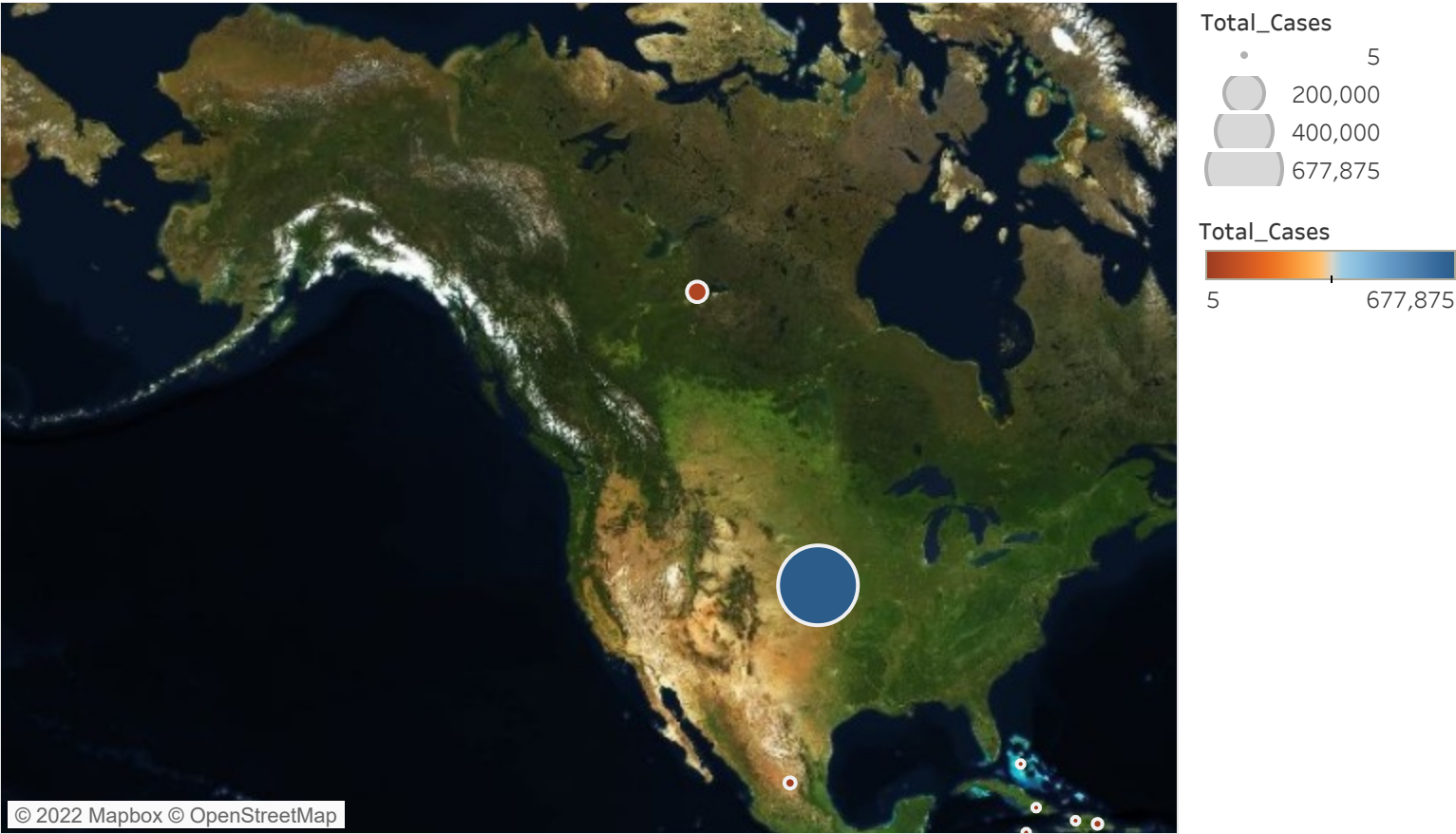
Active, Deaths, Recovered and Total_Cases broken down by Continent Name and Country Region.

COVID-19 Heat Map



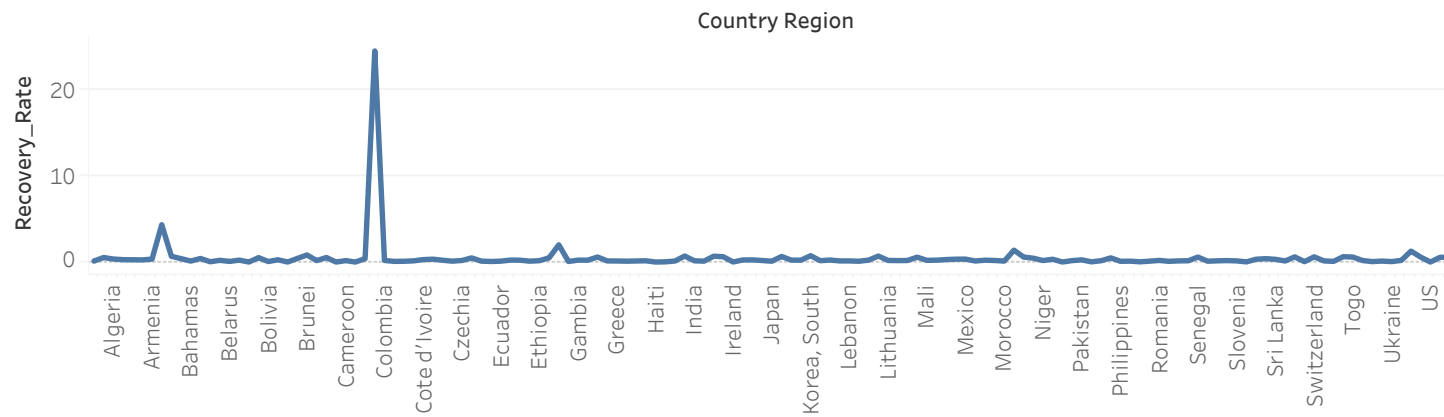
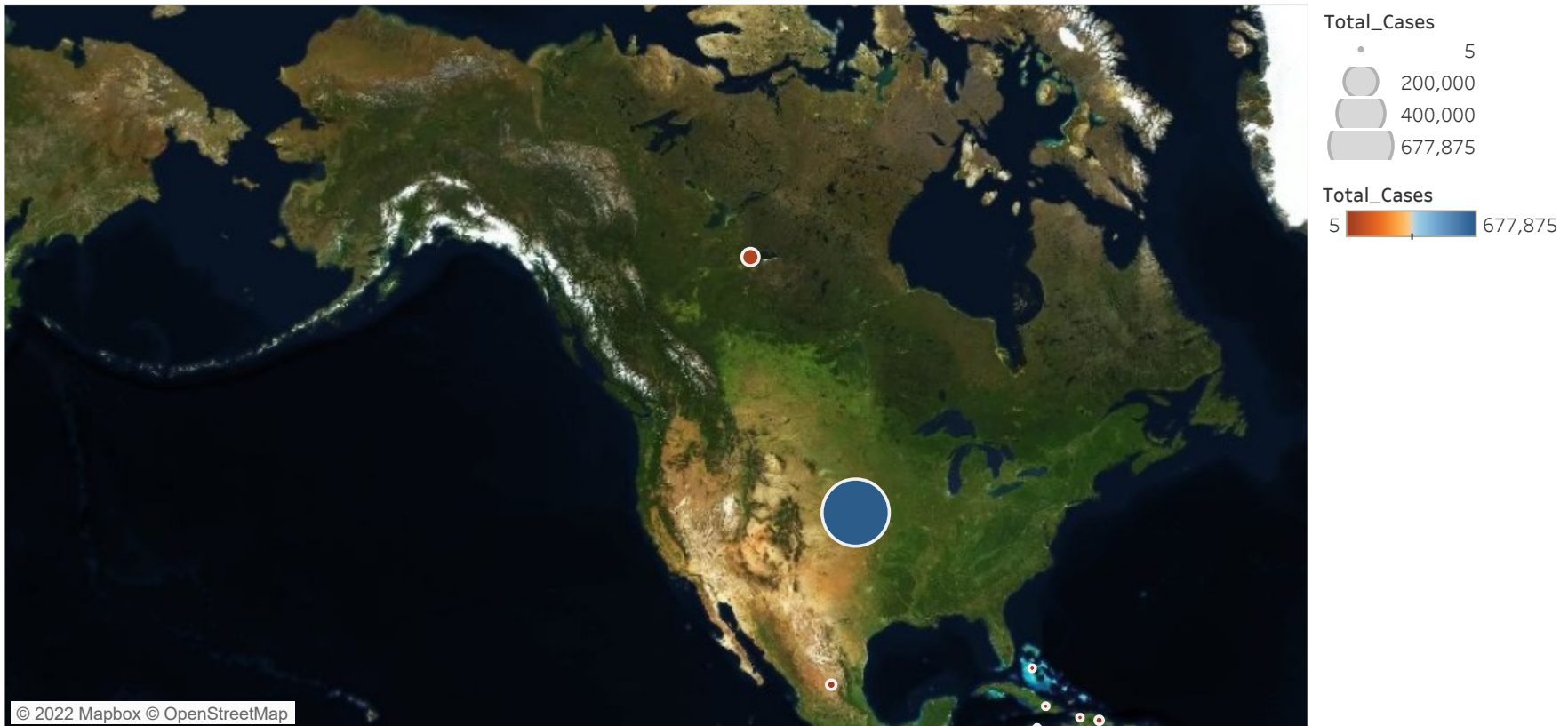
Continent Name and sum of Active. Color shows sum of Active. Size shows sum of Active. The marks are labeled by Continent Name and sum of Active.

COVID-19 World Map



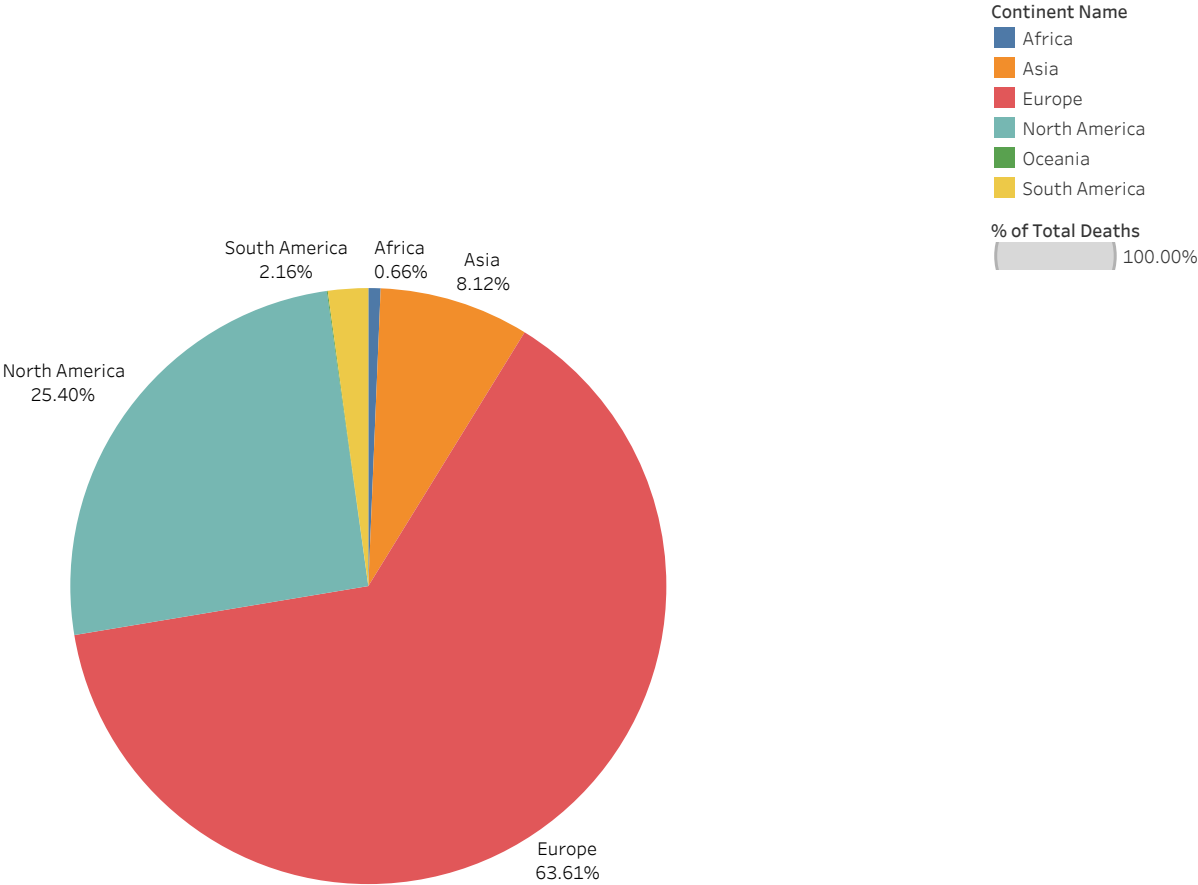
Map based on Longitude (generated) and Latitude (generated). Color shows sum of Total_Cases. Size shows sum of Total_Cases. Details are shown for Country Region.

COVID-19 Dashboard



Africa COVID-19 record

1% of COVID-19 cases reported in the world are in Africa	COVID-119 country wise data for Africa	COVID-19 Map for Africa
--	--	-------------------------



Africa COVID-19 record

1% of COVID-19 cases reported in the world are in Africa

COVID-119 country wise data for Africa

COVID-19 Map for Africa

Continent N..	Country Region	Active	Deaths	Recovered	Total_Cases
Africa	Algeria	1,208	364	846	2,418
	Angola	12	2	5	19
	Benin	16	1	18	35
	Botswana	14	1	0	15
	Burkina Faso	228	35	294	557
	Burundi	4	1	0	5
	Cameroon	810	22	164	996
	Congo (Brazzaville)	126	6	11	143
	Congo (Kinshasa)	239	23	25	287
	Cote d'Ivoire	489	6	193	688
	Djibouti	654	2	76	732
	Egypt	1,993	205	646	2,844
	Ethiopia	78	3	15	96
	Gabon	100	1	7	108
	Gambia	6	1	2	9
	Ghana	550	8	83	641
	Guinea	415	3	59	477
	Kenya	182	11	53	246
	Liberia	62	7	7	76
	Libya	37	1	11	49
	Malawi	12	2	3	17
	Mali	124	13	34	171
	Mauritania	4	1	2	7
	Mauritius	207	9	108	324
	Morocco	2,148	135	281	2,564
	Niger	499	18	110	627
	Nigeria	317	17	159	493
	Senegal	142	2	198	342
	Somalia	108	6	2	116
	South Africa	1,830	50	903	2,783
	Sudan	23	6	4	33
	Tanzania	131	5	11	147
	Togo	30	5	48	83
	Tunisia	784	37	43	864
	Zambia	20	2	30	52
	Zimbabwe	19	3	2	24

Africa COVID-19 record

1% of COVID-19 cases reported in the world are in Africa

COVID-119 country wise data for Africa

COVID-19 Map for Africa

COVID-19 Dashboard

